

TATA oopening price

3.28M

TATA closing price

3.28M

TATA High price

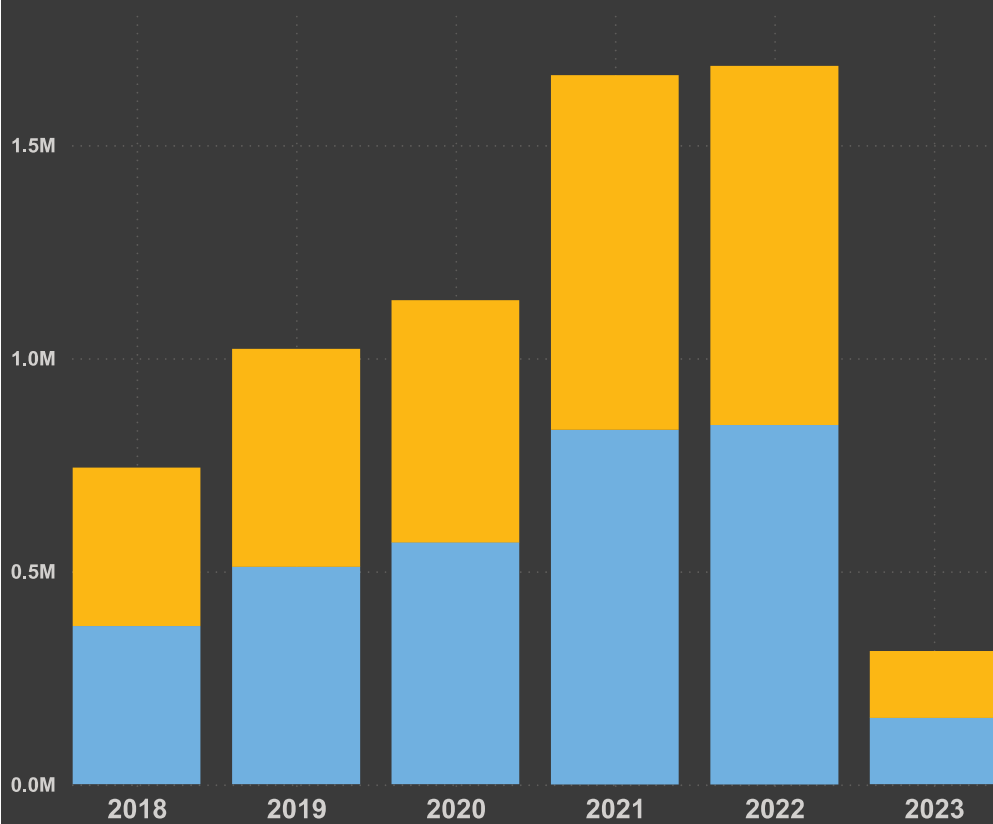
3.32M

TATA Low price

3.25M

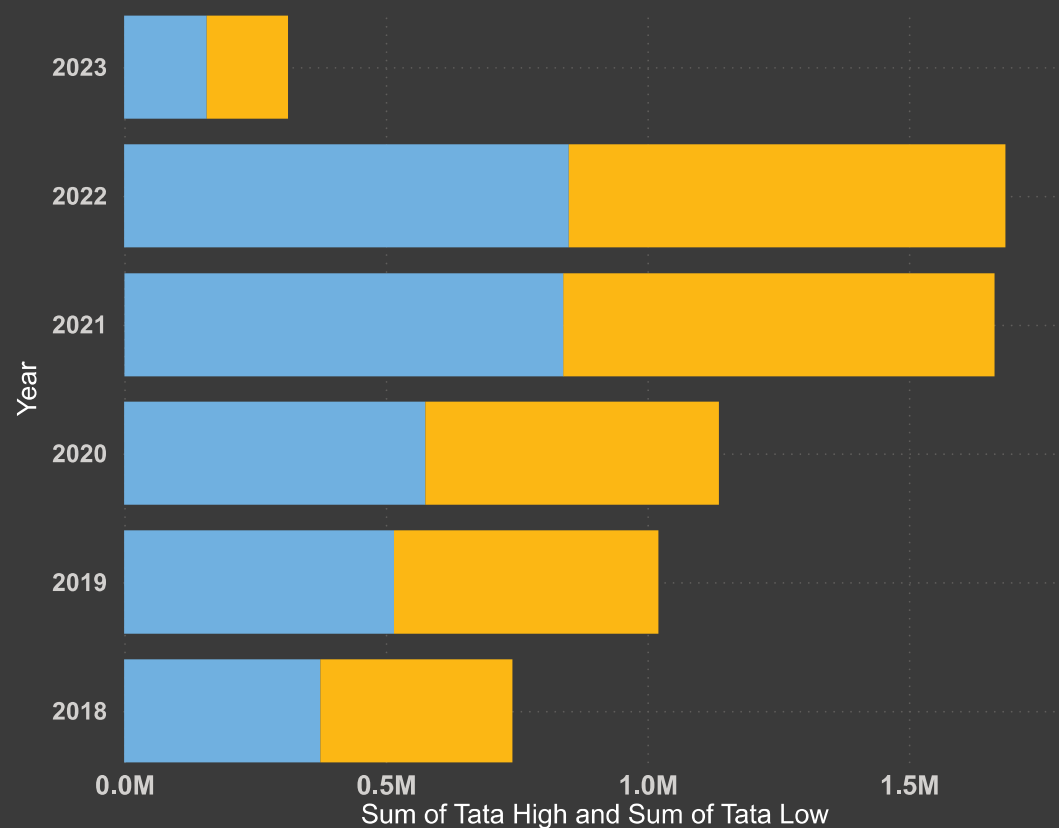
Tata Open and Sum of Tata Close by Year

● Sum of Tata Open ● Sum of Tata Close

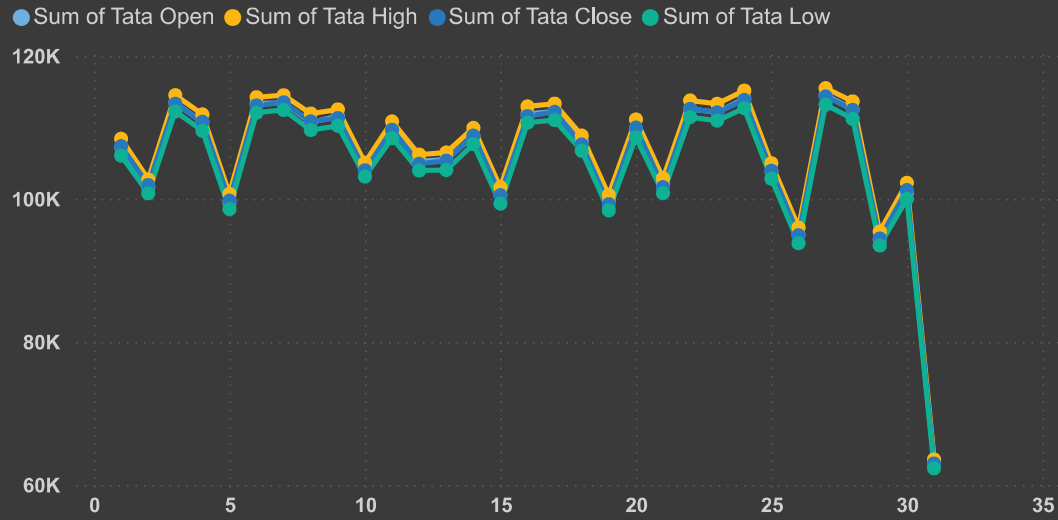


Tata High and Tata Low by Year

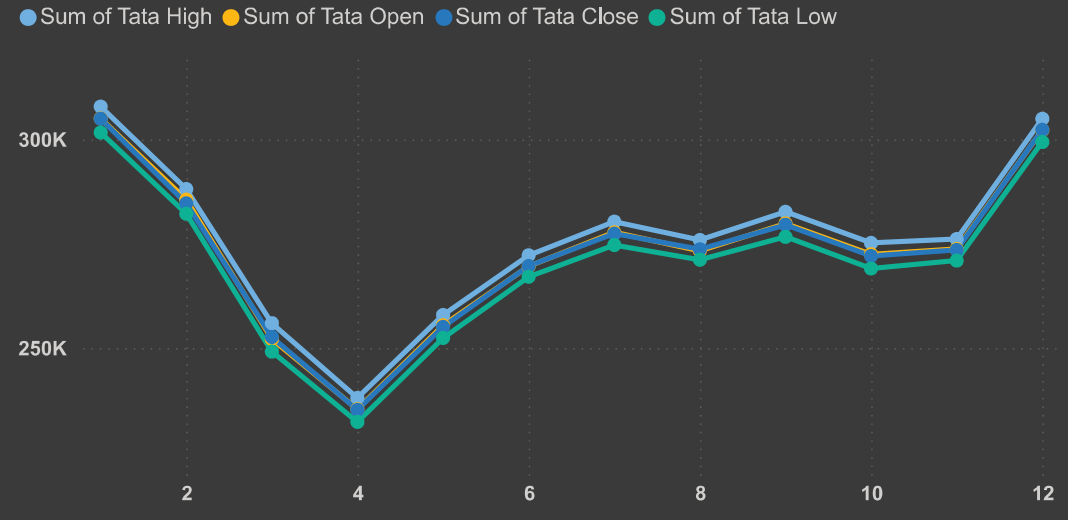
● Sum of Tata High ● Sum of Tata Low



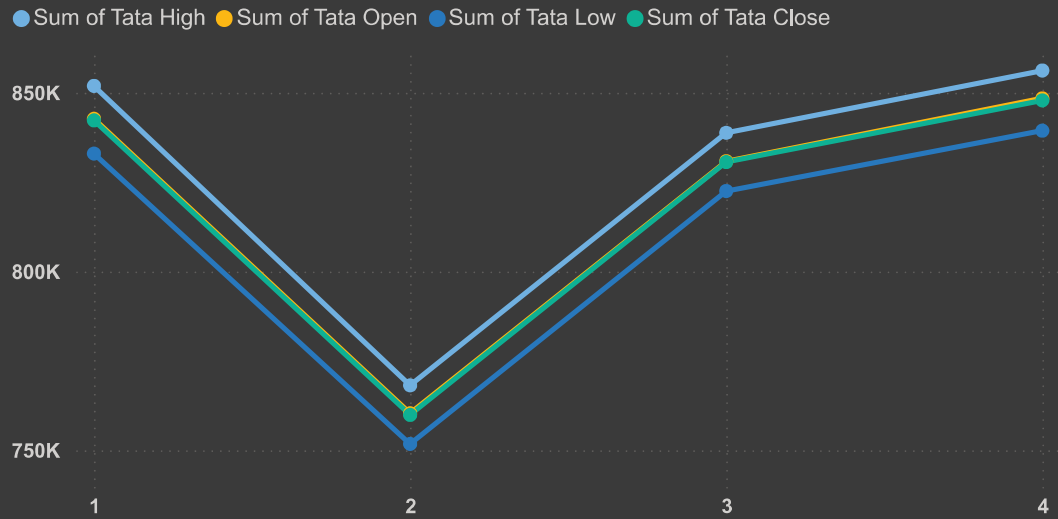
### TCS stock Day



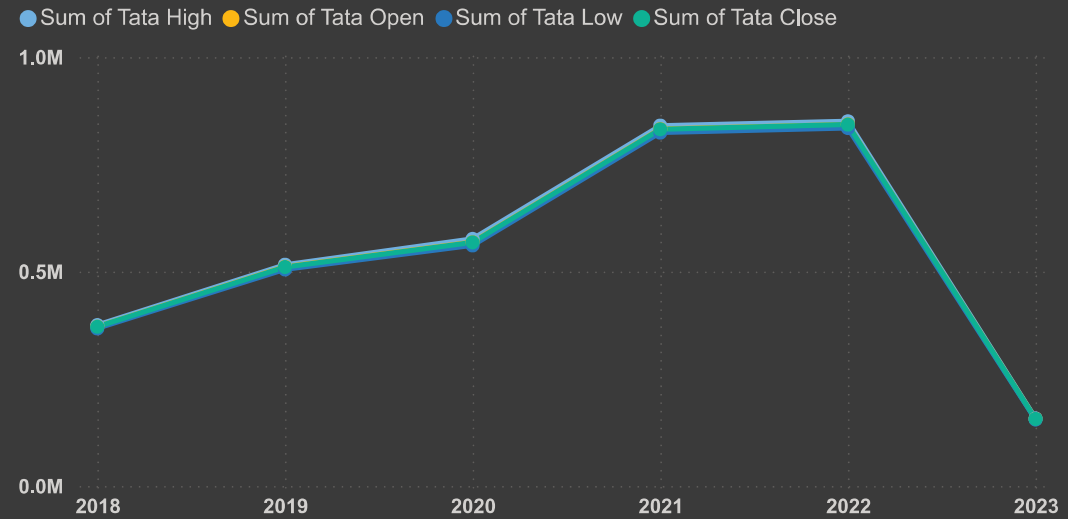
### Stock Month wise



### Stock Quarter



### stock year



Sum of Day	Sum of Month	Date	Sum of Tata Open	Sum of Tata High	Sum of Tata Close	Sum of Tata Volume
1	1	1/1/2019	1,896.00	1,910.00	1,902.80	1094883
1	1	1/1/2020	2,168.00	2,183.90	2,167.60	1354908
1	1	1/1/2021	2,880.00	2,940.00	2,928.25	2681440
10	1	1/10/2019	1,890.00	1,905.00	1,888.55	3053461
10	1	1/10/2020	2,228.00	2,234.00	2,213.55	1915807
10	1	1/10/2022	3,978.00	3,978.00	3,879.85	3937092
10	1	1/10/2023	3,285.00	3,298.00	3,286.40	3864655
11	1	1/11/2019	1,870.00	1,875.00	1,842.55	9209862
11	1	1/11/2021	3,230.00	3,230.00	3,176.45	9508039
11	1	1/11/2022	3,856.00	3,925.00	3,915.90	1906106
11	1	1/11/2023	3,290.10	3,349.50	3,328.70	2720512
12	1	1/12/2021	3,176.45	3,210.00	3,174.85	3611458
12	1	1/12/2022	3,925.00	3,929.00	3,859.90	3203744
12	1	1/12/2023	3,329.00	3,350.00	3,334.35	2250391
13	1	1/13/2020	2,217.85	2,218.95	2,190.35	2843893
13	1	1/13/2021	3,175.00	3,177.00	3,158.95	3572801
13	1	1/13/2022	3,918.00	3,923.00	3,897.90	6684507
13	1	1/13/2023	3,342.90	3,379.00	3,374.55	1742837
14	1	1/14/2019	1,850.00	1,851.00	1,813.25	3615370
14	1	1/14/2020	2,195.00	2,229.80	2,206.90	2948452
14	1	1/14/2021	3,155.00	3,266.50	3,250.70	6931542
14	1	1/14/2022	3,877.85	3,977.00	3,968.15	3348123
15	1	1/15/2019	1,810.00	1,869.35	1,867.80	7711653
15	1	1/15/2020	2,213.00	2,231.00	2,226.90	2620681
15	1	1/15/2021	3,235.00	3,274.00	3,233.35	4131692
16	1	1/16/2019	1,870.00	1,875.00	1,870.15	2359280
16	1	1/16/2020	2,226.95	2,249.00	2,238.80	3117214
16	1	1/16/2023	3,317.00	3,353.00	3,334.05	1843607
17	1	1/17/2019	1,878.00	1,898.00	1,894.30	2625816
17	1	1/17/2020	2,240.75	2,253.55	2,219.10	3281059
17	1	1/17/2022	3,992.70	4,043.00	4,019.15	3442604
17	1	1/17/2023	3,330.00	3,381.80	3,378.40	1688475
18	1	1/18/2019	1,881.00	1,904.20	1,900.65	1683728
18	1	1/18/2021	3,250.00	3,256.75	3,221.75	4160906
18	1	1/18/2022	4,033.95	4,041.70	3,990.60	2389041
18	1	1/18/2023	3,380.00	3,408.95	3,390.00	2421189
19	1	1/19/2021	3,233.00	3,279.00	3,260.70	2975735
19491	8072		32,82,408.75	33,15,146.94	32,80,687.32	3812765218