

SAMSUNG

Overview

Supply Chain & Logistics Dashboard

186.86M

Gross\_revenue

176.95M

Total\_Revenue

48.56M

Profit

0.27

Profit Margin %

75%

Perfect\_Order %

7500

Total\_Shipment

Supplier

Supplier Information



Inventory

Manufacturer Information



Shipment

Shipment Information



Customer

Customer Information



129K

Order\_Quantity



160K

Inventory Quantity



3M

Shipment\_Quantity



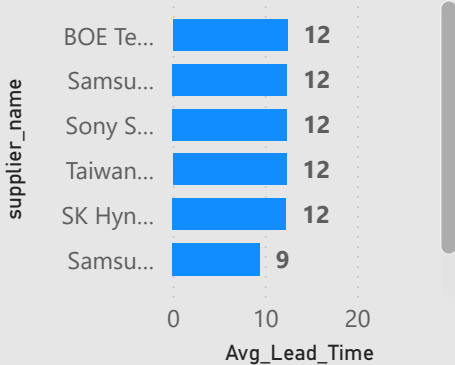
187K

Delivered\_Quantity



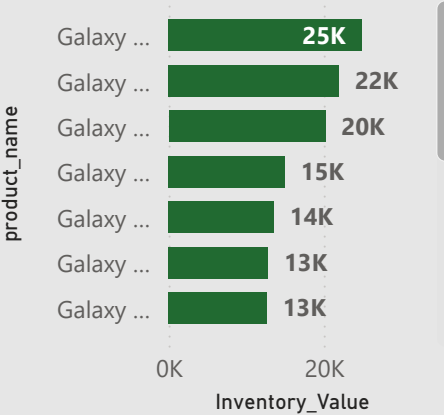
Supplier by Avg Lead Time

Which Supplier has best lead time?



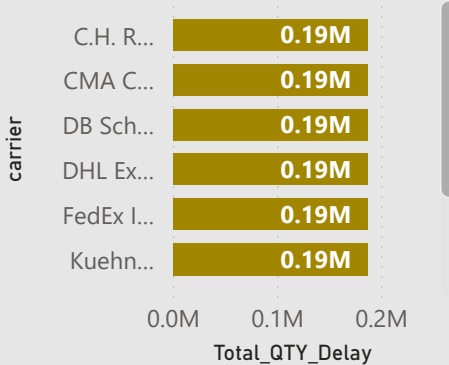
Inventory Stock

Stock in inventory by products?



Total\_QTY\_Delay by carrier

Which Carrier Delay most shipments?



Total Revenue

Which Platform giving highest reven...

