

Credit Card Transaction Report

Q4

Q3

Q2

Q1

Week_Start_Date

All

Silver

Blue

Gold

Platinum

F

M

Med

Low

High

Revenue

55M

Amount

45M

Total Interest

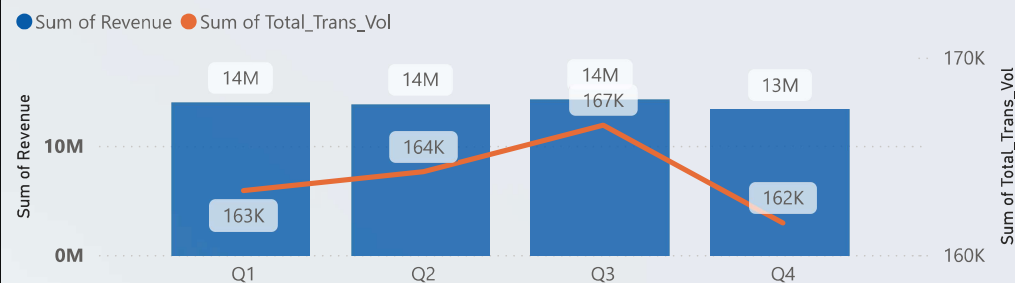
8M

Count

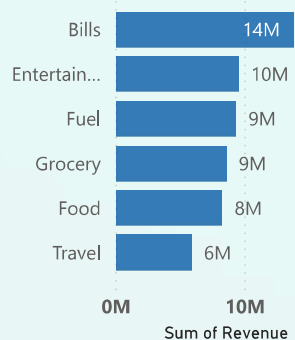
656K

Card_Category	Sum of Revenue	Sum of Total_Trans_Amt	Sum of Interest_Earned
Blue	46139398	36957875	6495888
Gold	2454072	2024078	373784
Platinum	1135608	953314	161629
Silver	5586332	4586746	812081
Total	55315410	44522013	7843382

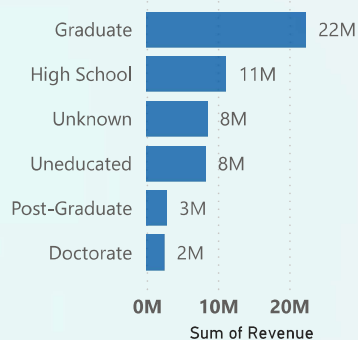
QTR Revenue and Total trans count



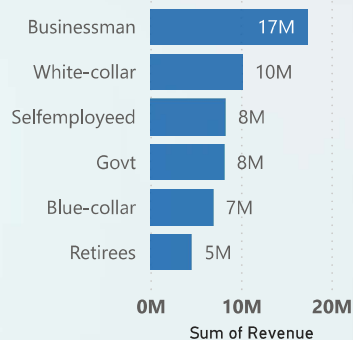
Revenue by exp_type



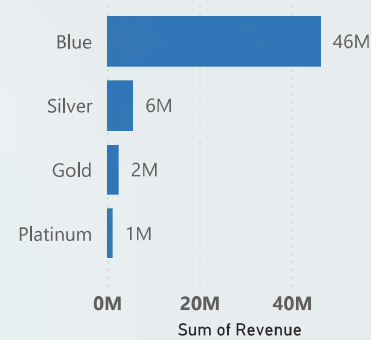
Revenue by Education level



Revenue by Customer_Job



Revenue by Card Category



Revenue by Use Chip

