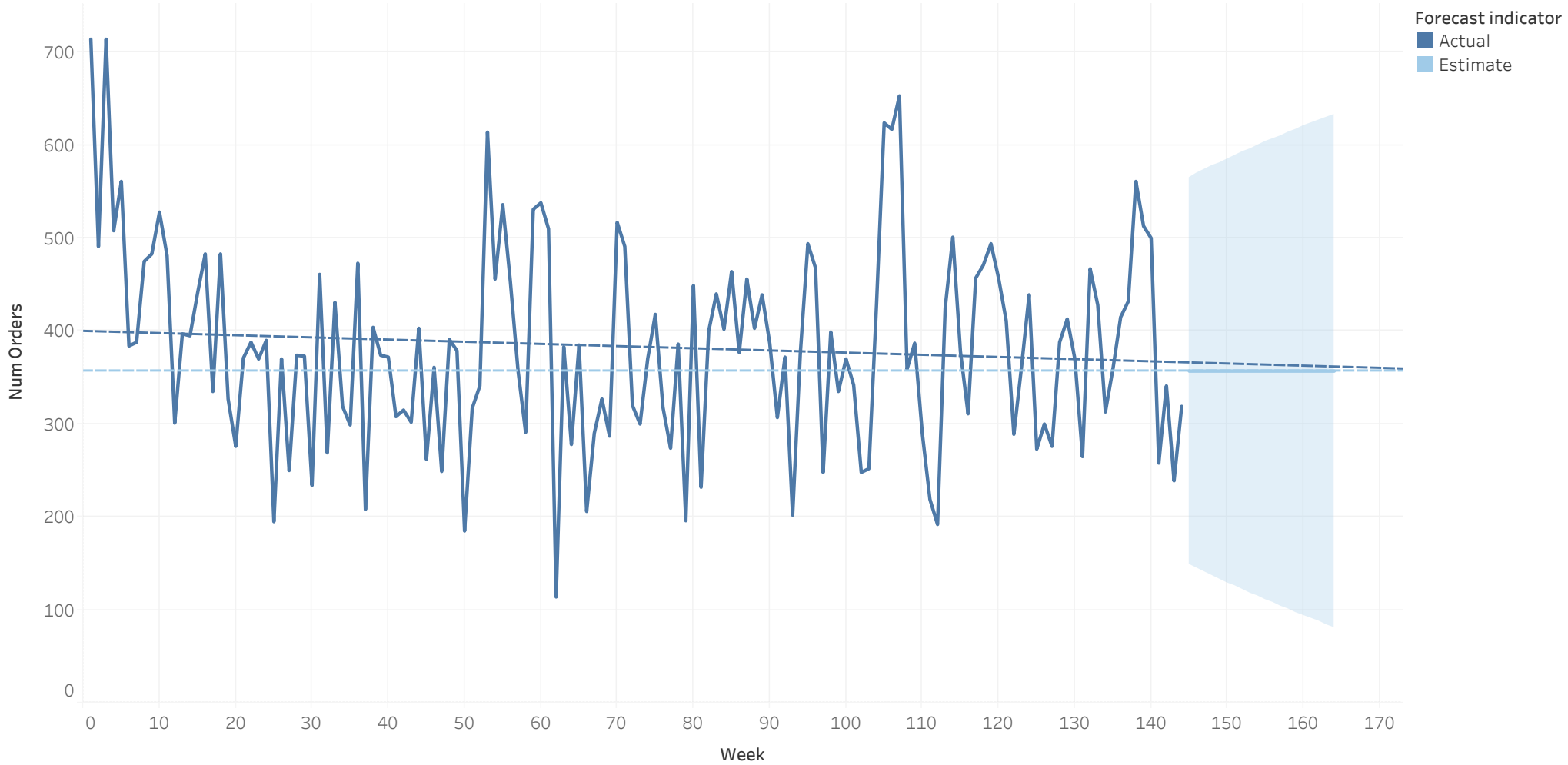
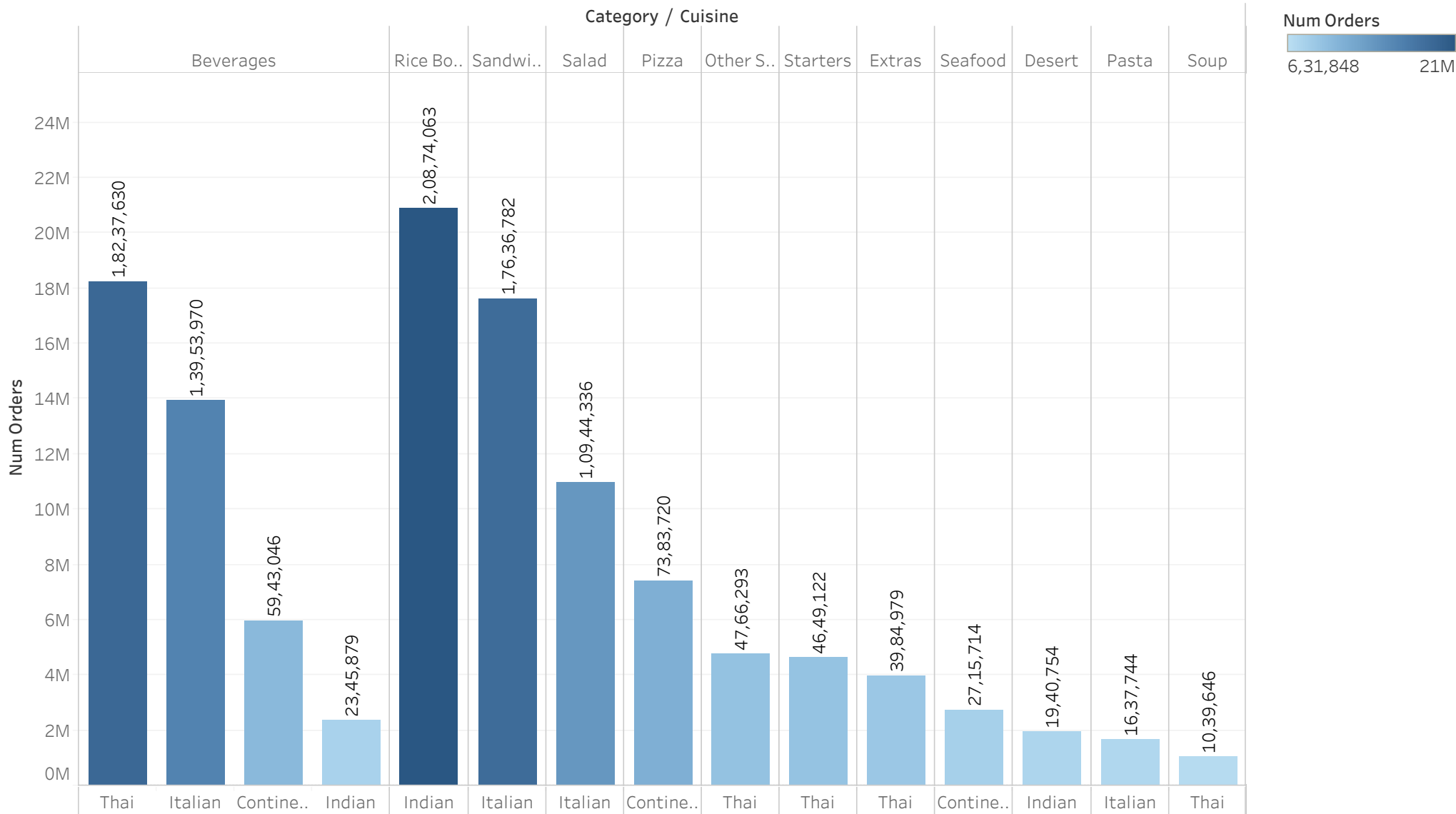


Demand Forecast for TYPE_C in Biryani category



The trend of sum of Num Orders (actual & forecast) for Week. Color shows details about Forecast indicator. The data is filtered on Category and Center Type. The Category filter keeps Biryani. The Center Type filter keeps TYPE_C.

Demand History(Category) for All



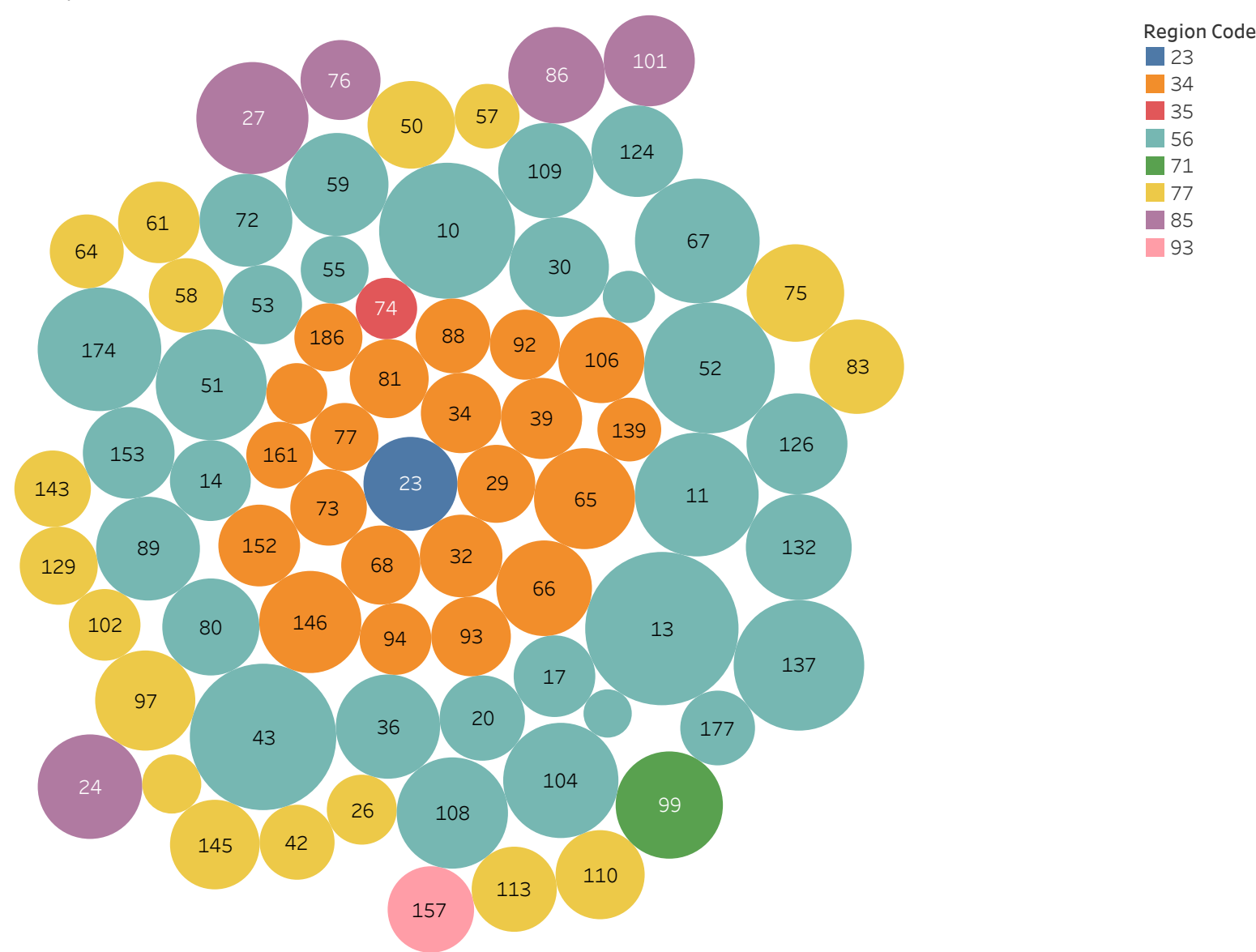
Sum of Num Orders for each Cuisine broken down by Category. Color shows sum of Num Orders. The data is filtered on Center Type and Week. The Center Type filter keeps TYPE_A, TYPE_B and TYPE_C. The Week filter ranges from 1 to 145.

Demand History(Category) for All



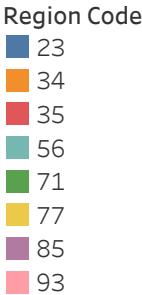
Sum of Num Orders for each Cuisine broken down by Category. Color shows sum of Num Orders. The data is filtered on Center Type and Week. The Center Type filter keeps TYPE_A, TYPE_B and TYPE_C. The Week filter ranges from 1 to 145.

Order in centre (By Region) for All



Center id (Weekly!Demand!Data). Color shows details about Region Code. Size shows sum of Num Orders. The marks are labeled by center id (Weekly!Demand!Data). The data is filtered on Center Type and Week. The Center Type filter keeps TYPE_A, TYPE_B and TYPE_C. The Week filter ranges from 1 to 145.

Order in centre (By Region) for All



Center id (Weekly!Demand!Data). Color shows details about Region Code. Size shows sum of Num Orders. The marks are labeled by center id (Weekly!Demand!Data). The data is filtered on Center Type and Week. The Center Type filter keeps TYPE_A, TYPE_B and TYPE_C. The Week filter ranges from 1 to 145.

Centre-Meal Combination for All

		Category / Cuisine																
center id ..	Region C..	Beverages				Biryani	Desert	Extras	Fish	Other Sn..	Pasta	Pizza	Rice Bowl	Salad	Sandwich	Seafood	Soup	Starters
		Continen..	Indian	Italian	Thai	Indian	Indian	Thai	Continen..	Thai	Italian	Continen..	Indian	Italian	Italian	Continen..	Thai	Thai
10	56	87,237	96,704	4,34,132	4,46,609	23,842	88,379	2,15,273	49,140	1,92,677	74,793	1,71,859	6,54,944	2,49,133	3,50,909	85,294	26,420	1,33,673
11	56	95,635	45,325	4,04,967	4,40,774	8,552	31,636	2,55,037	17,339	1,34,127	32,653	1,25,596	4,71,042	2,00,939	3,59,188	59,975	29,501	85,014
13	56	83,730	78,327	5,70,961	7,35,854	31,836	64,807	3,16,567	54,206	2,70,218	68,832	1,93,039	7,57,860	2,56,264	4,61,782	1,20,003	79,784	1,52,475
14	56	92,657	24,609	1,59,970	2,07,426	4,652	13,998	82,782	1,852	31,030	11,114	80,348	1,78,731	91,652	1,52,733	29,075	8,788	23,691
17	56	58,785	19,361	1,65,718	1,93,007	6,713	18,568	95,766	4,890	60,320	16,170	72,348	1,87,947	89,192	1,41,573	36,786	7,014	44,161
20	56	41,028	27,605	1,78,599	2,31,566	7,982	20,857	95,011	11,040	62,096	19,252	78,783	2,07,516	86,753	1,58,004	38,512	18,485	46,023
23	23	95,228	25,579	2,57,101	2,21,146	4,243	19,705	43,629	12,290	48,207	13,823	1,01,265	2,90,422	1,28,456	2,41,290	34,582	42,662	30,278
24	85	67,916	24,999	2,95,854	3,36,325	14,500	39,815	49,755	23,300	1,16,162	25,869	1,13,702	3,43,182	1,73,974	1,98,528	46,196	46,802	80,656
26	77	95,385	21,955	1,13,095	1,02,761	3,171	14,605			15,558	13,048	57,072	1,64,002	1,22,668	1,43,354	10,188		17,147
27	85	87,899	34,678	3,37,090	4,95,206	9,973	29,529	57,216	15,112	79,126	25,391	1,33,191	3,85,999	1,42,425	2,63,419	49,022	90,309	62,113
29	34	66,907	33,418	1,06,440	89,804	3,296	28,130		3,860	16,953	19,228	73,161	2,12,698	1,59,850	2,65,413	11,067		21,360
30	56	81,708	24,406	2,05,529	3,70,947	8,387	21,045	63,617	8,056	84,095	20,936	1,14,236	2,79,718	1,40,492	2,53,228	50,126	21,547	64,094
32	34	74,528	36,929	1,09,225	1,26,857	7,108	26,677		17,177	43,378	22,816	1,03,469	2,37,397	1,32,947	2,25,862	28,732		54,093
34	34	33,234	17,335	87,158	1,55,452	7,748	19,144		31,610	91,956	20,044	87,045	2,22,015	1,00,882	1,81,962	39,688		83,624
36	56	52,981	24,528	2,27,918	3,58,404	11,027	24,121	1,13,680	25,050	1,24,091	25,101	1,06,003	3,06,809	1,35,517	2,62,046	51,211	29,785	1,08,978
39	34	67,164	47,359	91,499	90,885	5,431	38,897		1,934	10,326	19,995	87,546	2,15,796	2,17,613	2,76,709	11,875		19,953
41	56	45,313	1,854	44,651	36,690	718	14,783	5,331		6,173	6,825	59,781	80,847	86,261	1,01,665	476	889	5,081
42	77	37,790	19,521	1,01,999	1,57,457	8,470	20,044		16,040	56,635	16,295	54,954	1,85,533	83,449	1,36,877	28,423		1,05,227
43	56	1,33,982	88,249	4,55,794	6,37,240	16,984	49,292	3,31,144	19,594	1,44,147	46,403	1,89,614	6,80,779	3,26,916	5,72,477	71,686	57,964	98,029
50	77	70,198	29,929	1,23,400	2,41,311	10,843	19,043		11,739	1,06,526	19,717	67,964	2,35,716	1,29,818	1,82,359	42,448		1,13,221
51	56	81,547	38,143	3,01,506	3,75,015	13,864	29,822	70,512	15,639	1,00,501	28,325	1,42,487	4,20,726	1,74,846	3,08,454	50,582	35,449	61,751
52	56	82,547	66,028	4,18,997	4,87,620	19,114	54,837	2,73,888	27,053	1,63,356	53,808	1,52,972	5,35,639	2,25,178	3,52,557	70,064	41,599	1,00,578
53	56	44,626	25,544	1,51,242	1,96,893	6,465	17,431	78,755	5,580	40,679	13,174	59,515	1,81,091	93,055	1,48,742	27,473	16,711	38,987
55	56	70,963	14,896	1,10,745	96,648	1,278	8,867	47,979	1,580	10,824	4,800	56,478	1,54,215	92,553	1,48,227	15,699		5,494
57	77	79,193	12,991	99,793	57,383	1,239	13,469			1,006	7,265	70,414	1,29,241	1,33,834	1,37,633	11,169		13,383
58	77	88,118	28,603	1,27,517	76,142	2,642	17,914		3,441	14,562	12,268	55,286	1,94,628	1,66,749	1,91,060	13,912		23,078
59	56	51,619	29,424	2,48,280	4,01,797	10,443	23,801	1,12,637	11,927	1,00,594	25,101	1,00,030	3,37,267	1,24,238	2,14,499	49,632	16,996	78,936
61	77	45,264	27,810	1,12,323	1,33,307	8,756	19,477		11,563	63,028	16,158	74,679	2,52,360	1,33,383	1,99,781	24,339		92,754
64	77	64,101	20,591	1,45,156	1,41,093	6,502	17,267		2,100	48,504	14,864	47,726	1,98,713	1,04,806	1,17,094	19,214		51,332
65	34	97,950	26,392	1,34,400	2,59,577	11,419	28,665		25,621	85,422	21,518	1,29,137	3,33,857	1,52,662	3,42,541	58,622		1,55,847
66	34	85,895	32,703	1,50,342	2,84,795	11,813	32,345		25,922	62,963	22,251	1,08,737	2,93,558	1,23,373	2,53,768	54,107		1,27,169
67	56	68,922	37,264	3,17,290	5,65,704	20,777	33,818	1,72,770	30,189	1,53,672	38,044	1,52,977	4,41,034	1,86,819	3,57,053	82,980	43,841	1,36,339
68	34	40,000	22,762	95,878	1,45,932	8,908	26,390		19,608	55,474	20,609	72,699	2,24,213	87,150	1,97,444	30,756		97,078
72	56	91,893	19,569	2,20,879	2,58,066	4,751	10,140	50,153	3,147	28,345	13,789	1,09,687	2,59,576	1,63,911	2,63,778	29,877	19,917	26,310
73	34	60,498	25,321	77,176	1,23,397	7,139	32,760			33,223	18,651	87,859	2,01,987	1,27,332	1,98,959	25,014		50,364
74	35	58,722	19,123	79,964	80,433	3,256	10,234		6,414	7,375	8,734	67,452	1,17,132	79,897	1,00,351	16,022		35,935
75	77	64,879	56,487	1,91,168	1,78,210	16,259	47,326		14,780	91,726	42,168	1,10,526	3,75,028	1,68,086	1,91,123	47,446		1,43,869
76	85	42,337	25,050	1,74,393	1,79,708	7,429	24,842	59,654		58,427	13,517	80,694	2,08,400	67,300	1,25,783	21,715	38,812	40,678
77	34	43,947	25,840	70,193	1,22,116	4,304	17,884		1,039	14,813	10,659	51,385	1,38,871	1,12,056	1,92,908	14,940		23,565
80	56	80,628	30,814	2,04,165	2,87,887	4,298	14,174	51,719	3,482	36,100	13,433	1,07,474	2,75,138	2,21,674	3,11,112	29,893	25,186	24,023
81	34	72,974	30,320	1,07,784	1,70,539	8,537	27,513		8,290	47,904	20,828	76,840	2,07,271	1,08,665	1,83,266	27,052		41,416

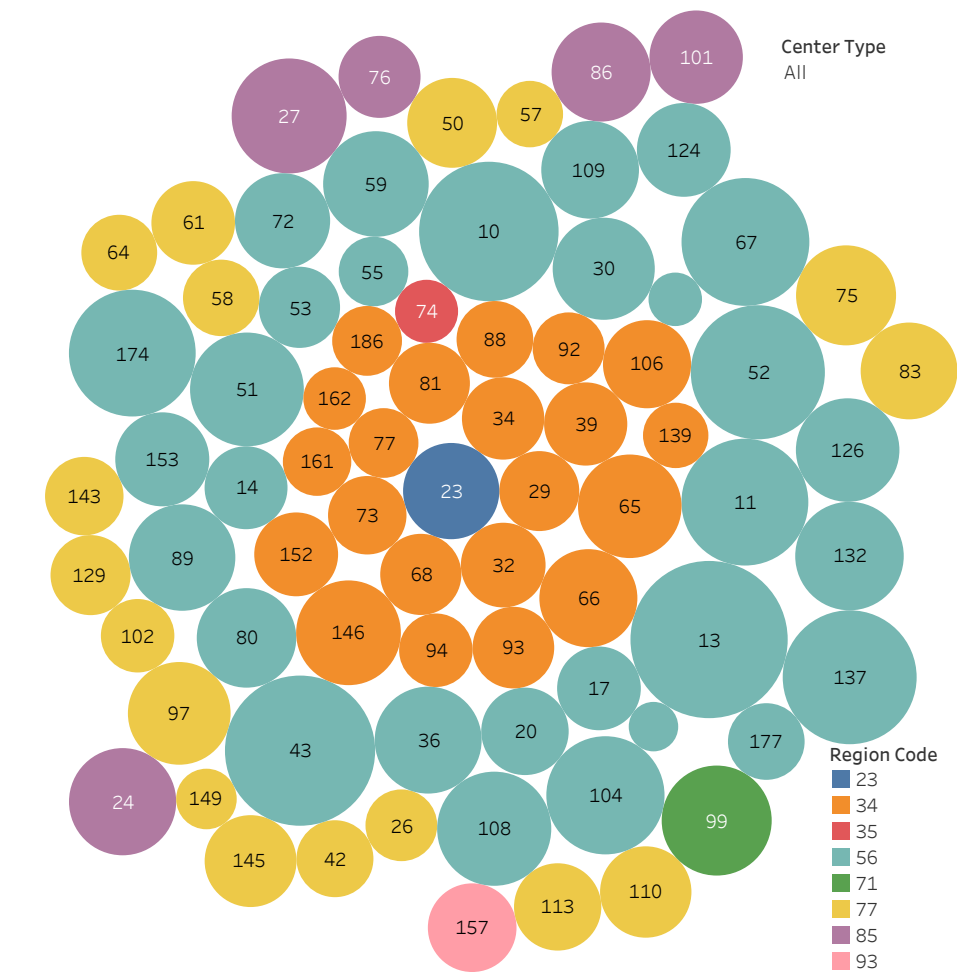
Sum of Num Orders broken down by Category and Cuisine vs. center id (Weekly!Demand!Data) and Region Code. The data is filtered on Week and Center Type. The Week filter ranges from 1 to 145. The Center Type filter keeps TYPE_A, TYPE_B and TYPE_C.

Centre-Meal Combination for All

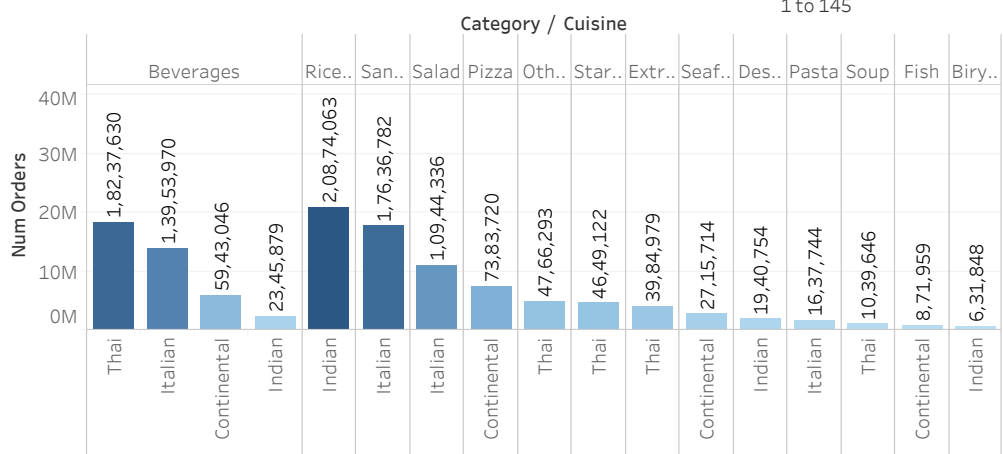
		Category / Cuisine																
center id ..	Region C..	Beverages				Biryani	Desert	Extras	Fish	Other Sn..	Pasta	Pizza	Rice Bowl	Salad	Sandwich	Seafood	Soup	Starters
		Continen..	Indian	Italian	Thai	Indian	Indian	Thai	Continen..	Thai	Italian	Continen..	Indian	Italian	Italian	Continen..	Thai	Thai
83	77	99,462	33,478	1,70,272	2,71,822	10,512	23,890		14,516	72,825	21,205	86,180	2,76,639	1,72,033	2,35,629	41,740		98,761
86	85	87,383	27,051	1,86,179	1,47,815	3,353	23,950	2,510	1,508	20,529	11,840	1,73,129	3,10,142	2,15,865	4,24,549	18,966	31,073	19,801
88	34	75,469	40,329	81,919	79,863	5,233	27,439		4,605	24,891	19,000	69,677	2,00,097	1,38,518	2,07,655	17,332		29,562
89	56	99,188	30,062	2,71,991	2,93,991	8,139	21,692	1,24,961	13,976	61,662	26,323	1,60,483	3,31,728	1,45,066	2,50,585	48,170	36,100	45,083
91	56	44,803	8,039	39,979	24,195		1,765	5,827		2,262	1,493	74,524	54,354	75,215	85,130	5,762	196	1,616
92	34	66,225	31,314	77,863	41,108	2,098	27,850			5,202	12,660	60,682	1,71,565	1,54,492	2,32,000	6,437		9,117
93	34	82,480	28,513	1,11,087	1,31,656	4,395	21,731		15,433	25,026	20,125	1,09,096	2,04,077	1,08,227	2,09,202	24,683		62,433
94	34	98,955	22,581	91,671	1,22,098	3,414	16,129		151	20,110	12,744	78,146	1,62,561	1,12,984	1,57,105	20,342		20,062
97	77	1,08,713	30,424	1,65,566	2,62,045	10,112	26,428		22,771	77,699	22,583	1,20,674	3,44,857	1,84,634	2,89,620	66,340		1,00,961
99	71	1,36,991	31,231	3,47,183	3,60,518	7,476	22,187	7,964	11,112	71,639	18,347	1,42,108	3,77,526	1,61,377	2,93,825	49,603	23,925	40,270
101	85	1,38,645	23,177	2,04,285	1,86,253	3,863	16,296	49,638	14	22,360	10,351	1,40,331	2,28,758	1,67,650	2,28,398	31,221	38,768	25,763
102	77	95,172	15,284	1,10,428	1,53,531	2,732	9,740			16,530	8,600	53,778	1,61,229	1,30,321	1,47,793	15,366		18,078
104	56	1,13,655	42,660	3,44,173	4,42,900	6,219	24,567	2,01,008	12,112	71,868	24,033	1,16,435	3,86,828	1,84,769	3,36,339	53,698	18,659	47,619
106	34	1,73,724	18,947	1,14,558	2,21,205	6,105	17,727		10,655	45,013	15,134	92,813	2,08,130	1,16,293	2,17,281	33,515		58,075
108	56	54,030	35,122	2,62,617	4,15,328	15,710	35,327	1,09,187	20,512	1,45,125	37,784	1,04,049	3,96,964	1,56,152	2,81,755	54,812	28,313	1,11,255
109	56	89,961	26,973	2,20,209	2,76,436	7,681	23,898	1,32,249		68,523	22,763	1,06,204	2,57,970	1,11,306	2,09,905	42,420	12,568	50,502
110	77	1,46,901	26,286	1,61,382	2,09,806	8,097	19,830		8,883	38,599	19,711	97,504	2,46,029	1,36,571	2,27,465	32,144		71,838
113	77	80,439	40,939	1,57,506	92,096	3,723	30,751		1,831	16,146	17,121	95,600	2,60,497	1,96,311	2,99,002	14,516		18,561
124	56	1,28,073	28,817	1,56,336	1,94,995	3,878	14,093	52,762	4,376	21,221	8,723	1,13,365	2,37,535	2,33,358	2,83,631	25,303	5,688	16,870
126	56	72,619	22,544	2,61,299	3,13,543	5,547	19,606	1,97,095	9,325	55,816	18,596	1,03,125	2,67,074	1,49,347	2,65,426	45,822	6,539	49,689
129	77	50,494	22,047	1,13,948	2,14,906	8,903	17,259		14,521	50,458	14,972	59,292	1,98,777	91,877	1,69,963	28,039		57,965
132	56	79,629	24,838	2,78,451	4,12,623	11,893	20,925	90,409	14,736	1,07,977	26,193	1,18,620	3,20,284	1,33,404	2,58,500	50,808	26,277	71,226
137	56	89,670	57,633	3,55,353	6,25,838	15,588	43,956	2,07,529	20,616	1,66,534	48,602	1,21,537	5,66,459	1,99,391	3,87,559	57,137	35,477	1,18,599
139	34	55,002	13,501	73,548	75,767	1,407	13,128		447	4,025	8,884	54,583	1,15,610	1,53,736	1,55,878	7,663		9,969
143	77	31,718	21,787	63,722	1,37,848	10,361	21,674		17,204	62,514	21,642	59,705	2,09,614	1,01,121	1,77,943	30,699		1,02,786
145	77	1,39,965	32,131	1,75,859	2,00,181	8,055	19,818		110	64,498	22,323	1,05,461	2,54,153	1,50,573	1,87,152	43,136		63,880
146	34	42,643	57,199	1,71,041	1,81,394	23,414	72,372		24,454	1,17,445	46,226	91,123	4,15,010	1,68,927	2,74,444	44,648		1,76,195
149	77	46,329	19,576	92,161	86,992	2,606	15,352			17,361	9,794	41,032	1,21,694	71,163	81,496	10,878		21,093
152	34	35,100	30,784	86,423	1,17,463	10,701	33,788		13,557	56,638	25,196	67,303	2,87,629	1,22,369	2,06,235	34,021		94,734
153	56	47,069	31,094	1,81,513	2,07,346	7,140	31,018	82,319	13,171	63,086	21,307	71,539	2,97,119	1,43,090	2,38,787	30,173	18,813	51,658
157	93	81,616	28,966	1,11,060	3,68,019	5,764	18,615		19,906	23,240	22,048	93,988	2,17,300	92,301	2,13,456	27,984		42,027
161	34	24,456	11,152	53,509	1,34,911	5,606	15,300		8,741	57,670	14,576	47,976	1,63,630	54,185	1,29,867	24,656		67,713
162	34	56,365	4,372	41,665	40,533	2,251	18,098			6,886	7,557	71,422	1,01,215	1,35,132	1,74,877	6,662		13,220
174	56	1,05,698	48,004	3,87,659	6,41,382	17,173	33,583	78,646	21,159	1,24,569	33,540	1,59,252	4,28,419	1,71,279	3,36,595	71,416	58,789	75,424
177	56	1,19,699	18,421	1,41,083	1,26,457	3,738	10,829		3,642	24,546	13,232	66,578	1,68,992	1,29,121	1,45,880	15,094		33,865
186	34	58,777	22,258	80,181	1,26,783	4,292	18,092		6,311	23,501	14,247	70,376	1,44,700	73,410	1,50,344	18,635		35,075

Sum of Num Orders broken down by Category and Cuisine vs. center id (Weekly!Demand!Data) and Region Code. The data is filtered on Week and Center Type. The Week filter ranges from 1 to 145. The Center Type filter keeps TYPE_A, TYPE_B and TYPE_C.

Order in centre (By Region) for All



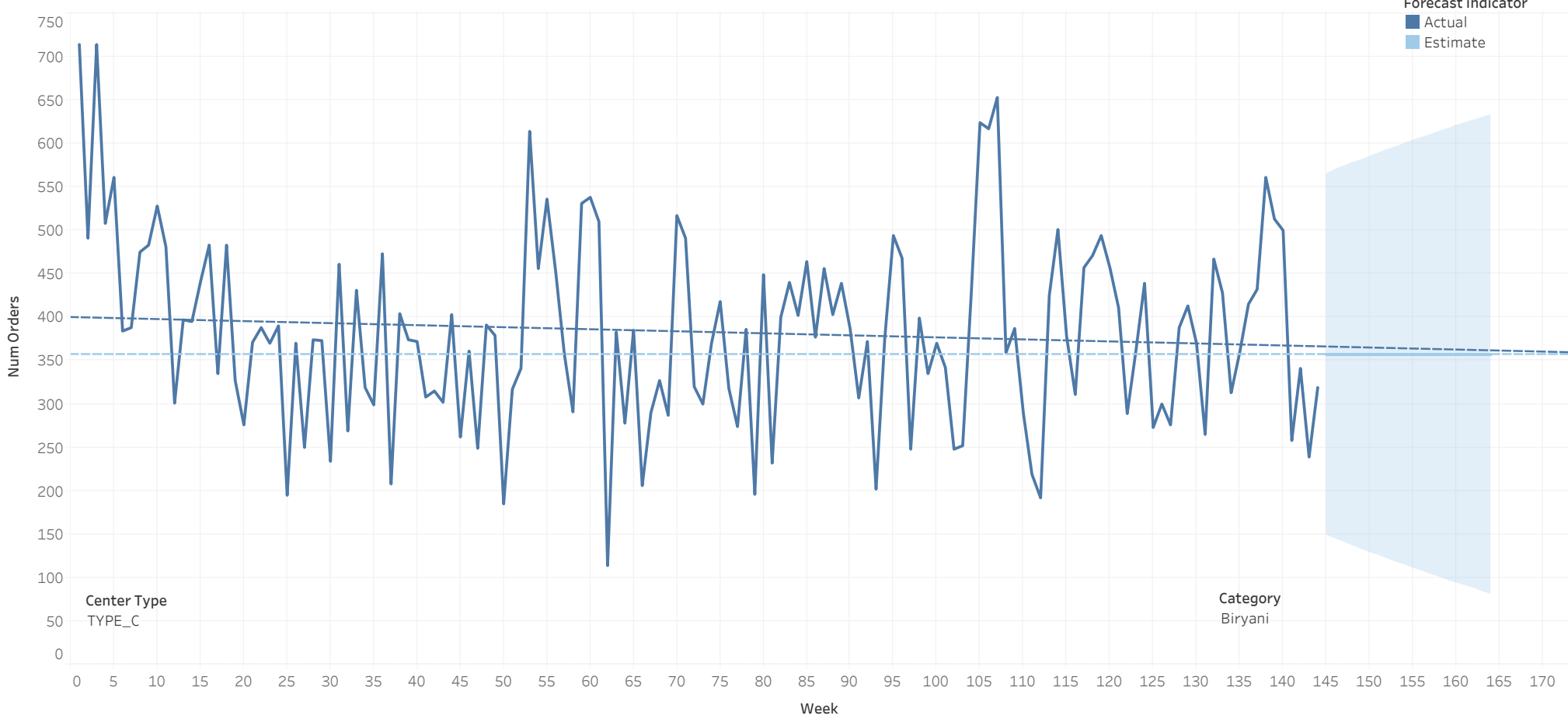
Demand History(Category) for All



Centre-Meal Combination for All

		Category / Cuisine								
		Beverages				Biryani		Desert	Extras	Fish
center id ..	Region C..	Continen..	Indian	Italian	Thai	Indian	Indian	Thai	Continen..	
10	56	87,237	96,704	4,34,132	4,46,609	23,842	88,379	2,15,273	49,140	
11	56	95,635	45,325	4,04,967	4,40,774	8,552	31,636	2,55,037	17,339	
13	56	83,730	78,327	5,70,961	7,35,854	31,836	64,807	3,16,567	54,206	
14	56	92,657	24,609	1,59,970	2,07,426	4,652	13,998	82,782	1,852	
17	56	58,785	19,361	1,65,718	1,93,007	6,713	18,568	95,766	4,890	
20	56	41,028	27,605	1,78,599	2,31,566	7,982	20,857	95,011	11,040	
23	23	95,228	25,579	2,57,101	2,21,146	4,243	19,705	43,629	12,290	
24	85	67,916	24,999	2,95,854	3,36,325	14,500	39,815	49,755	23,300	
26	77	95,385	21,955	1,13,095	1,02,761	3,171	14,605			
27	85	87,899	34,678	3,37,090	4,95,206	9,973	29,529	57,216	15,112	
29	34	66,907	33,418	1,06,440	89,804	3,296	28,130		3,860	
30	56	81,708	24,406	2,05,529	3,70,947	8,387	21,045	63,617	8,056	
32	34	74,528	36,929	1,09,225	1,26,857	7,108	26,677		17,177	

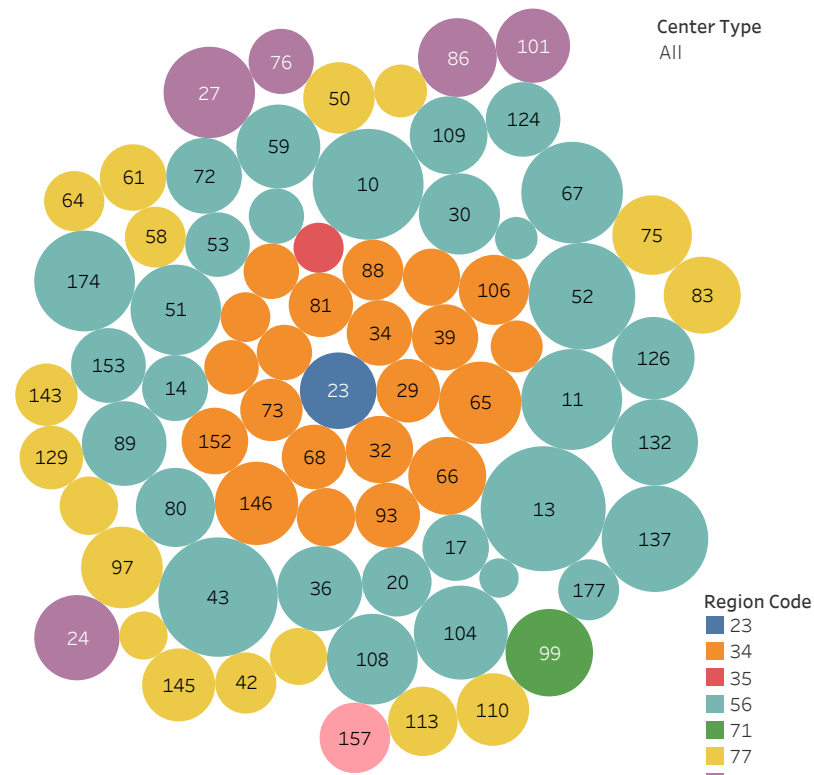
Demand Forecast for TYPE_C in Biryani category



Fast Food Analysis & Forecast

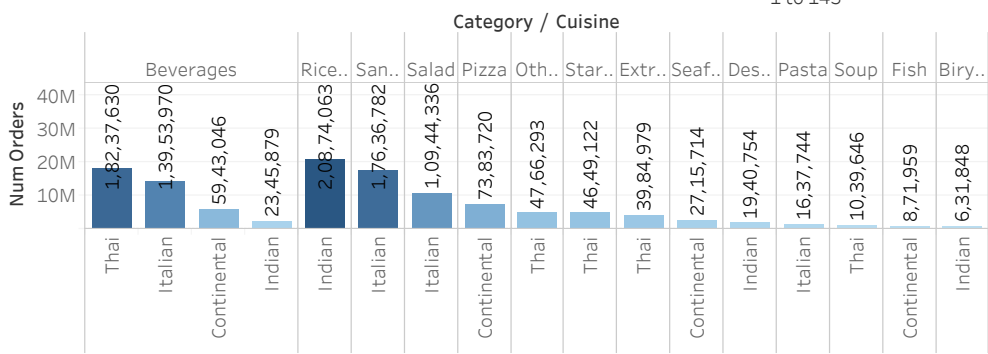
This shows the overall scenario...	Thai & Italian beverages as well as Continental	Thai & Italian Beverages are in demand	Italian, Thai as well as Continental	Forecasting demand with center type
------------------------------------	---	--	--------------------------------------	-------------------------------------

Order in centre (By Region) for All



Demand History(Category) for All

Week 1 to 145



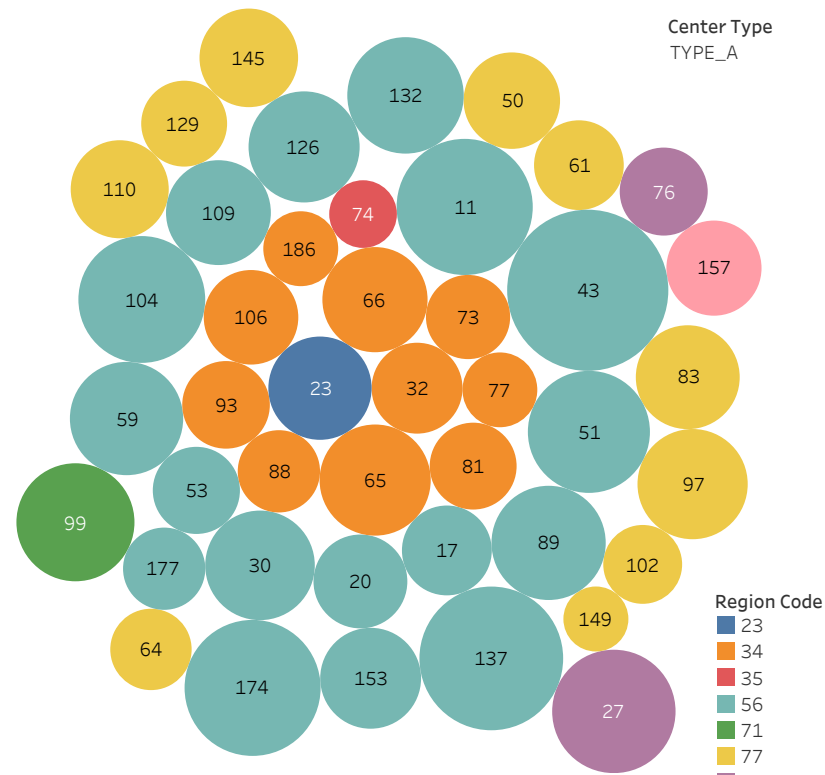
Centre-Meal Combination for All

center id .. Region C..		Category / Cuisine							
		Beverages				Biryani	Desert	Extras	Fish
		Continen..	Indian	Italian	Thai	Indian	Indian	Thai	Continen
10	56	87,237	96,704	4,34,132	4,46,609	23,842	88,379	2,15,273	49,14
11	56	95,635	45,325	4,04,967	4,40,774	8,552	31,636	2,55,037	17,33
13	56	83,730	78,327	5,70,961	7,35,854	31,836	64,807	3,16,567	54,20
14	56	92,657	24,609	1,59,970	2,07,426	4,652	13,998	82,782	1,89
17	56	58,785	19,361	1,65,718	1,93,007	6,713	18,568	95,766	4,89
20	56	41,028	27,605	1,78,599	2,31,566	7,982	20,857	95,011	11,04
23	23	95,228	25,579	2,57,101	2,21,146	4,243	19,705	43,629	12,29
24	85	67,916	24,999	2,95,854	3,36,325	14,500	39,815	49,755	23,30
26	77	95,385	21,955	1,13,095	1,02,761	3,171	14,605		
27	85	87,888	24,678	2,37,888	1,25,888	8,888	28,588	57,888	15,88

Fast Food Analysis & Forecast

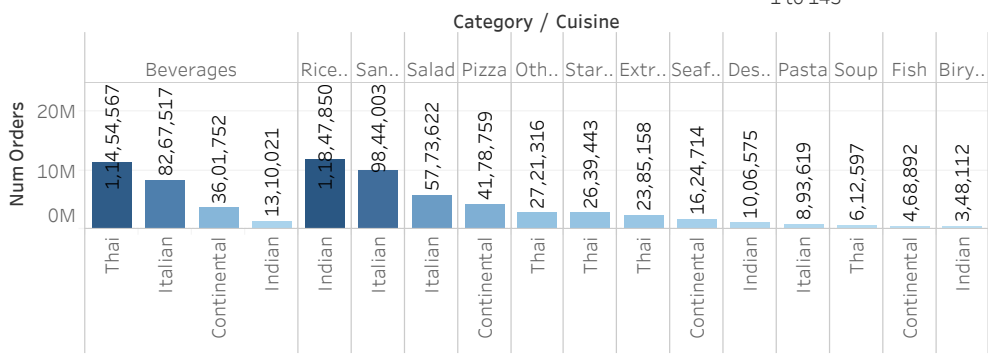
This shows the overall scenario. ...	Thai & Italian beverages as wel..	Thai & Italian Beverages are in ..	Italian, Thai as well as Continen..	Forecasting demand with cen..
--------------------------------------	-----------------------------------	------------------------------------	-------------------------------------	-------------------------------

Order in centre (By Region) for TYPE_A



Demand History(Category) for TYPE_A

Week 1 to 145



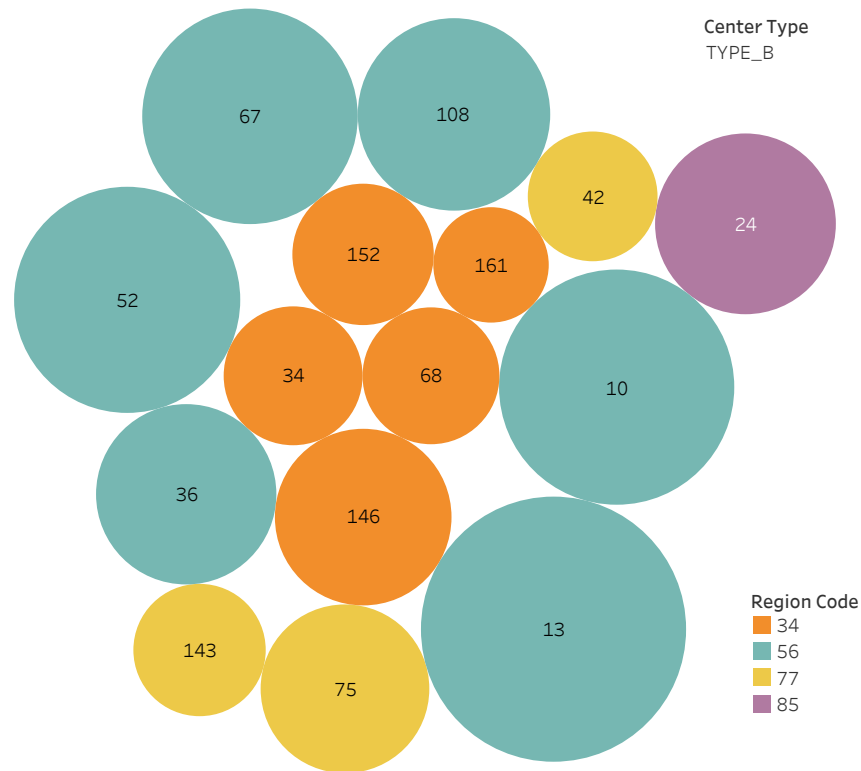
Centre-Meal Combination for TYPE_A

center id .. Region C..		Category / Cuisine							
		Beverages				Biryani	Desert	Extras	Fish
		Continen..	Indian	Italian	Thai	Indian	Indian	Thai	Continen
11	56	95,635	45,325	4,04,967	4,40,774	8,552	31,636	2,55,037	17,33
17	56	58,785	19,361	1,65,718	1,93,007	6,713	18,568	95,766	4,85
20	56	41,028	27,605	1,78,599	2,31,566	7,982	20,857	95,011	11,04
23	23	95,228	25,579	2,57,101	2,21,146	4,243	19,705	43,629	12,29
27	85	87,899	34,678	3,37,090	4,95,206	9,973	29,529	57,216	15,11
30	56	81,708	24,406	2,05,529	3,70,947	8,387	21,045	63,617	8,09
32	34	74,528	36,929	1,09,225	1,26,857	7,108	26,677		17,11
43	56	1,33,982	88,249	4,55,794	6,37,240	16,984	49,292	3,31,144	19,59
50	77	70,198	29,929	1,23,400	2,41,311	10,843	19,043		11,73
51	56	81,517	36,112	2,01,522	2,35,015	12,864	33,833	70,510	15,02

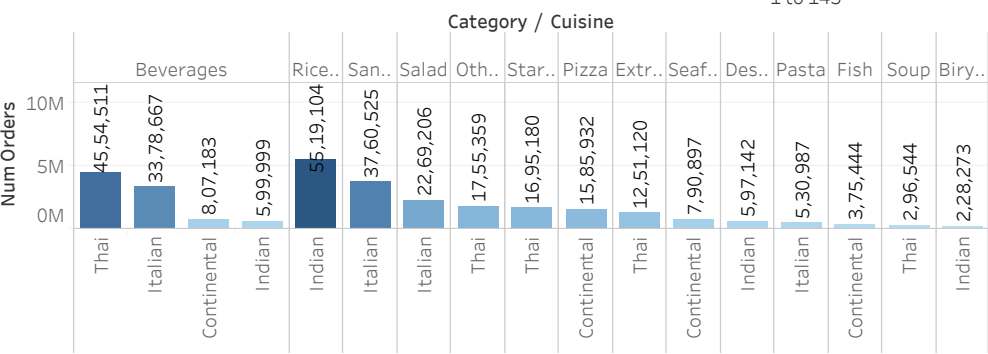
Fast Food Analysis & Forecast

This shows the overall scenario. ...	Thai & Italian beverages as wel..	Thai & Italian Beverages are in ..	Italian, Thai as well as Continen..	Forecasting demand with cen..
--------------------------------------	-----------------------------------	------------------------------------	-------------------------------------	-------------------------------

Order in centre (By Region) for TYPE_B



Demand History(Category) for TYPE_B



Centre-Meal Combination for TYPE_B

center id ... Region C..		Category / Cuisine							
		Beverages				Biryani		Desert	Fish
		Continen..	Indian	Italian	Thai	Indian	Indian	Thai	Continen..
10	56	87,237	96,704	4,34,132	4,46,609	23,842	88,379	2,15,273	49,14
13	56	83,730	78,327	5,70,961	7,35,854	31,836	64,807	3,16,567	54,20
24	85	67,916	24,999	2,95,854	3,36,325	14,500	39,815	49,755	23,30
34	34	33,234	17,335	87,158	1,55,452	7,748	19,144		31,62
36	56	52,981	24,528	2,27,918	3,58,404	11,027	24,121	1,13,680	25,05
42	77	37,790	19,521	1,01,999	1,57,457	8,470	20,044		16,04
52	56	82,547	66,028	4,18,997	4,87,620	19,114	54,837	2,73,888	27,05
67	56	68,922	37,264	3,17,290	5,65,704	20,777	33,818	1,72,770	30,18
68	34	40,000	22,762	95,878	1,45,932	8,908	26,390		19,60
75	77	64,870	66,107	1,01,100	1,70,810	16,880	47,880		11,70

Fast Food Analysis & Forecast

This shows the overall scenario. ...

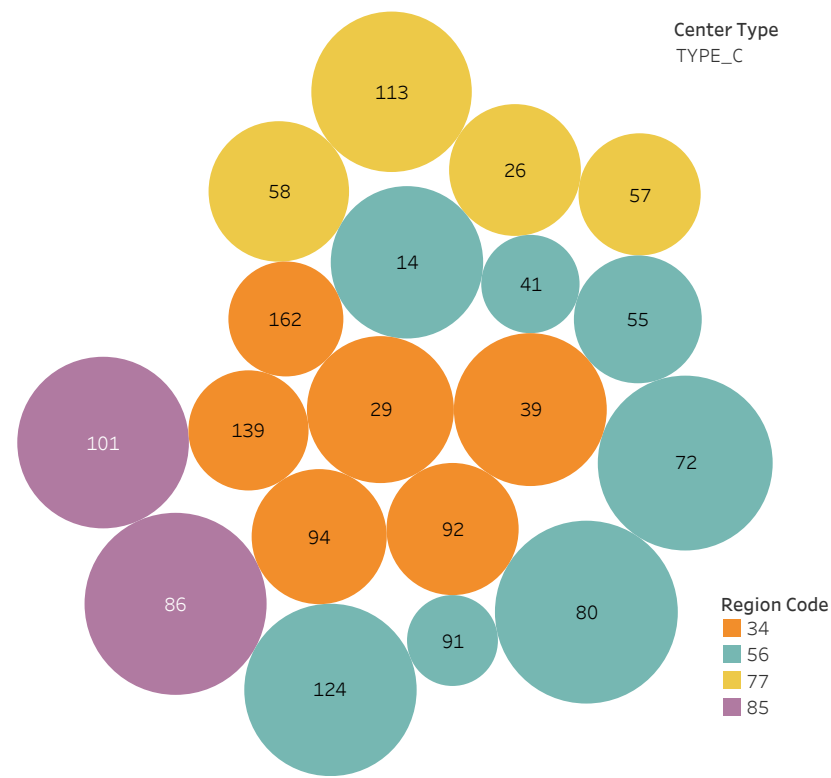
Thai & Italian beverages as wel..

Thai & Italian Beverages are in ..

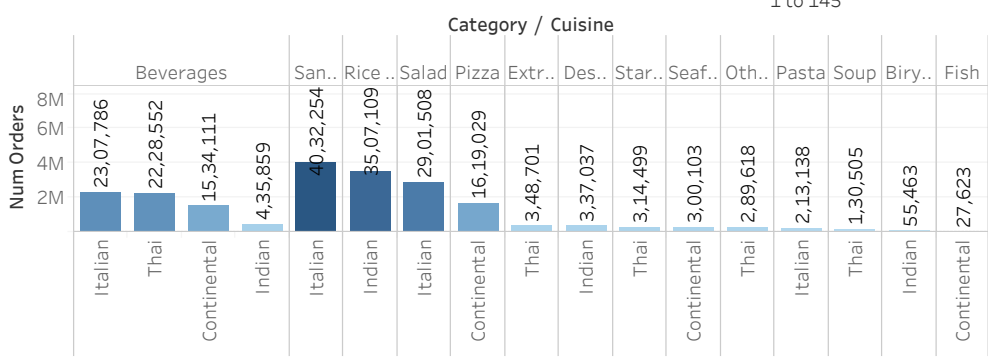
Italian, Thai as well as Continen..

Forecasting demand with cen..

Order in centre (By Region) for TYPE_C



Demand History(Category) for TYPE_C



Centre-Meal Combination for TYPE_C

		Category / Cuisine							
		Beverages				Biryani	Desert	Extras	Fish
center id ..	Region C..	Continen..	Indian	Italian	Thai	Indian	Indian	Thai	Continer
14	56	92,657	24,609	1,59,970	2,07,426	4,652	13,998	82,782	1,85
26	77	95,385	21,955	1,13,095	1,02,761	3,171	14,605		
29	34	66,907	33,418	1,06,440	89,804	3,296	28,130		3,86
39	34	67,164	47,359	91,499	90,885	5,431	38,897		1,93
41	56	45,313	1,854	44,651	36,690	718	14,783	5,331	
55	56	70,963	14,896	1,10,745	96,648	1,278	8,867	47,979	1,58
57	77	79,193	12,991	99,793	57,383	1,239	13,469		
58	77	88,118	28,603	1,27,517	76,142	2,642	17,914		3,44
72	56	91,893	19,569	2,20,879	2,58,066	4,751	10,140	50,153	3,14
80	56	88,622	28,814	2,21,165	2,27,887	4,288	11,171	51,710	3,14

Fast Food Analysis & Forecast

- This shows the overall scenario. ...
- Thai & Italian beverages as wel..
- Thai & Italian Beverages are in ..
- Italian, Thai as well as Continen..
- Forecasting demand with cen..

Demand Forecast for All in All category

