

Credit Card Transaction Report

Revenue

57M

Total Interest

8M

Amount

46M

Count

667K

card_category	Sum of Revenue	Sum of total_trans_amt	Sum of interest_earned
---------------	----------------	------------------------	------------------------

Blue	47188612	37840749	6614173
------	----------	----------	---------

Gold	2533682	2091362	384755
------	---------	---------	--------

Platinum	1135608	953314	161629
----------	---------	--------	--------

Silver	5659109	4647596	821923
--------	---------	---------	--------

Total	56517011	45533021	7982480
-------	----------	----------	---------

Q4

Q3

Q2

Q1

week_start_date

All

F

M

Gold

Silver

Blue

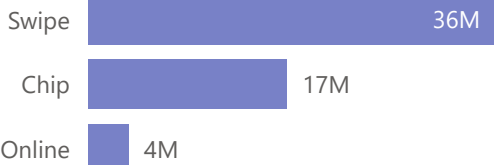
Platinum

Low

Med

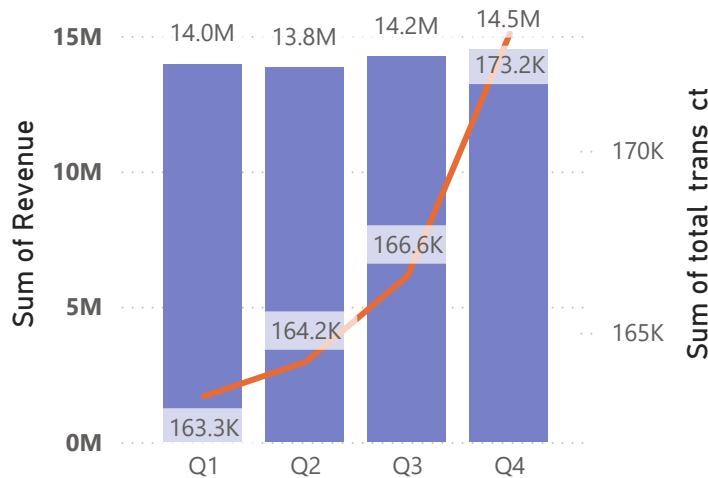
High

Revenue by Expenditure type

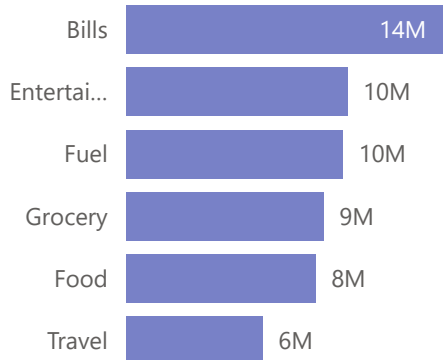


QTR Revenue and total trans count

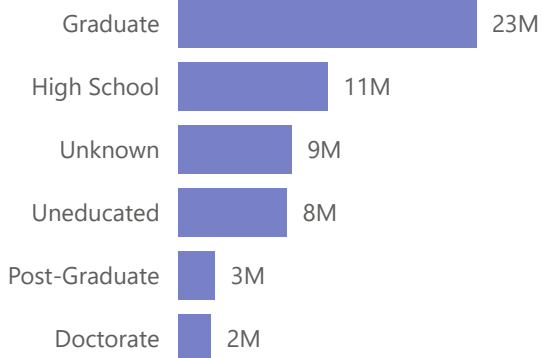
Sum of Revenue Sum of total_trans_ct



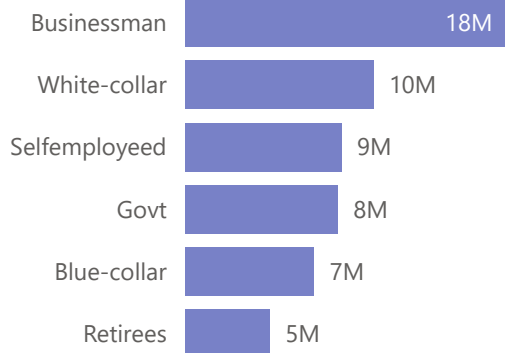
Revenue by Expenditure type



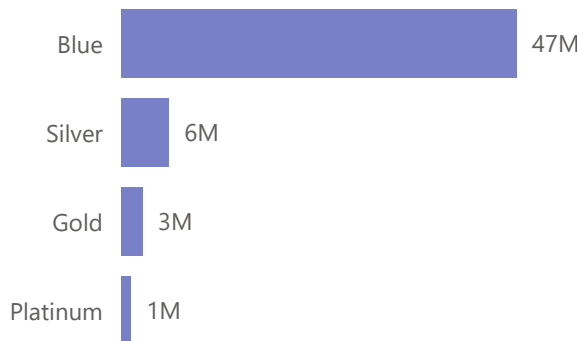
Revenue by Education level



Revenue by Customer job



Revenue by Card Category

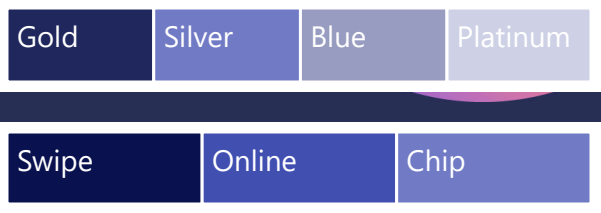
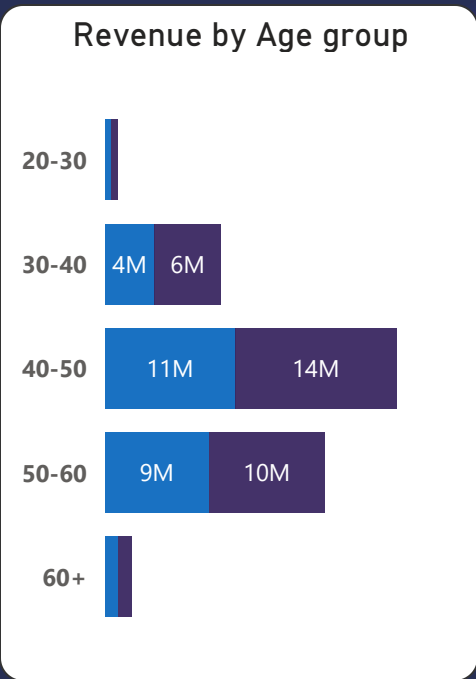
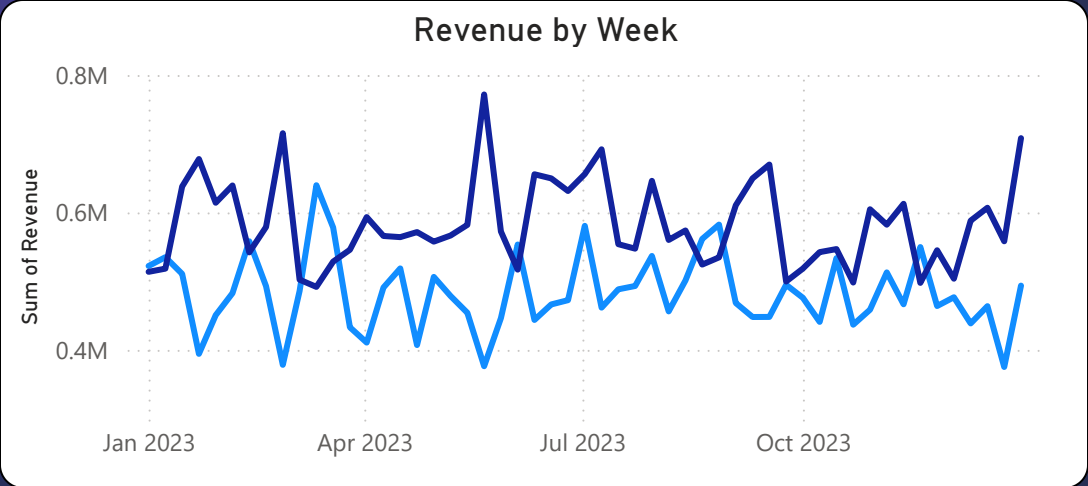


Credit Card Customer Report



week_start_date

All



customer_job	Sum of Revenue	Sum of income	Sum of interest_earned
Blue-collar	7040606	73516911	967751
Businessman	17697472	190350431	2584604
Govt	8335534	90834727	1182231
Retirees	4617448	49619308	641692
Selfemployed	8542826	77659931	1141510
Total	56517011	587599783	7982480

