

SUPER STORE

Central

East

South

West

Sum of Sales and Sum of Profit by State

Sales
1.57M


Profits
175.26K

Quantity
22K

Avg Ship Days
3.93

Monthly sales by Year on Year

Year ● 2019 ● 2020

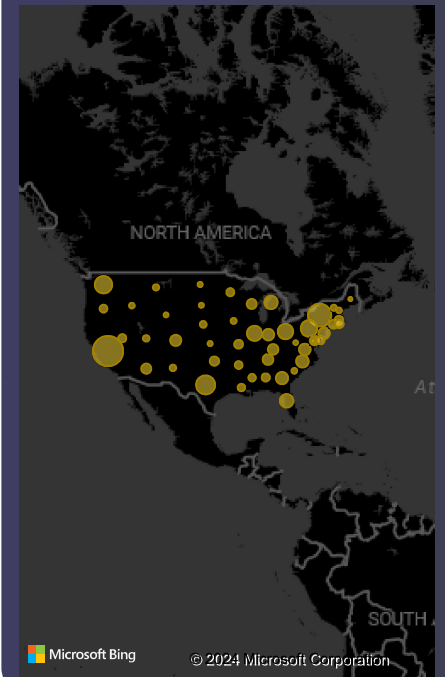



Sales by Category



Monthly sales by Year on Year

Year ● 2019 ● 2020



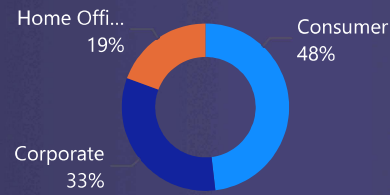
Sales by Ship Mode



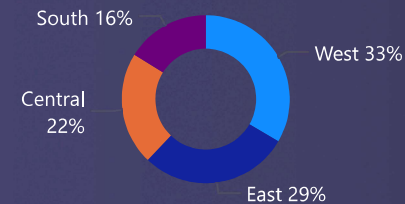
Sales by Sub-Category



Sum of Sales by Segment



Sum of Sales by Region



Sum of Sales by Payment Mode

