



Dashboard

Overview of claims processing performance and statistics.



Total Claims Processed
1,284

[View all claims →](#)



Processing Time Average
18.5 hours

[View processing metrics →](#)



Success Rate
92.7%

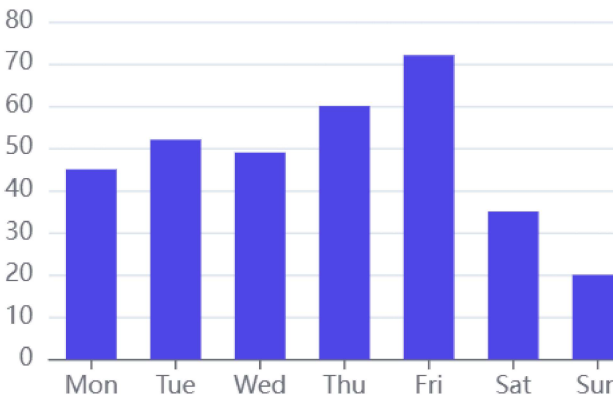
[View success metrics →](#)



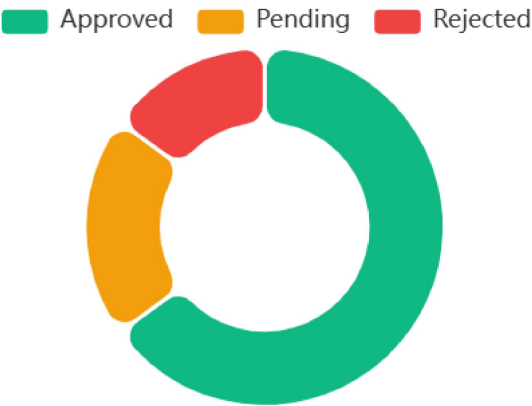
Pending Claims
48

[View pending claims →](#)

Daily Claims Processed

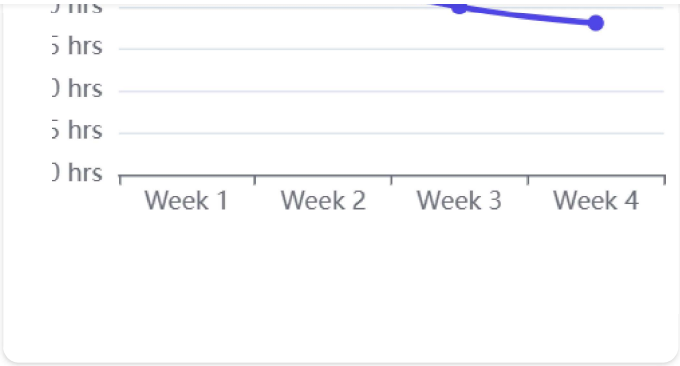


Claims by Status



Processing Time Trend

Designed by Readdy



Claims Management

+ New Claim

Batch Upload

Filter

CLAIM ID	PATIENT	AMOUNT	STATUS
CLM-2025-001	John Smith	\$1250.75	Approved
CLM-2025-002	Emma Davis	\$3450.50	Pending
CLM-2025-003	Robert Johnson	\$780.25	Rejected
CLM-2025-004	Maria Garcia	\$550.00	Approved
CLM-2025-005	James Wilson	\$2100.75	Pending
CLM-2025-006	Linda Brown	\$875.50	Approved
CLM-2025-007	Thomas Lee	\$325.00	Rejected
CLM-2025-008	Susan Miller	\$1150.25	Pending

Showing 1 to 8 of 12 results



No claim selected

Select a claim from the list to view details

System Status



GCP Cloud Run
Operational



Cloud SQL
Operational



API Gateway
Degraded Performance



Security
All Systems Normal

Batch Processing Status

Morning Batch (06:00 AM)	Completed
Afternoon Batch (12:00 PM)	Completed
Evening Batch (06:00 PM)	75% Complete

