

# Europe Bike Sales Dashboard

Total Sales (USD)

 **94.69M**


Total Profit (USD)

 **41.91M**

Profit Margin

 **44.26%**

Quantity Sold

 **1.33M**

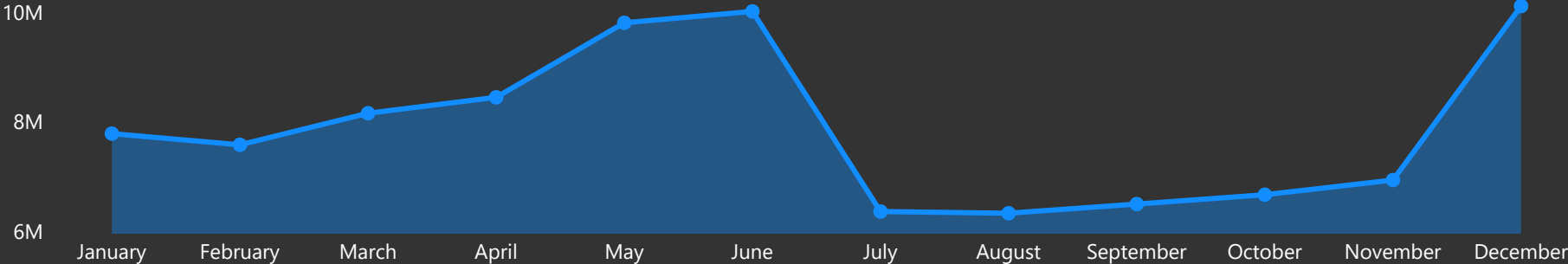
Year

All

Sub Category

All

Sales by month



Sales by customer gender

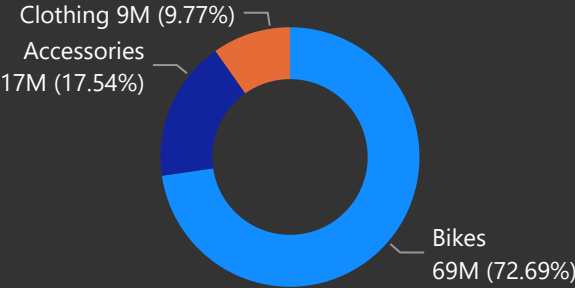
M

48.11M

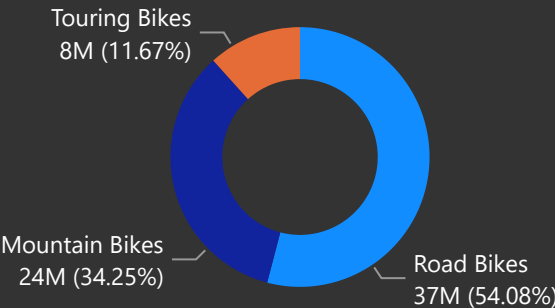
F

46.58M

Sales by category



Sales by type of bike



Sales by country

