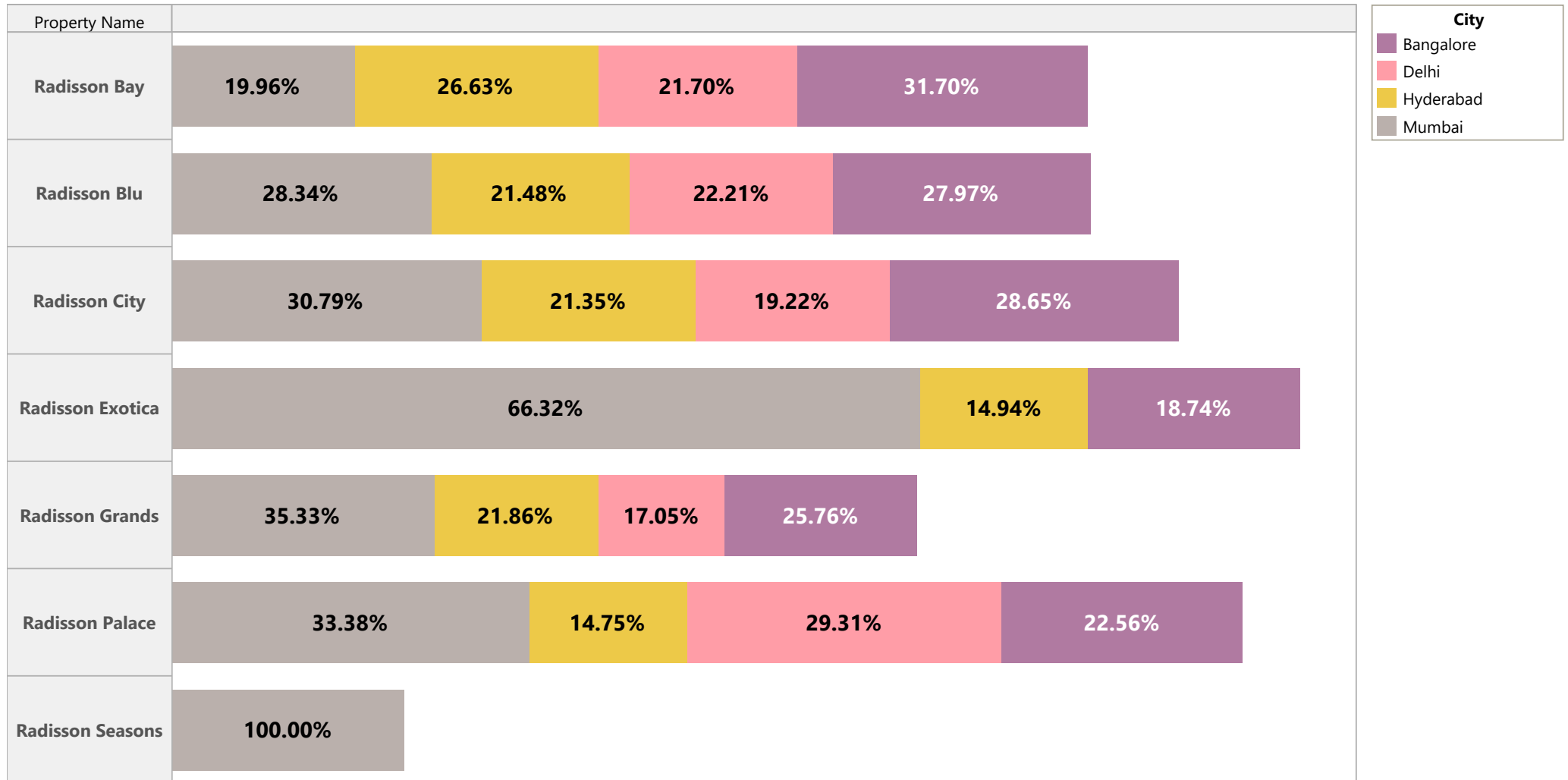
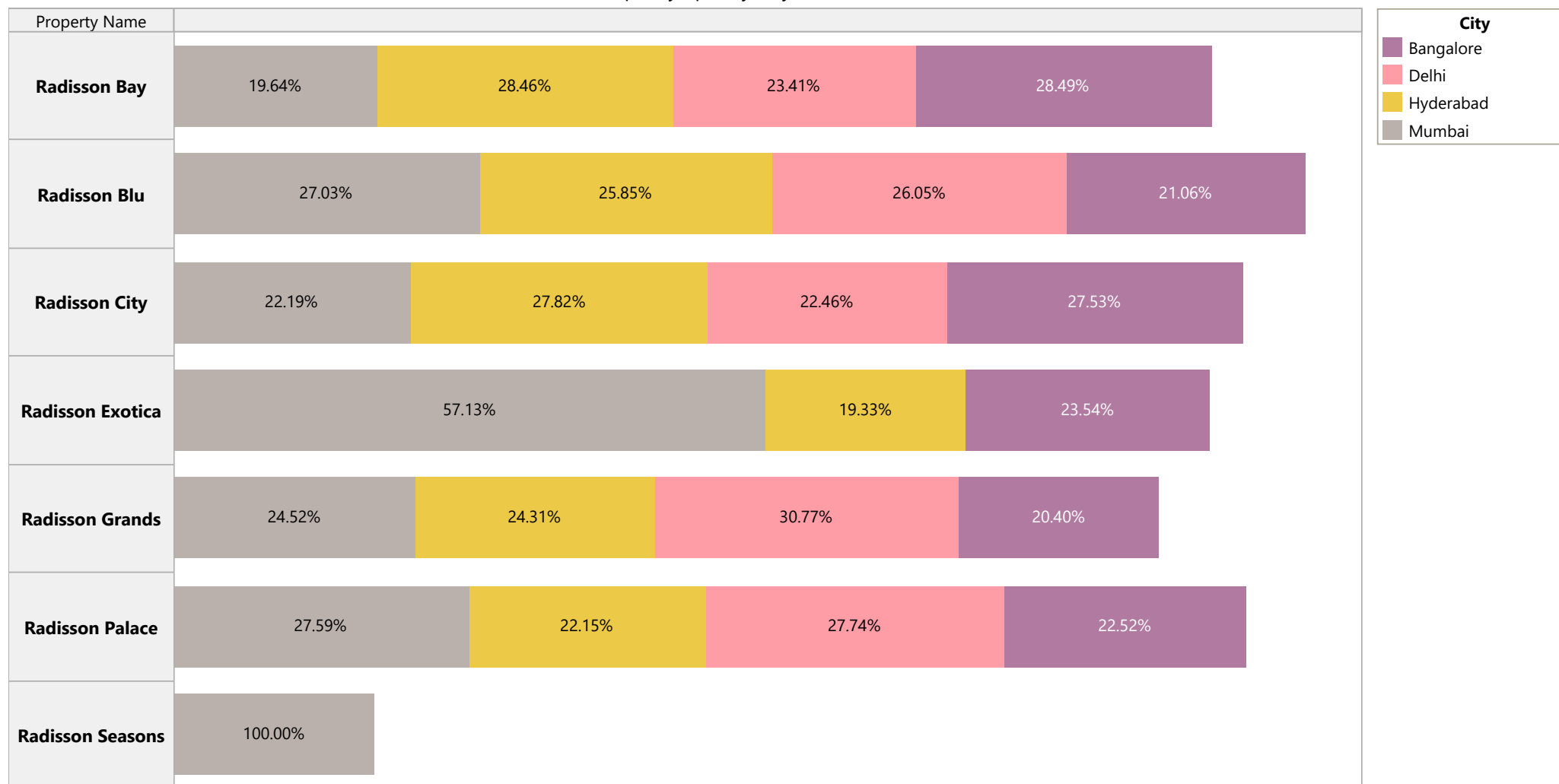


Revenue split by City



Revenue for each Property Name. Color shows details about City. The marks are labeled by % of Total Revenue. The data is filtered on Room Class and Day Type. The Room Class filter keeps Elite, Premium, Presidential and Standard. The Day Type filter keeps weekday and weekend. The view is filtered on City and Property Name. The City filter keeps Bangalore, Delhi, Hyderabad and Mumbai. The Property Name filter keeps 7 of 7 members.

Occupancy Split By City



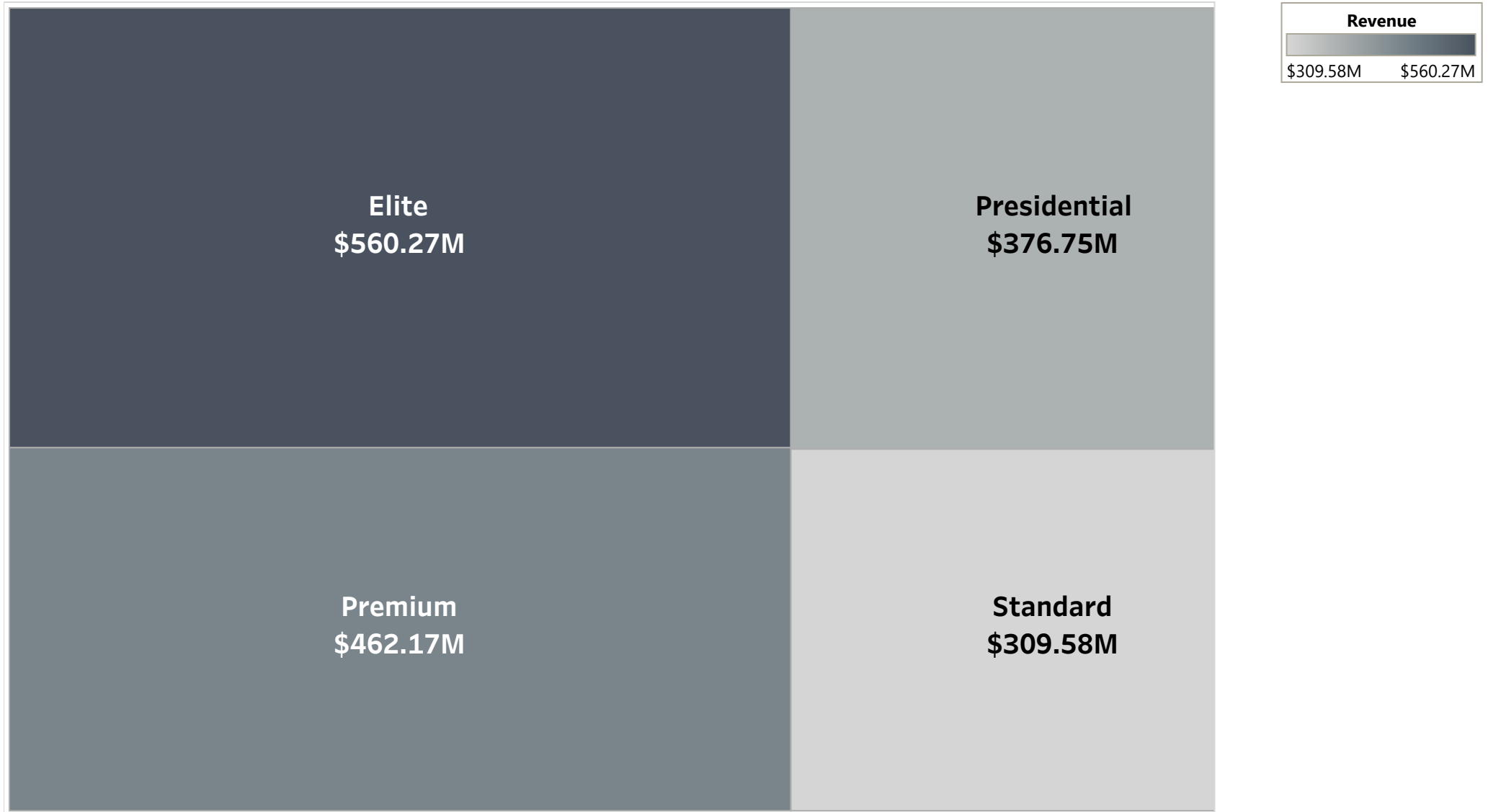
Total Occupancy for each Property Name. Color shows details about City. The marks are labeled by % of Total Total Occupancy. The data is filtered on Room Class, which keeps Elite, Premium, Presidential and Standard. The view is filtered on City and Property Name. The City filter keeps Bangalore, Delhi, Hyderabad and Mumbai. The Property Name filter keeps 7 of 7 members.

Occu
pancy
by
Day
Type




Aver-
age of
Occu-
pancy
for
each
Day
Type.
Color
shows
details
about
Day
Type.
The
marks
are la-
beled
by av-
erage
of Oc-
cupan-
cy. The
data is
filtered
on City,
Prop-
erty
Name
and
Room
Class.
The
City
filter
keeps
Banga-
lore,
Delhi,
Hyder-
abad
and
Mum-
bai.
The
Prop-
erty
Name
filter
keeps 7
of 7
mem-
bers.
The
Room
Class
filter
keeps
Elite,
Premi-
um,
Presi-
dential
and
Stan-
dard.

Revenue by Room Class



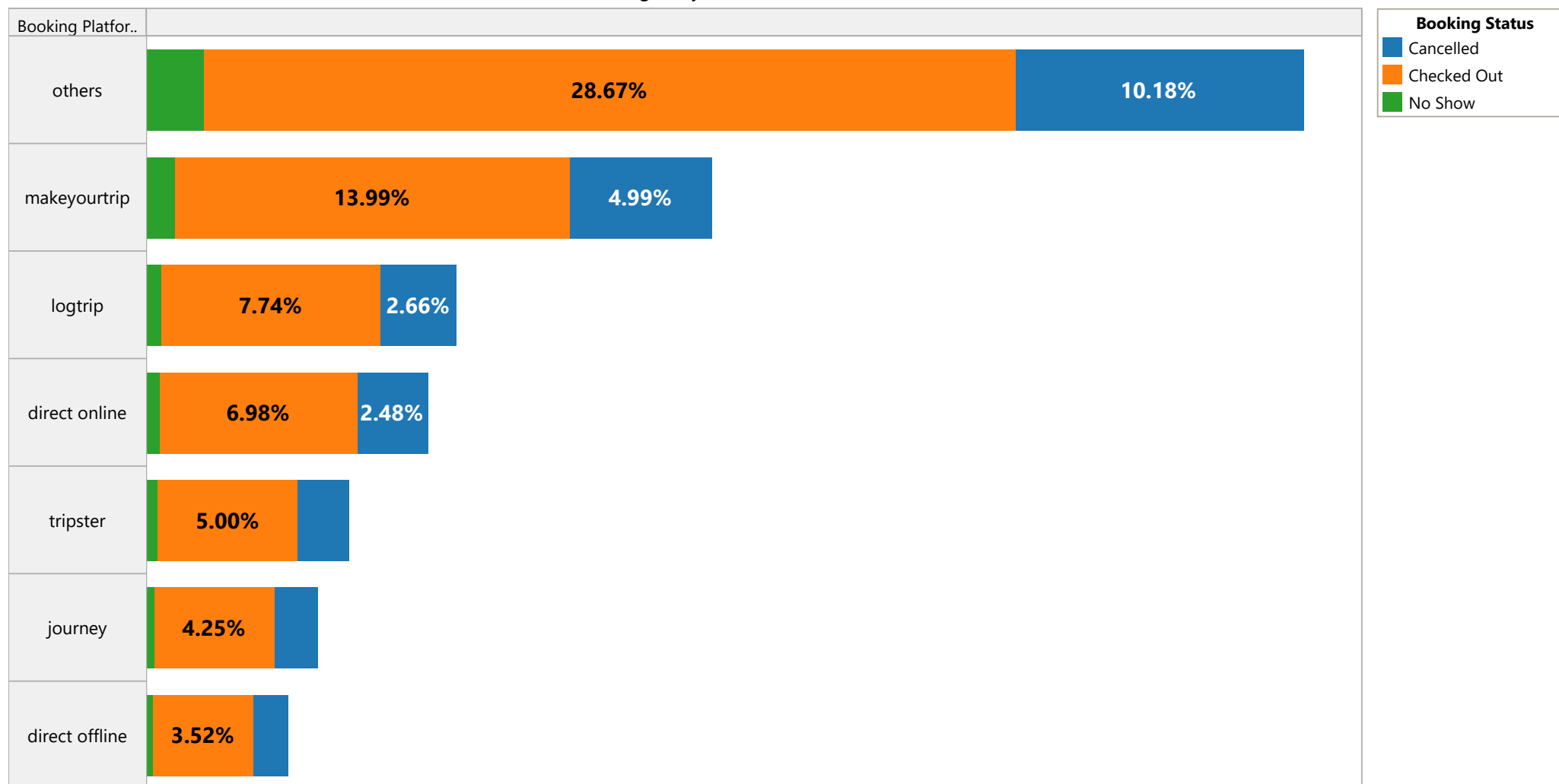
Room Class and Revenue. Color shows Revenue. Size shows Revenue. The marks are labeled by Room Class and Revenue. The data is filtered on City and Property Name. The City filter keeps Bangalore, Delhi, Hyderabad and Mumbai. The Property Name filter keeps 7 of 7 members. The view is filtered on Room Class, which keeps Elite, Premium, Presidential and Standard.

Revenue by Room Class



Room Class and Revenue. Color shows Revenue. Size shows Revenue. The marks are labeled by Room Class and Revenue. The data is filtered on City and Property Name. The City filter keeps Bangalore, Delhi, Hyderabad and Mumbai. The Property Name filter keeps 7 of 7 members. The view is filtered on Room Class, which keeps Elite, Premium, Presidential and Standard.

Booking % by Platforms



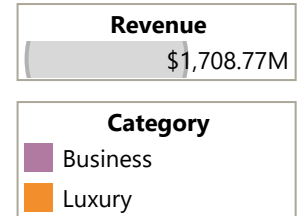
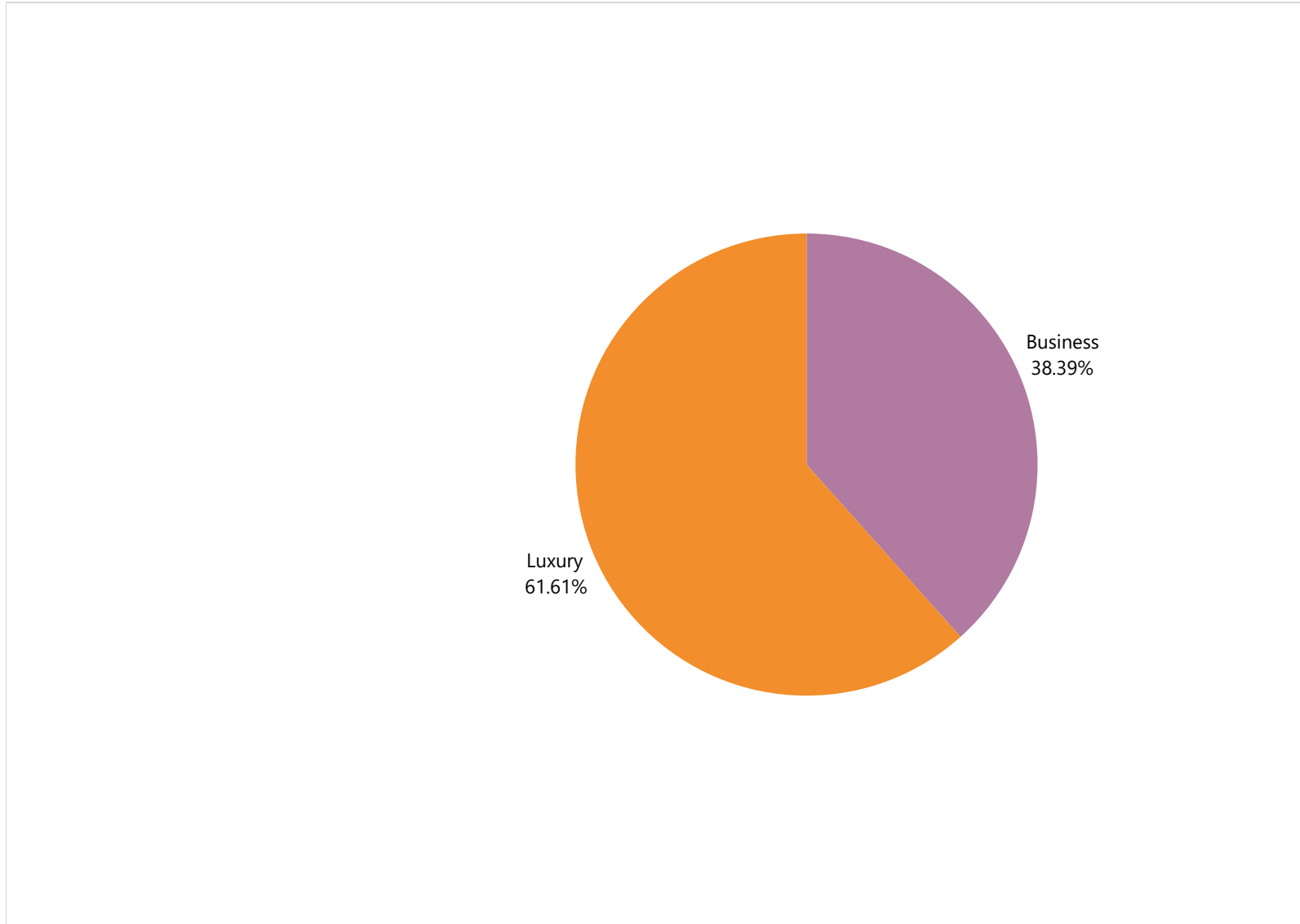
Distinct count of Booking Id for each Booking Platform. Color shows details about Booking Status. The marks are labeled by % of Total Distinct count of Booking Id. The data is filtered on City, Property Name and Room Class. The City filter keeps Bangalore, Delhi, Hyderabad and Mumbai. The Property Name filter keeps 7 of 7 members. The Room Class filter keeps Elite, Premium, Presidential and Standard.

Property By Key Metrics

Property Name	Property I..	Revenue	Capacity	Successful Bookings	Occupancy %	Cancelled Bookings %
Radisson Bay	16562	\$56,437,570.00	9,016	4,820	53.46%	25.27%
	17562	\$51,914,158.00	7,636	3,424	44.84%	25.44%
	18562	\$69,255,910.00	11,132	7,333	65.87%	24.70%
	19562	\$82,443,540.00	8,832	5,812	65.81%	24.33%
Radisson Blu	16561	\$57,933,400.00	6,716	4,418	65.78%	25.51%
	17561	\$73,918,312.00	7,820	5,183	66.28%	24.52%
	18561	\$56,040,450.00	9,844	6,458	65.60%	24.17%
	19561	\$72,963,360.00	10,764	5,736	53.29%	24.65%
Radisson City	16560	\$54,932,178.00	8,740	4,693	53.70%	24.12%
	17560	\$87,996,216.00	11,316	6,013	53.14%	25.06%
	18560	\$61,007,200.00	10,028	6,638	66.19%	24.03%
	19560	\$81,876,345.00	9,108	5,979	65.65%	26.38%
Radisson Exotica	16559	\$118,448,418.00	11,132	7,338	65.92%	24.61%
	17559	\$93,996,570.00	9,292	6,142	66.10%	24.01%
	18559	\$47,844,020.00	11,776	5,256	44.63%	24.35%
	19559	\$60,023,460.00	8,740	4,705	53.83%	24.48%
Radisson Grands	16558	\$36,061,172.00	4,784	3,153	65.91%	25.06%
	17558	\$74,730,742.00	9,384	5,036	53.67%	25.66%
	18558	\$46,246,510.00	8,372	4,475	53.45%	24.98%
	19558	\$54,494,340.00	9,844	4,371	44.40%	24.55%
Radisson Palace	16563	\$89,135,998.00	10,764	7,147	66.40%	25.26%
	17563	\$101,511,080.00	9,568	6,337	66.23%	24.38%
	18563	\$44,838,780.00	8,924	4,728	52.98%	25.95%
	19563	\$68,596,005.00	10,120	5,413	53.49%	25.35%
Radisson Seasons	17564	\$66,125,495.00	8,924	3,982	44.62%	24.79%


Blank broken down by Property Name, Property Id (Hotels), Revenue, sum of Capacity, sum of Successful Bookings, Occupancy % and Cancelled Bookings %. The data is filtered on City and Room Class. The City filter keeps Bangalore, Delhi, Hyderabad and Mumbai. The Room Class filter keeps Elite, Premium, Presidential and Standard. The view is filtered on Property Name, which keeps 7 of 7 members.

Revenue Contribution % by Category



Category and % of Total Revenue. Color shows details about Category. Size shows Revenue. The marks are labeled by Category and % of Total Revenue. The data is filtered on City, Property Name and Room Class. The City filter keeps Bangalore, Delhi, Hyderabad and Mumbai. The Property Name filter keeps 7 of 7 members. The Room Class filter keeps Elite, Premium, Presidential and Standard.

Revenue Contribution % by Category



Revenue
\$1,708.77M

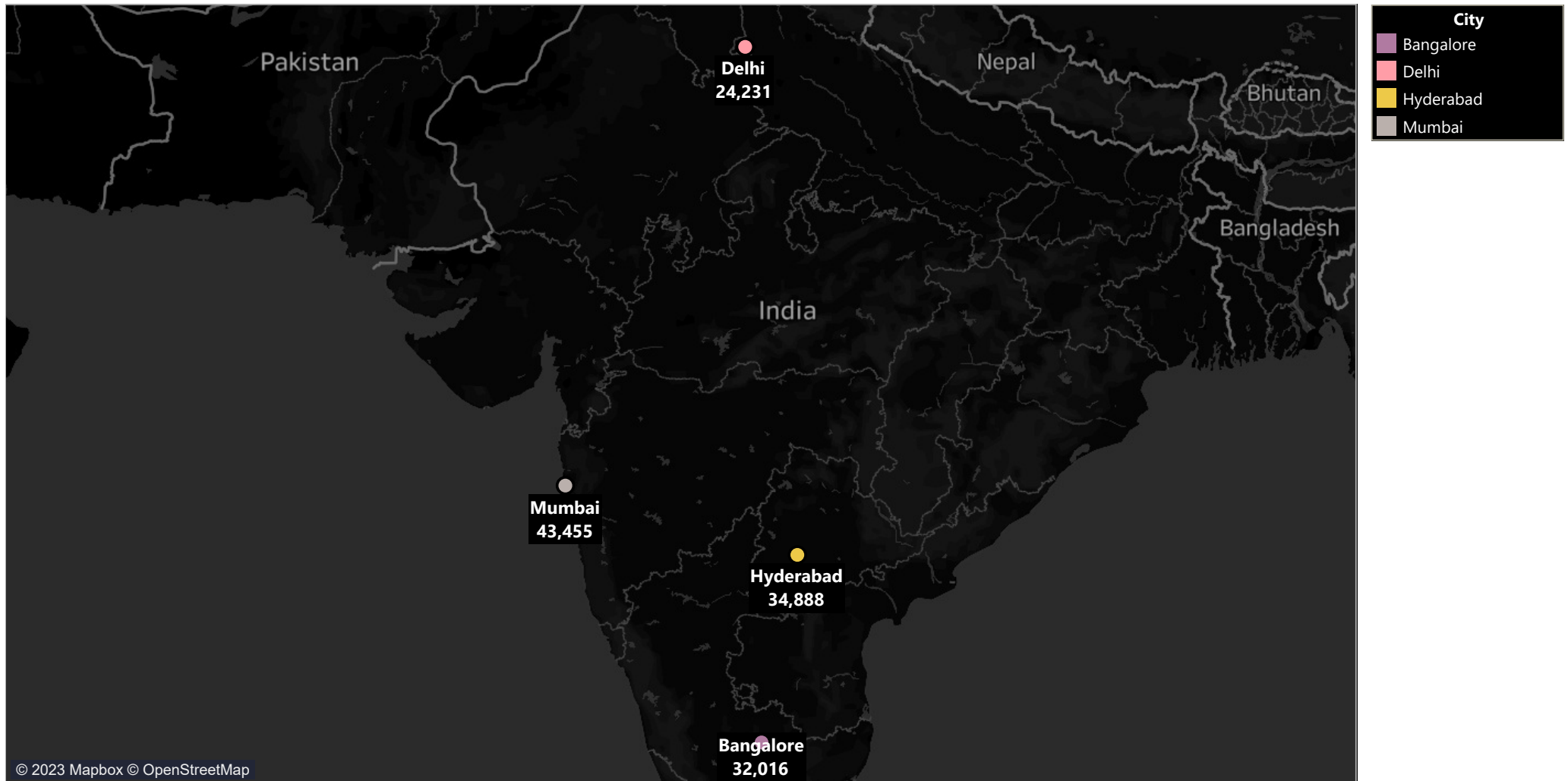
Category

Business

Luxury

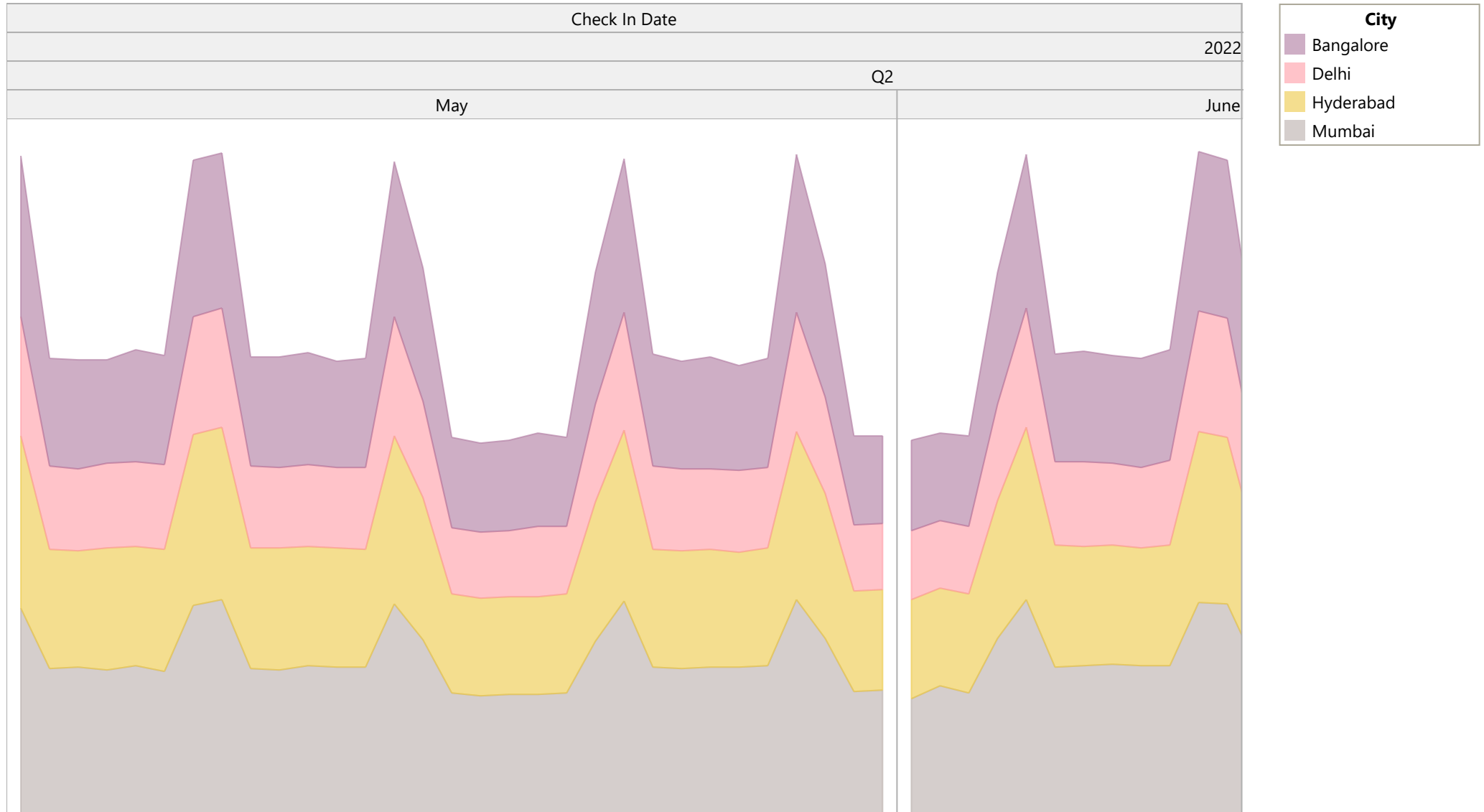
Category and % of Total Revenue. Color shows details about Category. Size shows Revenue. The marks are labeled by Category and % of Total Revenue. The data is filtered on City, Property Name and Room Class. The City filter keeps Bangalore, Delhi, Hyderabad and Mumbai. The Property Name filter keeps 7 of 7 members. The Room Class filter keeps Elite, Premium, Presidential and Standard.

Successful bookings by city



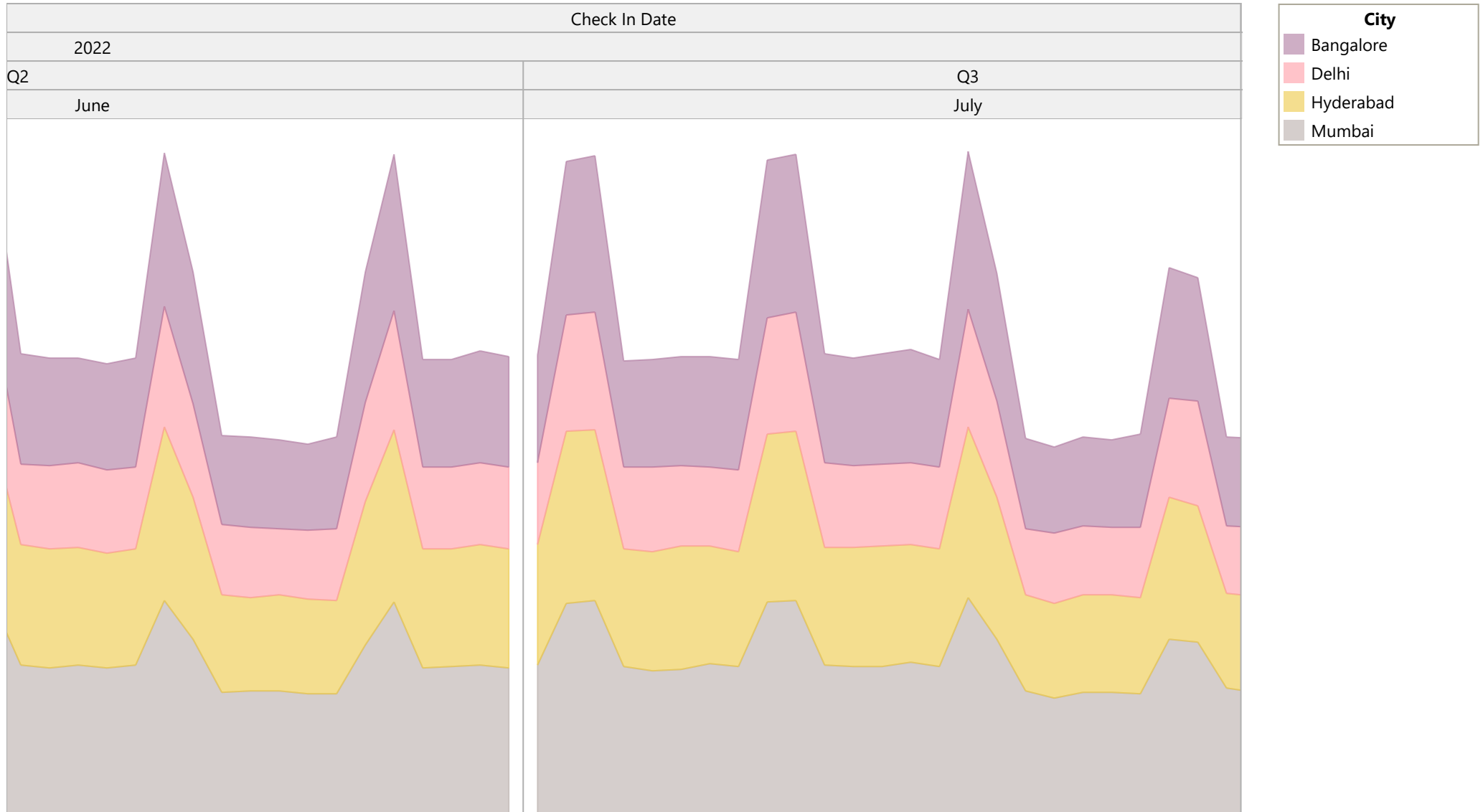
Map based on Longitude (generated) and Latitude (generated). Color shows details about City. The marks are labeled by sum of Successful Bookings and City. Details are shown for City. The data is filtered on Property Name and Room Class. The Property Name filter keeps 7 of 7 members. The Room Class filter keeps Elite, Premium, Presidential and Standard. The view is filtered on City, which keeps Bangalore, Delhi, Hyderabad and Mumbai.

Successful Booking datewise




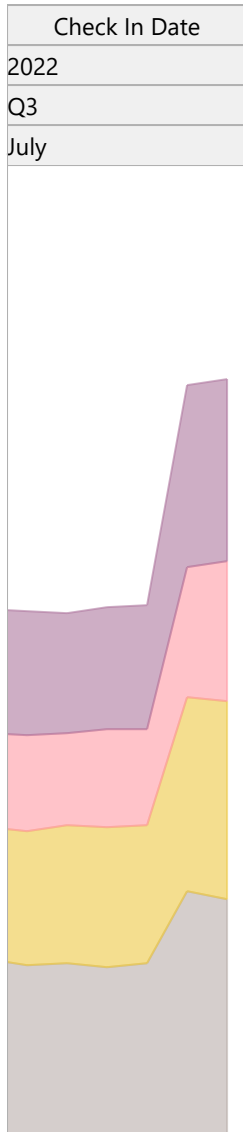
Sum of Successful Bookings for each Check In Date Day broken down by Check In Date Year, Check In Date Quarter and Check In Date Month. Color shows details about City. The data is filtered on Property Name and Room Class. The Property Name filter keeps 7 of 7 members. The Room Class filter keeps Elite, Premium, Presidential and Standard. The view is filtered on City, which keeps Bangalore, Delhi, Hyderabad and Mumbai.

Successful Booking datewise



Sum of Successful Bookings for each Check In Date Day broken down by Check In Date Year, Check In Date Quarter and Check In Date Month. Color shows details about City. The data is filtered on Property Name and Room Class. The Property Name filter keeps 7 of 7 members. The Room Class filter keeps Elite, Premium, Presidential and Standard. The view is filtered on City, which keeps Bangalore, Delhi, Hyderabad and Mumbai.

Successful Booking datewise



Sum of Successful Bookings for each Check In Date Day broken down by Check In Date Year, Check In Date Quarter and Check In Date Month. Color shows details about City. The data is filtered on Property Name and Room Class. The Property Name filter keeps 7 of 7 members. The Room Class filter keeps Elite, Premium, Presidential and Standard. The view is filtered on City, which keeps Bangalore, Delhi, Hyderabad and Mumbai.

Total Revenue for the Hotels

\$1,708.77M


Revenue. The data is filtered on City, Property Name and Room Class. The City filter keeps Bangalore, Delhi, Hyderabad and Mumbai. The Property Name filter keeps 7 of 7 members. The Room Class filter keeps Elite, Premium, Presidential and Standard.

Successful Bookings

134.59K

Sum of Successful Bookings. The data is filtered on City, Property Name, Room Class and Day Type. The City filter keeps Bangalore, Delhi, Hyderabad and Mumbai. The Property Name filter keeps 7 of 7 members. The Room Class filter keeps Elite, Premium, Presidential and Standard. The Day Type filter keeps weekday and weekend.

Successful Bookings



Sum of Successful Bookings. The data is filtered on City, Property Name, Room Class and Day Type. The City filter keeps Bangalore, Delhi, Hyderabad and Mumbai. The Property Name filter keeps 7 of 7 members. The Room Class filter keeps Elite, Premium, Presidential and Standard. The Day Type filter keeps weekday and weekend.

Occupancy in percentage

51.34%

Occupancy %. The data is filtered on City, Property Name, Room Class and Day Type. The City filter keeps Bangalore, Delhi, Hyderabad and Mumbai. The Property Name filter keeps 7 of 7 members. The Room Class filter keeps Elite, Premium, Presidential and Standard. The Day Type filter keeps weekday.