



**K4 CSF3133 REKA BENTUK ANTARA MUKA BERASASKAN WEB**

**SEM 3**

**LAB REPORT 8**

PREPARED FOR:

**ASSOC. PROF. TS. DR. WAN NURAL JWAHIR**

LAB ASSISTANT:

**MADAM WAN FATIN FATIHAH**

PREPARED BY:

**NUR ADLYNN SYAKIRAH BINTI NOR KHAIRUL ANUAR**

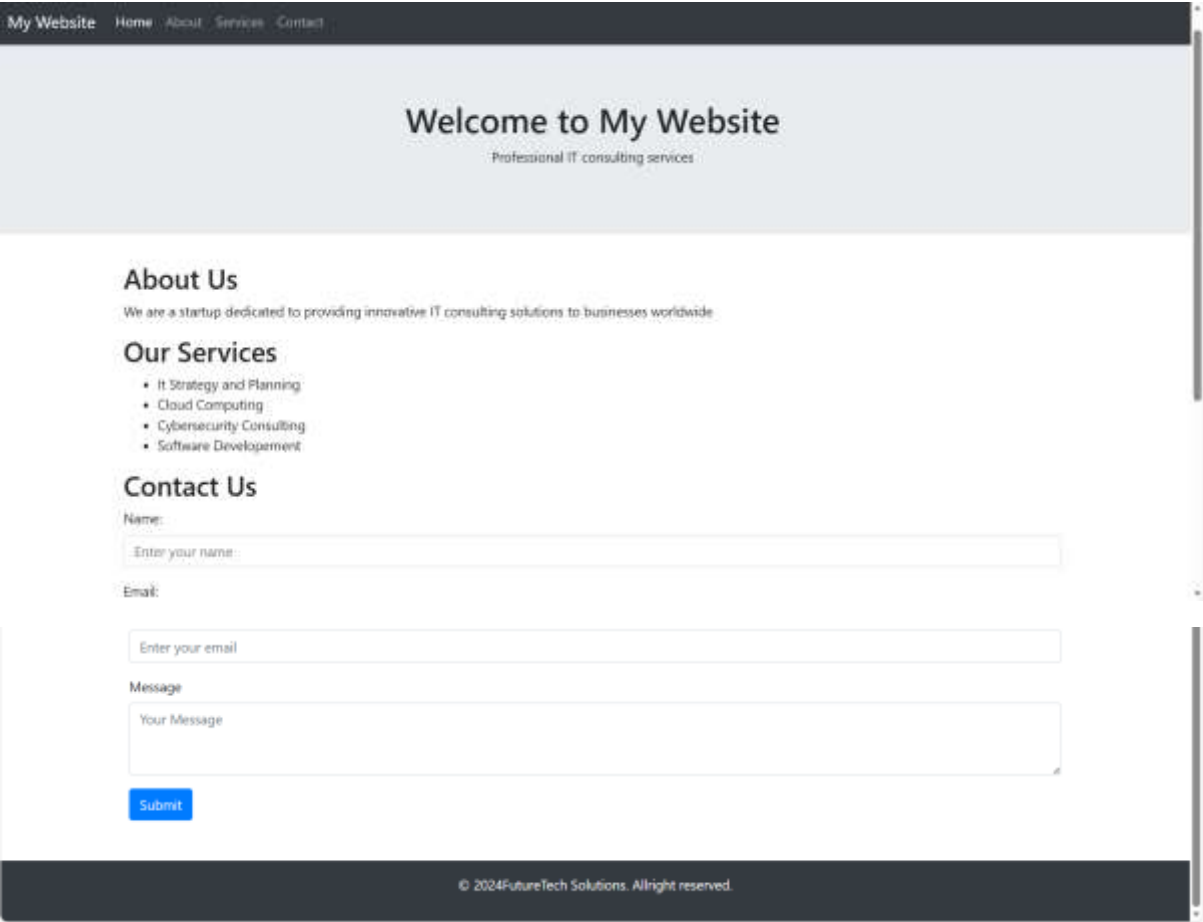
NO. MATRIC:

**S76245**

SUBMIT BY:

**25 DECEMBER 2025**

## 8.3 Create First Web Page with Bootstrap



## 8.5 Bootstrap Text

### 8.5.1 Headings

Heading 1

Heading 2

Heading 3

Heading 4

Heading 5

Heading 6

### 8.5.2 Display Heading

Display 1

Display 2

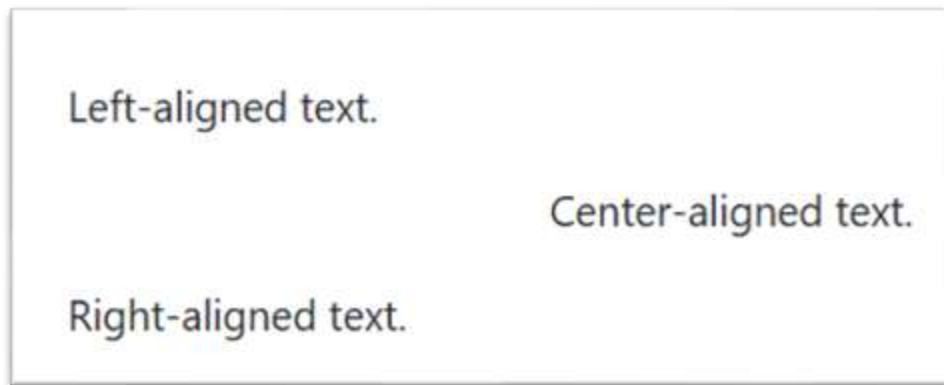
Display 3

Display 4

Display 5

Display 6

### 8.5.3 Inline Text Elements



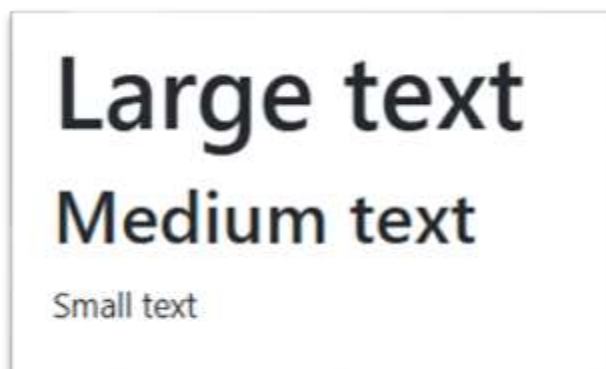
### 8.5.4 Text Color and Background



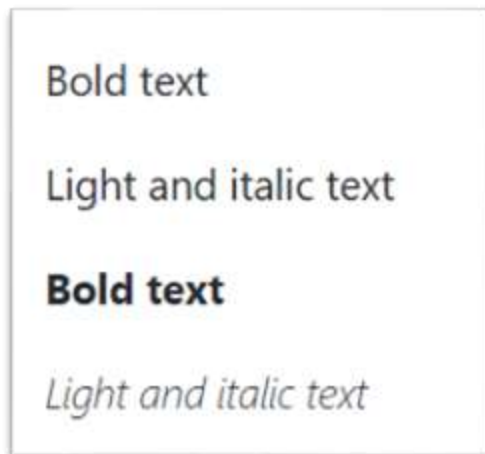
### 8.5.5 Text Wrapping and Overflow



### 8.5.6 Font size



### 8.5.7 Font Weight and style



### 8.5.8 Line Height

### 8.5.9 Lists



### Inline List:



## 8.6 Bootstrap CSS Forms

### 8.6.1 Basic Form Structure

Email address

Password

### 8.6.2 Form Layouts

Email

Password

### 8.6.3 Inline Forms

### 8.6.4 Forms Controls

Example Textarea

### 8.6.5 Select Menus

Select Example

Option 1

Option 1

Option 2

Option 3

### 8.6.6 Form Validation

Username

Correct Input

✓

Looks good !

Password

!

Please choose a stronger password.

Submit

### 8.6.7 Checkboxes and Radios

☒ Check me out

☐ Option 1

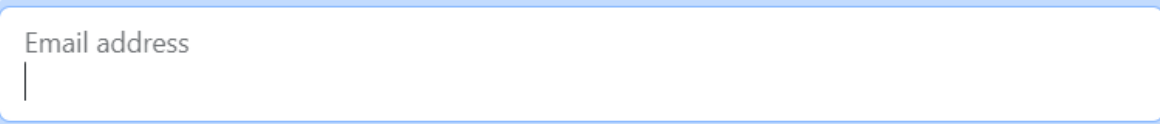
☒ Option 2

### 8.6.8 Input Groups

@

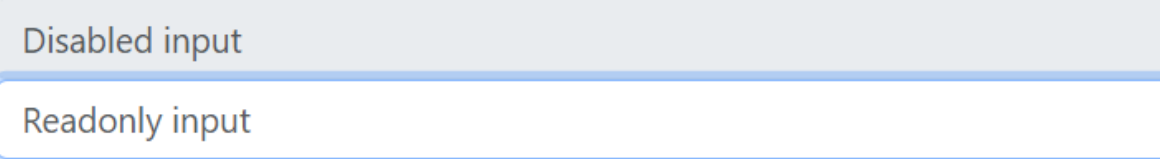
Username

### 8.6.9 Floating Labels



Email address

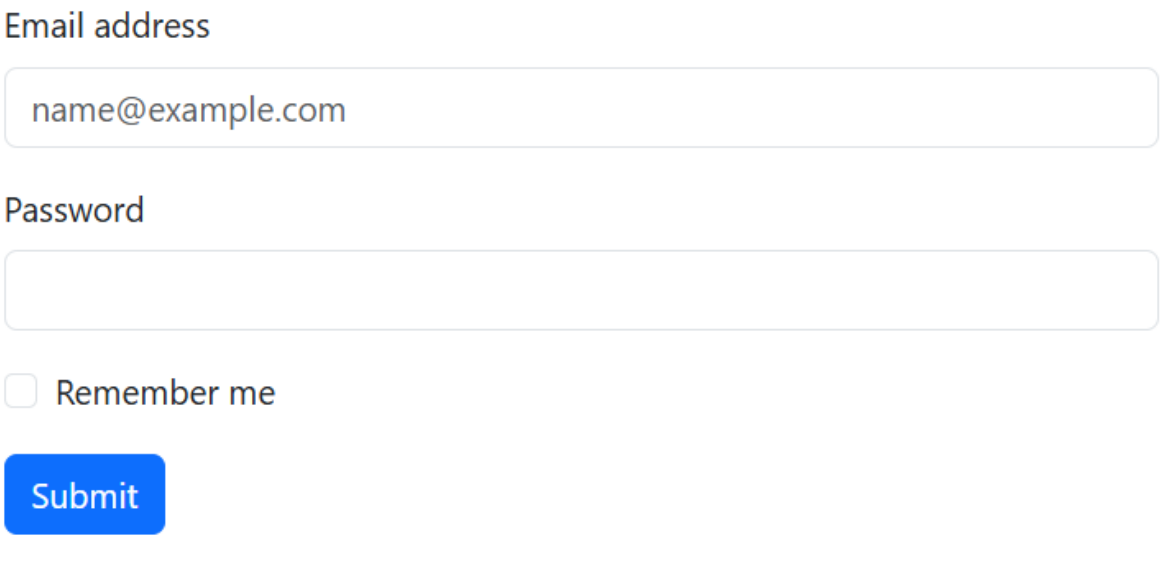
### 8.6.10 Disabled and Readonly Inputs



Disabled input

Readonly input

### 8.6.11 Example Forms



Email address

name@example.com

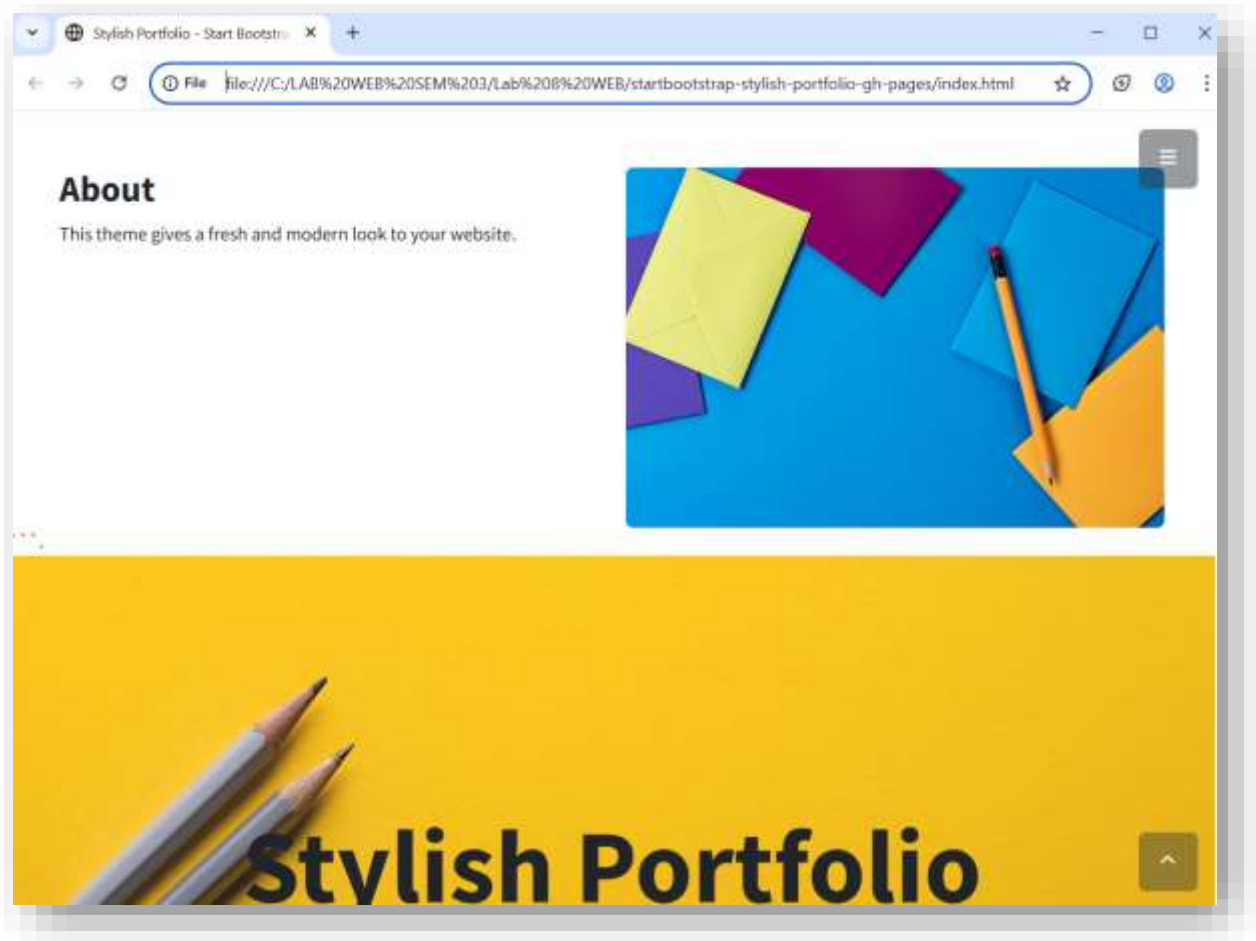
Password

☐ Remember me

Submit



## 8.7 Using Bootstrap Theme



## Lab Exercise 8

