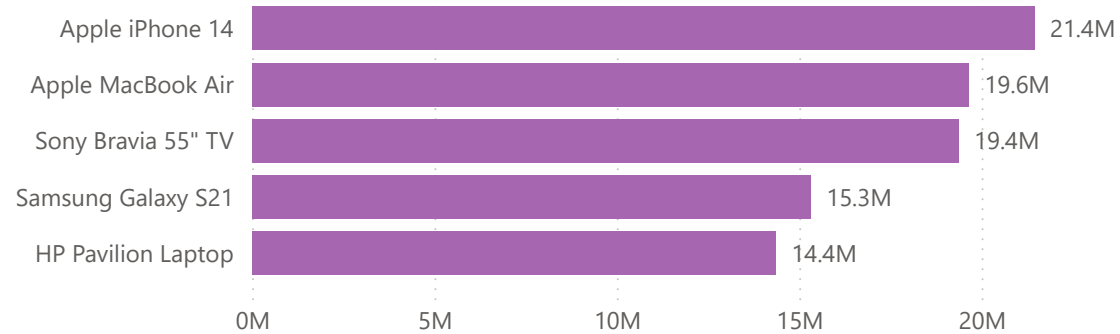
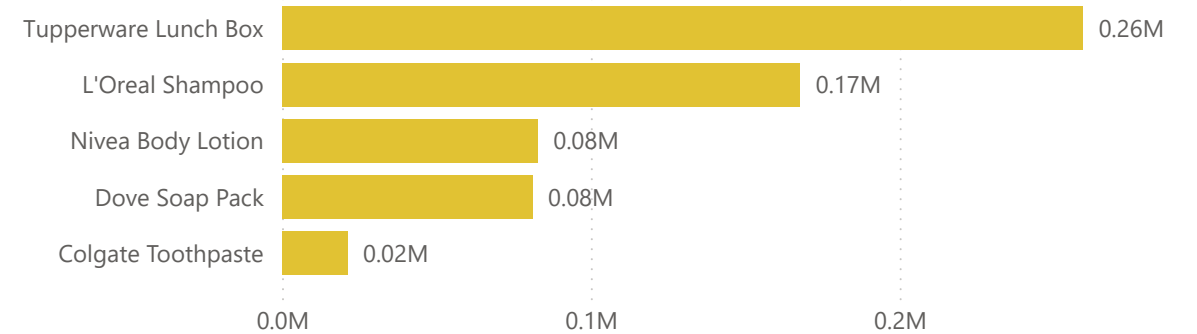


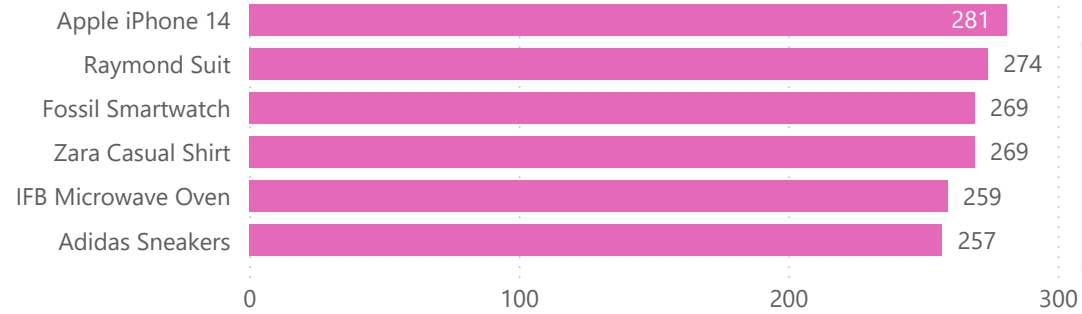
**Top 5 Products by Sales**



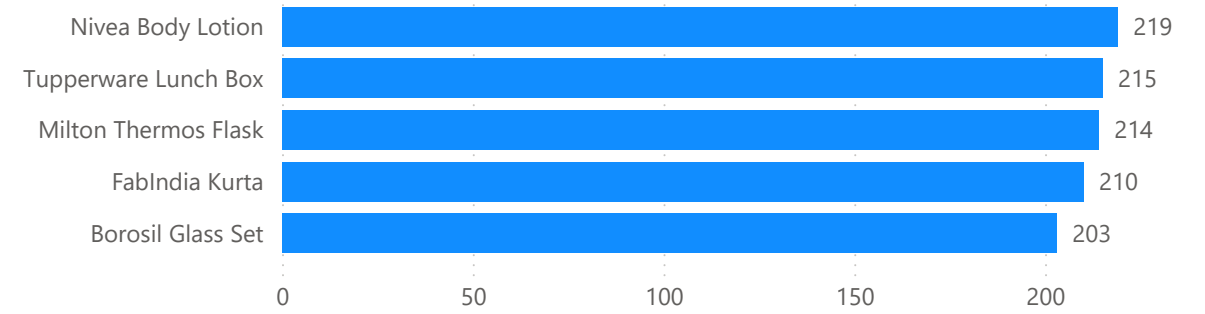
**Bottom 5 Products by Sales**



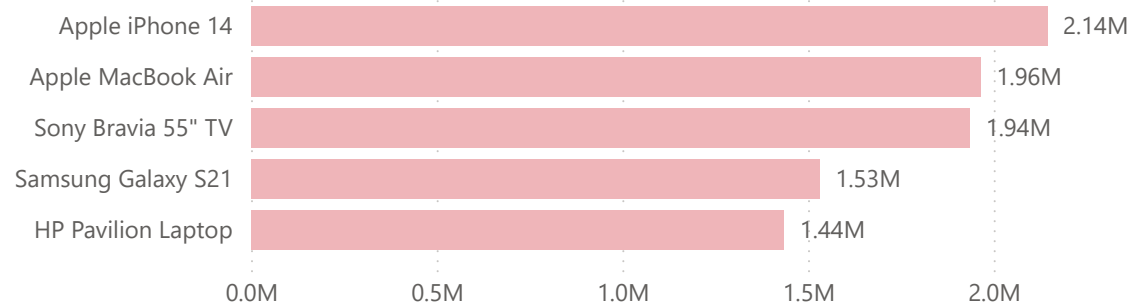
**Top 5 Products by Quantity**



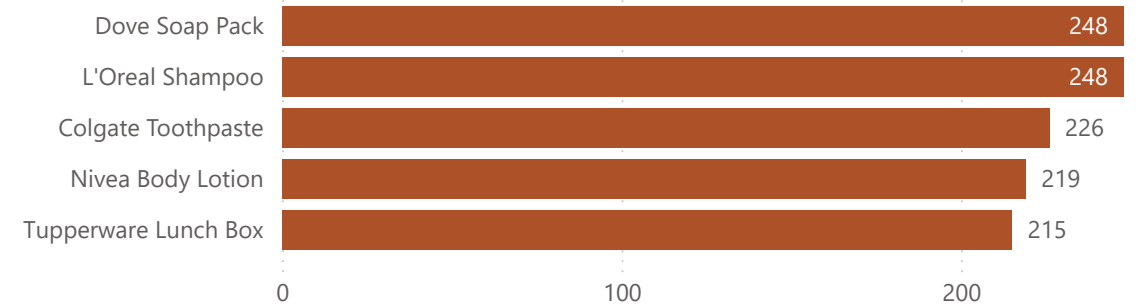
**Bottom 5 Products by Quantity**



**Top 5 Products by Profit**



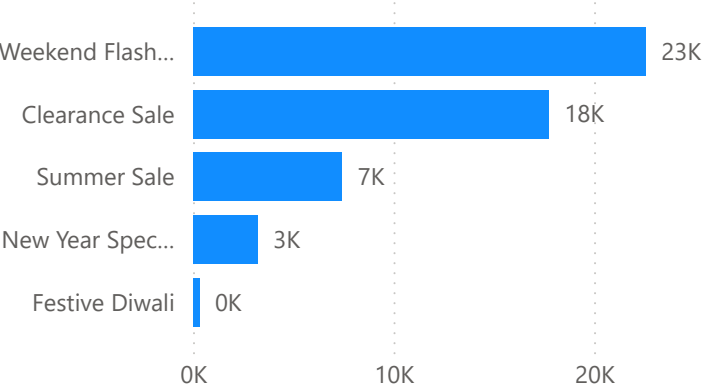
**Bottom 5 Products by Quantity**



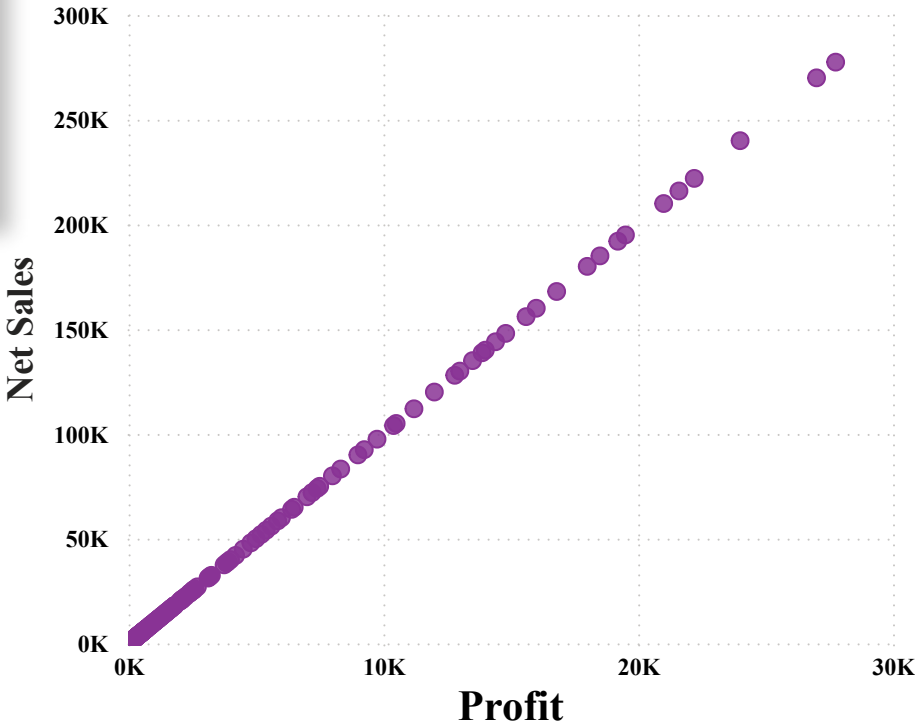
Net Sales by City



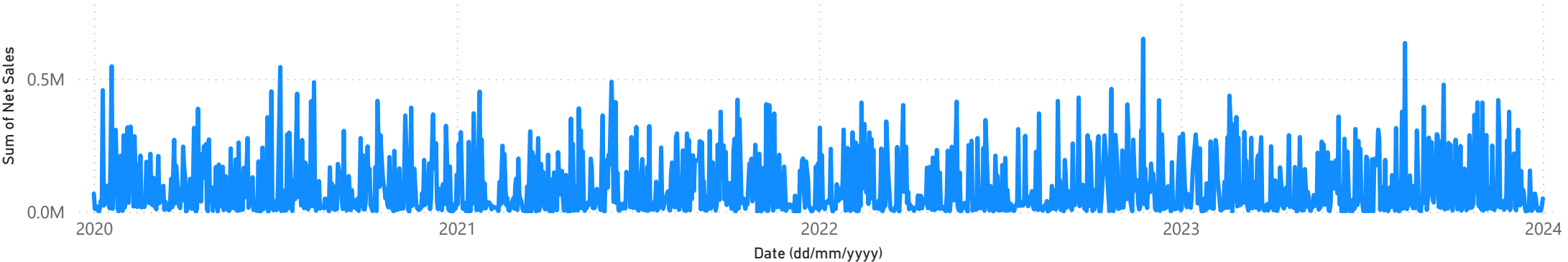
Average of Discount by Promotion Name

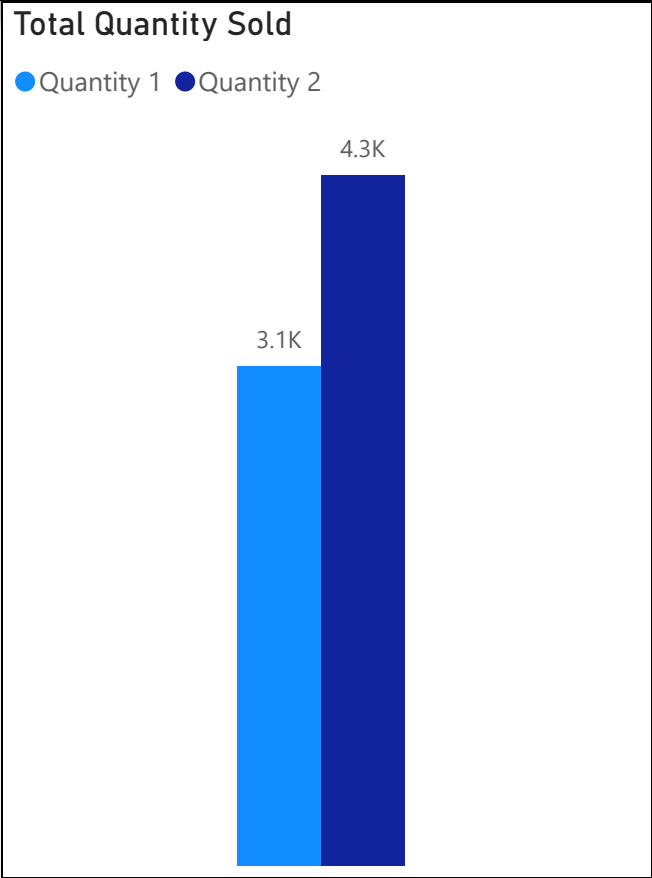
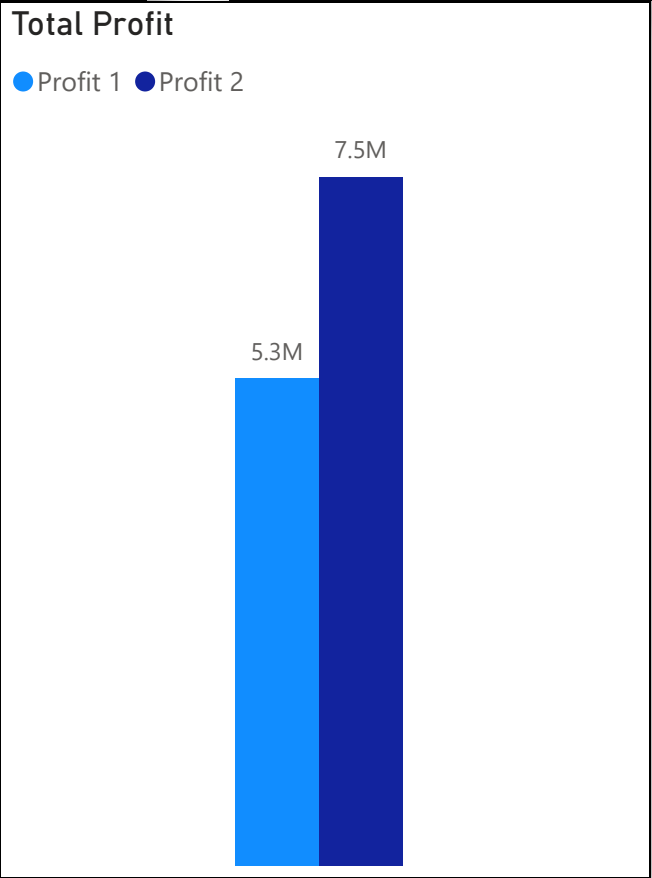
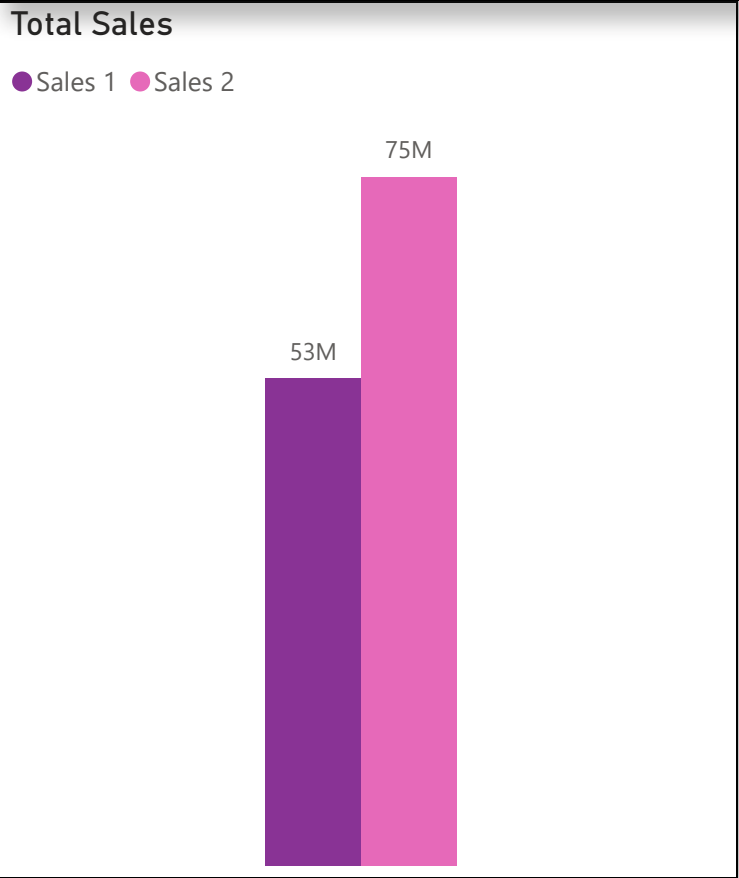
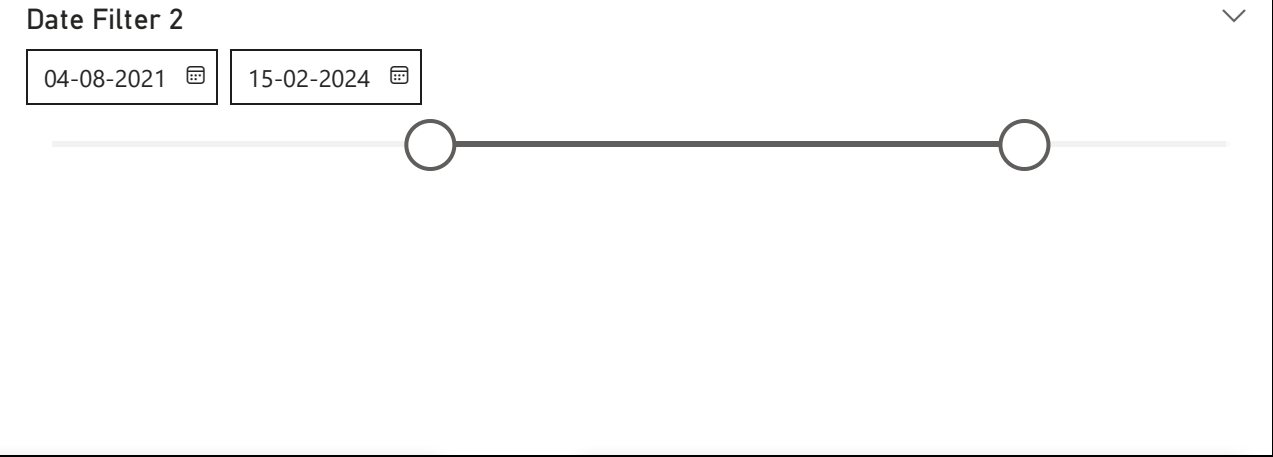
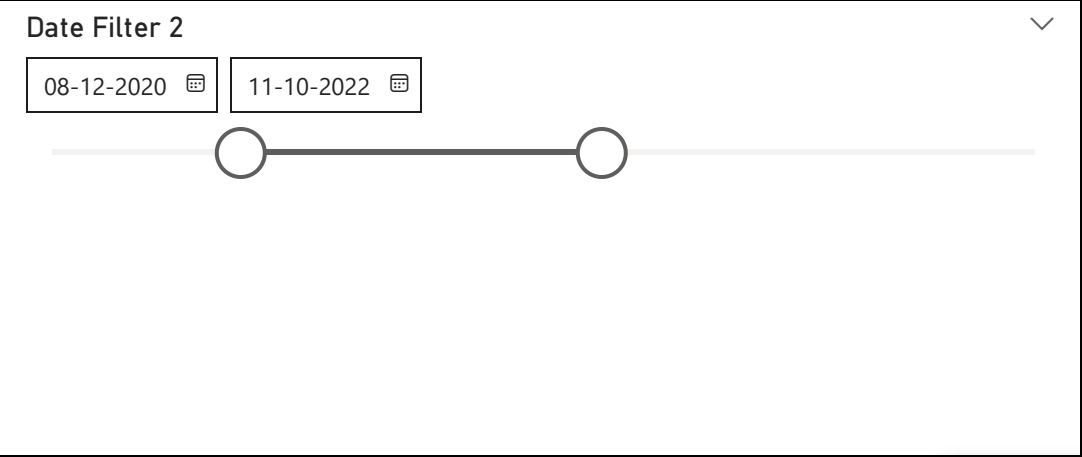









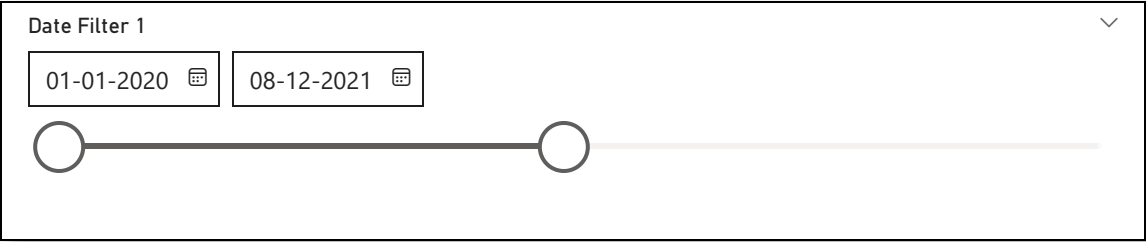
Profit vs Net Sales



Sum of Net Sales by Date (dd/mm/yyyy)







Date

All

Customer Name

All

Product Name

American Tourister Suitcase

Promotion Name

All

CustomerID	Order ID	Product ID	PromotionID	Date (dd/mm/yyyy)	Discount	Discount Percentage	Net Sales	Price Per Unit	Profit	Total Sales	Units Sold
1	1444	P025	0	15 July 2021	0.00	0	8,999.00	8999	899.90	8999	
1	1916	P025	0	25 January 2022	0.00	0	26,997.00	8999	2,699.70	26997	
10	2093	P025	PR001	24 April 2023	5,399.40	20	21,597.60	8999	2,159.76	26997	
10	304	P025	0	12 September 2023	0.00	0	17,998.00	8999	1,799.80	17998	
11	1495	P025	0	03 December 2020	0.00	0	26,997.00	8999	2,699.70	26997	
12	2609	P025	0	21 February 2020	0.00	0	17,998.00	8999	1,799.80	17998	
12	1579	P025	0	17 October 2020	0.00	0	8,999.00	8999	899.90	8999	
12	880	P025	0	18 December 2021	0.00	0	8,999.00	8999	899.90	8999	
12	941	P025	0	30 January 2023	0.00	0	26,997.00	8999	2,699.70	26997	
12	1076	P025	0	28 September 2023	0.00	0	17,998.00	8999	1,799.80	17998	
13	3446	P025	0	02 August 2021	0.00	0	17,998.00	8999	1,799.80	17998	
13	3111	P025	0	20 February 2022	0.00	0	17,998.00	8999	1,799.80	17998	
14	36	P025	0	18 September 2020	0.00	0	17,998.00	8999	1,799.80	17998	
14	1171	P025	PR001	01 May 2021	1,799.80	20	7,199.20	8999	719.92	8999	
15	2222	P025	0	23 November 2021	0.00	0	8,999.00	8999	899.90	8999	
16	115	P025	PR001	09 April 2020	1,799.80	20	7,199.20	8999	719.92	8999	
17	1966	P025	0	14 August 2021	0.00	0	26,997.00	8999	2,699.70	26997	
18	1752	P025	0	07 March 2020	0.00	0	8,999.00	8999	899.90	8999	
18	2108	P025	0	02 December 2021	0.00	0	8,999.00	8999	899.90	8999	