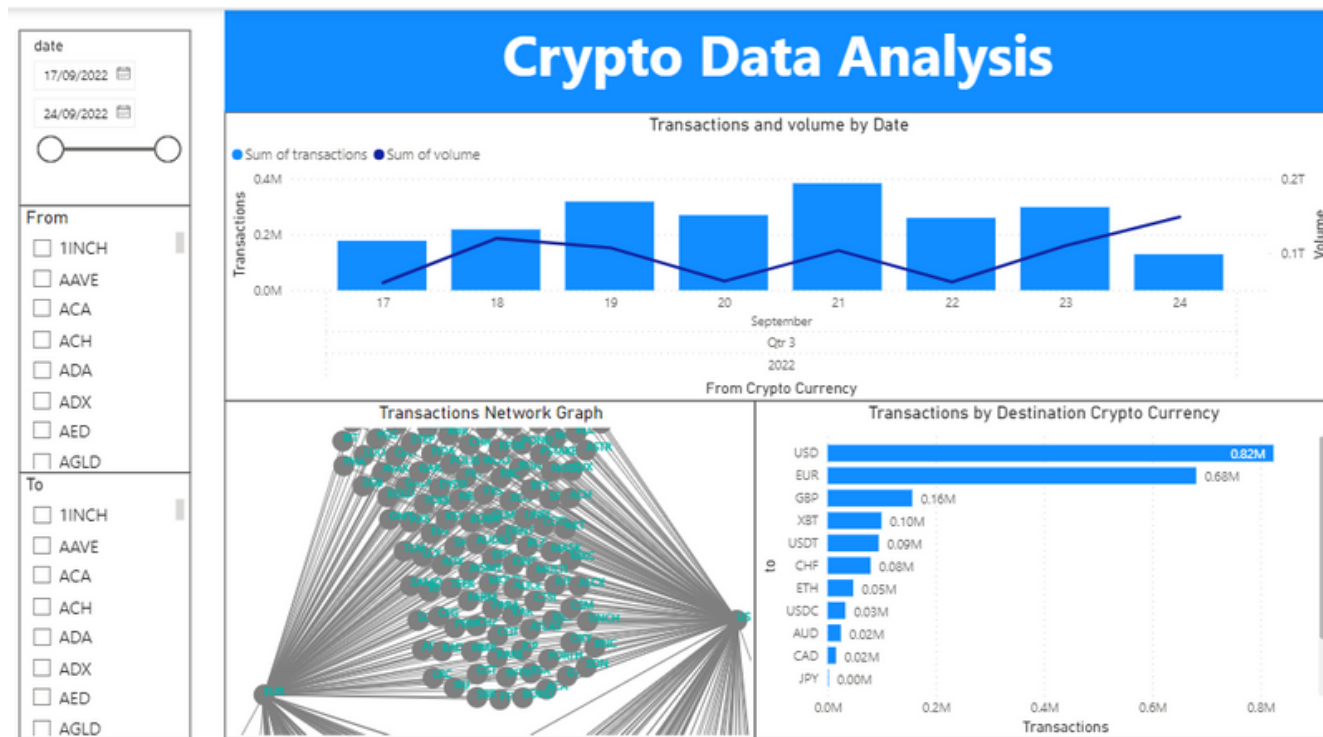


# Crypto Data Analysis

A DATA VISUALIZATION GITHUB PROJECT

## Power BI visualization




[GITHUB.COM/ADRIANRODRIGUEZ-IO](https://github.com/adrianrodriguez-io)

# Crypto Data Analysis

A DATA VISUALIZATION GITHUB PROJECT

## Graph visualization (v1)



# Crypto Data Analysis

A DATA VISUALIZATION GITHUB PROJECT

## Datasets

### Vertices.csv

currency	indexvertex
1INCH	1
AAVE	2
ACA	3

### CurrencyPairs.csv

altname	wsname	indexofslash	from	to	quote	indexvertexf	indexvertext
1INCHEUR	1INCH/EUR	5	1INCH	EUR	ZEUR	1	68
1INCHUSD	1INCH/USD	5	1INCH	USD	ZUSD	1	195
AAVEAUD	AAVE/AUD	4	AAVE	AUD	ZAUD	2	23

### OHLCTrades.csv

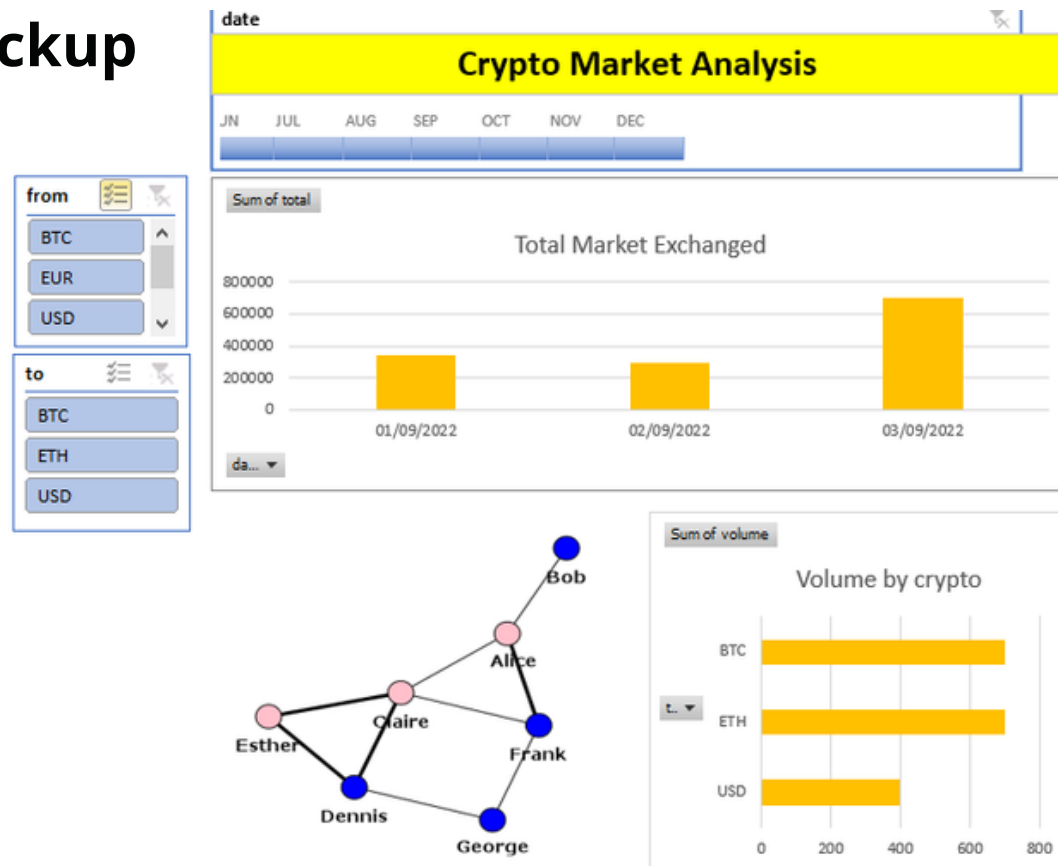
from	indexvertexf	to	indexvertext	altname	unixtimestamp	date	open	high	low	close	vwap	volume	count
1INCH	1	EUR	68	1INCHEUR	1663891200	23/09/2022	0.603	0.628	0.602	0.623	0.614	13920.5803	116
1INCH	1	USD	195	1INCHUSD	1663891200	23/09/2022	0.596	0.618	0.584	0.604	0.601	37800.0183	450
AAVE	2	AUD	23	AAVEAUD	1663891200	23/09/2022	116.37	116.39	112.12	114.46	114.58	2.62117533	11
AAVE	2	ETH	65	AAVEETH	1663891200	23/09/2022	0.0578	0.0582	0.0573	0.0575	0.0577	20.8169965	24

[GITHUB.COM/ADRIANRODRIGUEZ-IO](https://github.com/adrianrodriguez-io)

# Crypto Data Analysis

A DATA VISUALIZATION GITHUB PROJECT

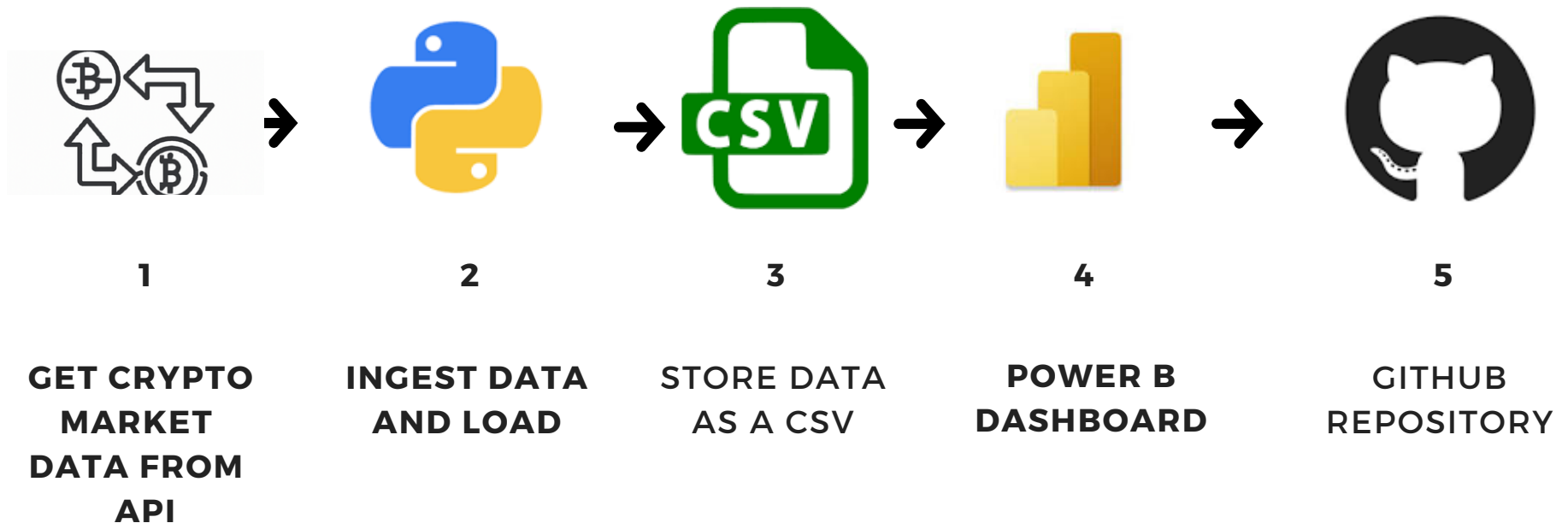
## Dashboard mockup



# Crypto Data Analysis

A DATA VISUALIZATION GITHUB PROJECT

## Data workflow



[GITHUB.COM/ADRIANRODRIGUEZ-IO](https://github.com/ADRIANRODRIGUEZ-IO)