

MOBILE & ACCESORIES STORE DASHBOARD

Product Category

All

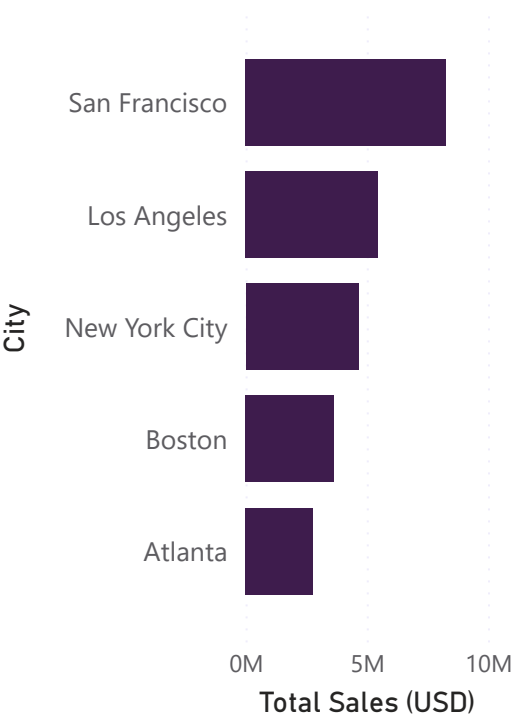
Order Month

All

Purchase State

All

Top 5 Cities by Total Sales



Sales (USD)

34.46M



Quantity Sold

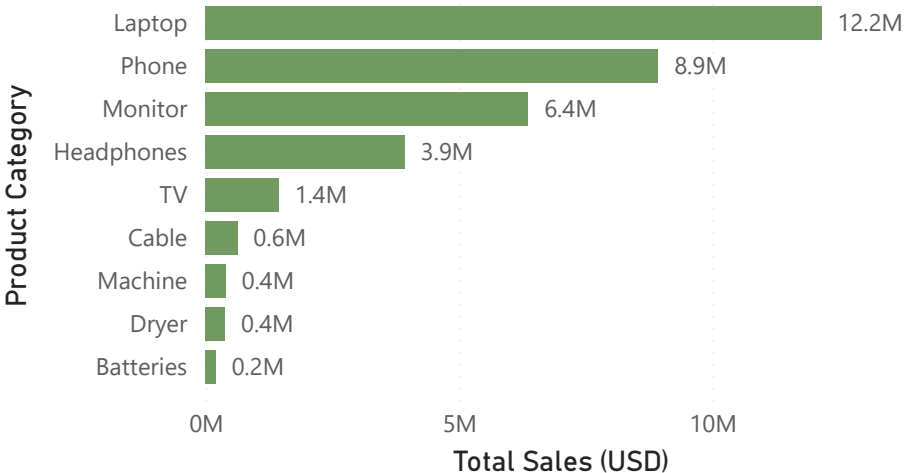
209K



Average Order Value

185.60

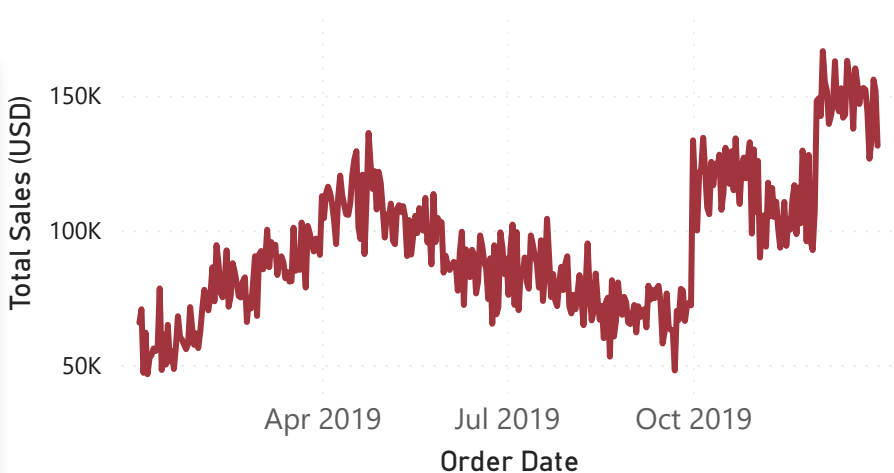
Total Sales by Product Category



Top 5 Products by Total Sales

Product	Quantity Ordered	Total Sales
iPhone	6845	4,791,500.00
27in 4K Gaming Monitor	6238	2,432,757.62
Google Phone	5528	3,316,800.00
Macbook Pro Laptop	4724	8,030,800.00
ThinkPad Laptop	4126	4,125,958.74
Total	27461	22,697,816.36

Total Sales by Order Date



Total Sales by State

