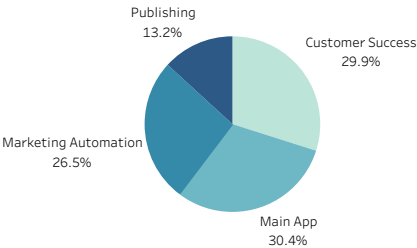
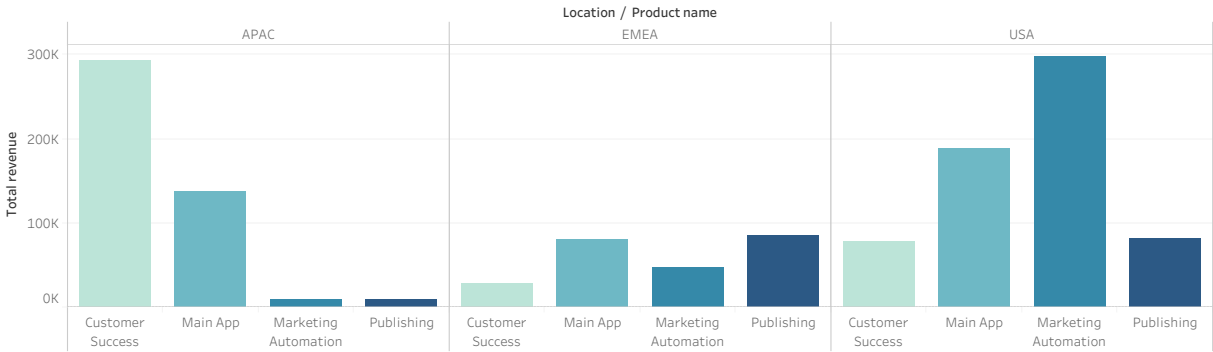


Revenue analysis by product and region

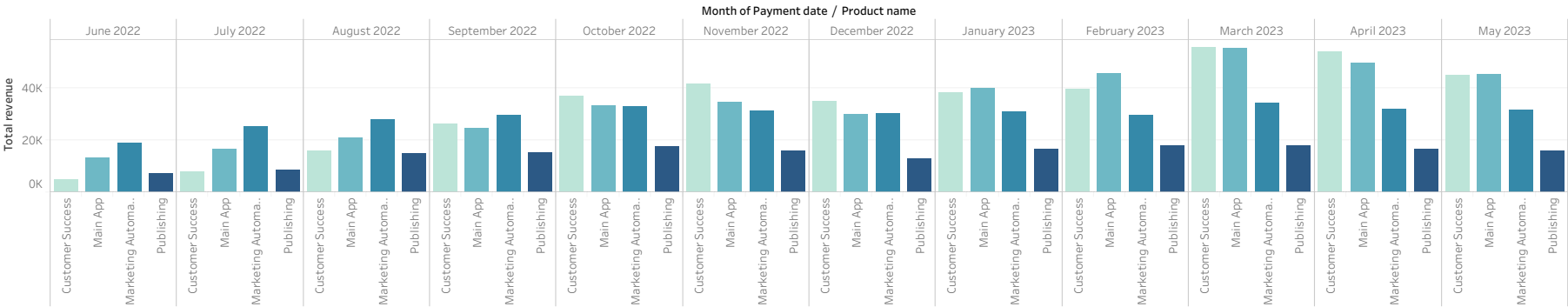
Revenue by product category



Total revenue by location and product



Monthly total revenue by product



Product name - multiple values

- ☒ Customer Success
- ☒ Main App
- ☒ Marketing Automation
- ☒ Publishing

Product name - single value

- ☐ Customer Success
- ☐ Main App
- ☐ Marketing Automation
- ☐ Publishing

Month of Payment date

- ☒ June 2022
- ☒ July 2022
- ☒ August 2022
- ☒ September 2022
- ☒ October 2022
- ☒ November 2022
- ☒ December 2022
- ☒ January 2023
- ☒ February 2023
- ☒ March 2023
- ☒ April 2023
- ☒ May 2023

Week of Payment date

All values