

ChaseVGM Discord Bot Overview

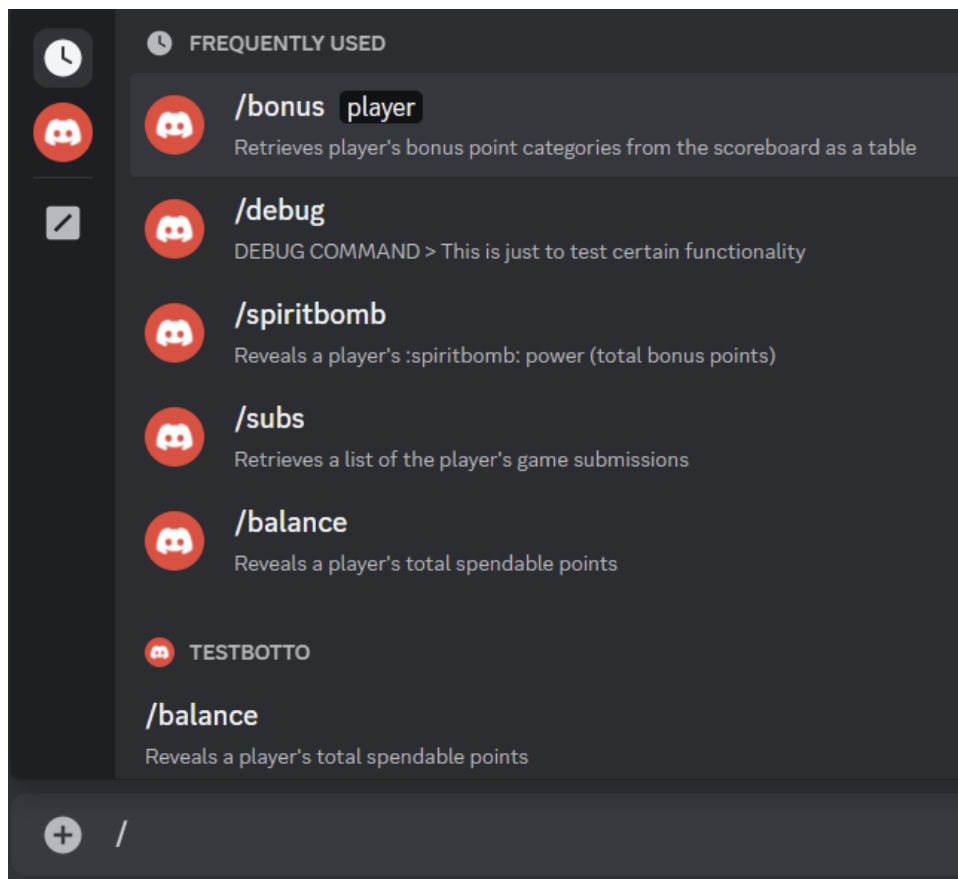
Using a Command

Uses slash commands.

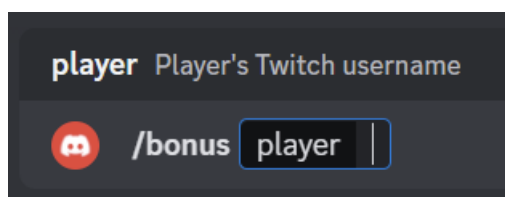
To use, enter a "/" in the chatbox

You'll be prompted with a list of all available commands.

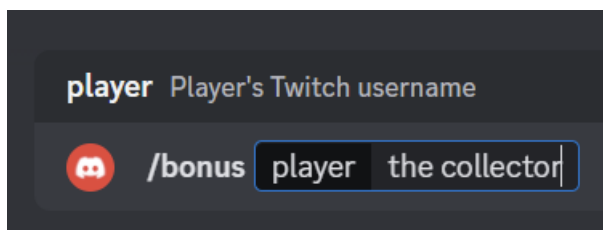
This has tab autocomplete, or you can just click the command.



You'll then be prompted to enter the `player` you wish to search for



This player name is **case insensitive**



Chaser Aliases

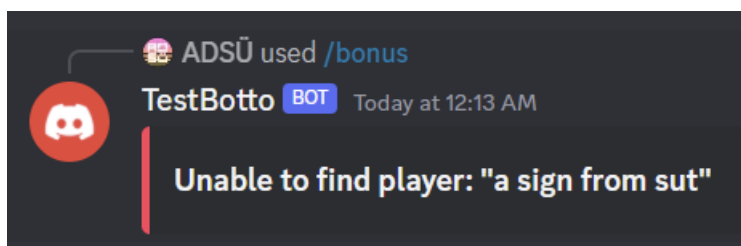
Chasers can use their aliases. Eg: "Aakadarr" shows data for "The Collector". This handles knockons, like adding the unspent points from the Player row to the Chaser row.

Discord ID Registration

If a user has their Discord ID registered on the scoreboard, they will also be able to immediately collect their own data if they leave the `player` field blank.

Error Handling

If the `player` field has an invalid input, the following error will show:




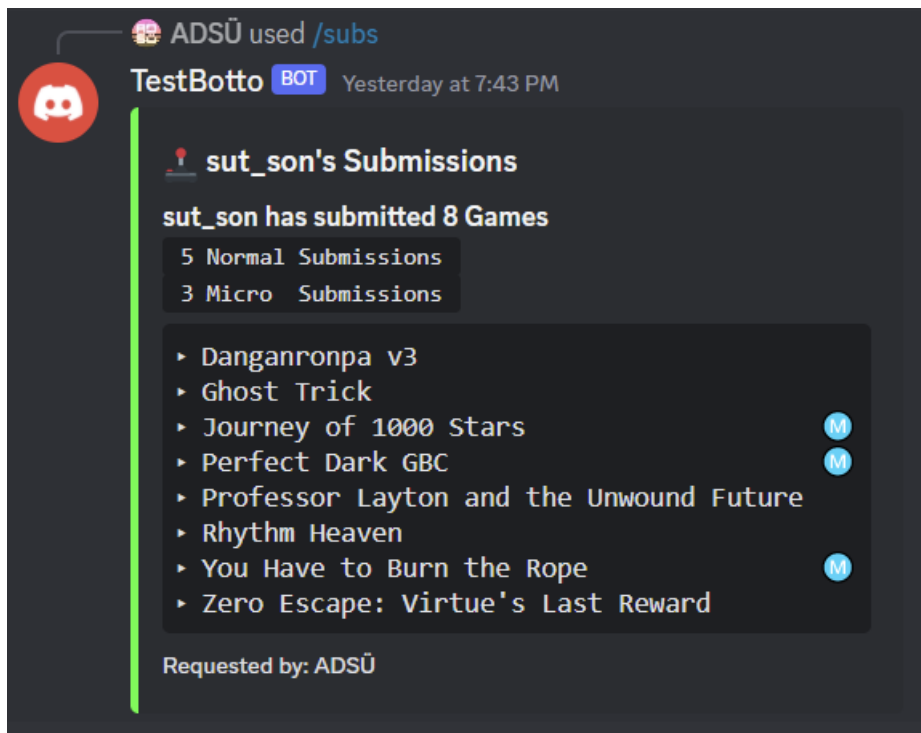
Other Errors

Some commands will have their own specific error instances. Those will be mentioned in their own category.

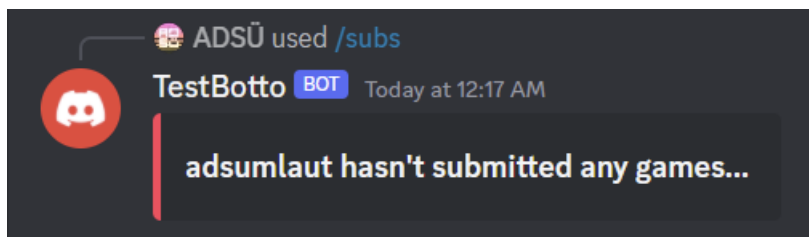
Current Commands

`/subs <name>` - Show List of Submissions

Micro Submissions are denoted with the  emoji

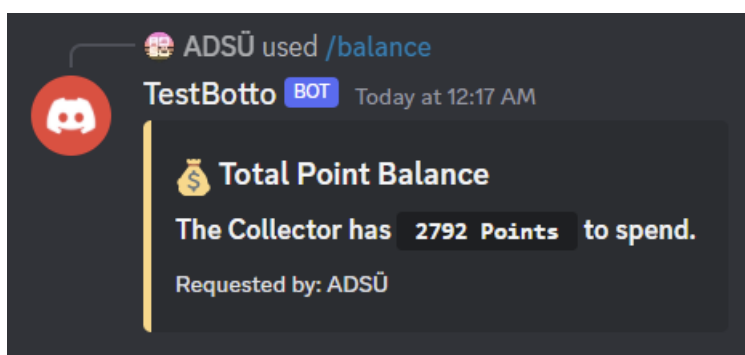


If a player has yet to submit any games, the following message is shown



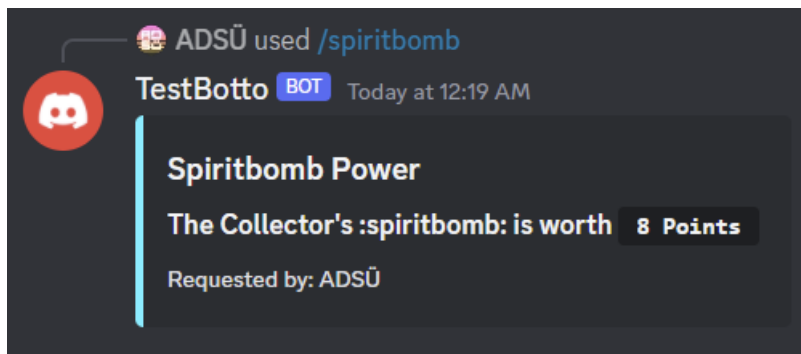
/balance <name> - Show Total Spendable Points

A player's balance is the total points that a player can spend on votes.



/spiritbomb <name> - Show Spiritbomb Power

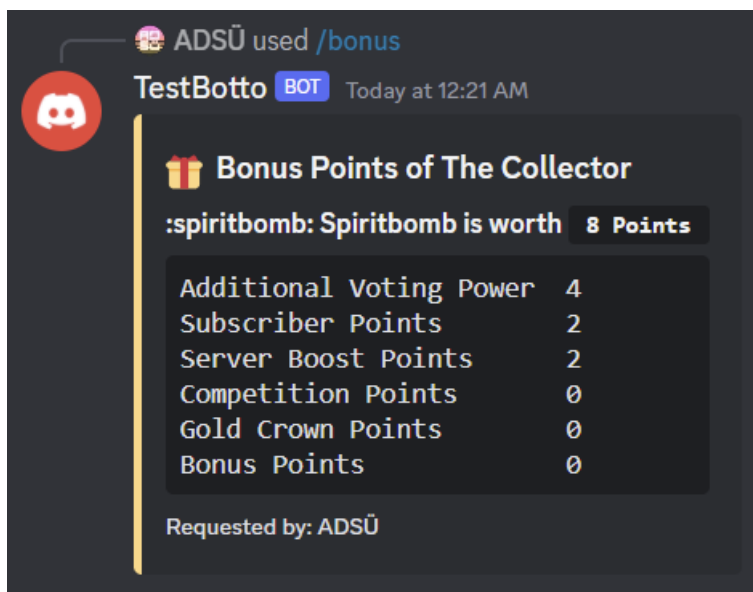
A Spiritbomb is the sum of all **bonus** point categories.



Note that server emotes will display properly on the Chase server

/bonus <name> - Show Table of Bonus Points

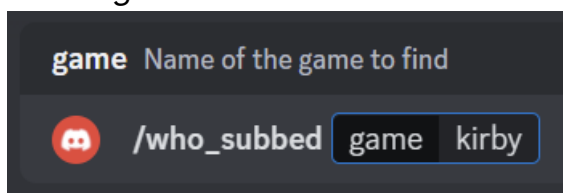
Table of all Bonus Point categories, also includes the value of the player's Spiritbomb.



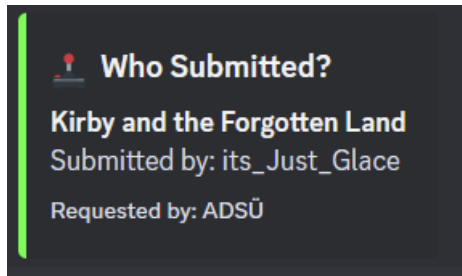
/who_subbed <game> - Show Who Submitted a Selected Game

This command is unique in the sense that it uses **view components**. More on that in "Ambiguous Query"

Entering the command



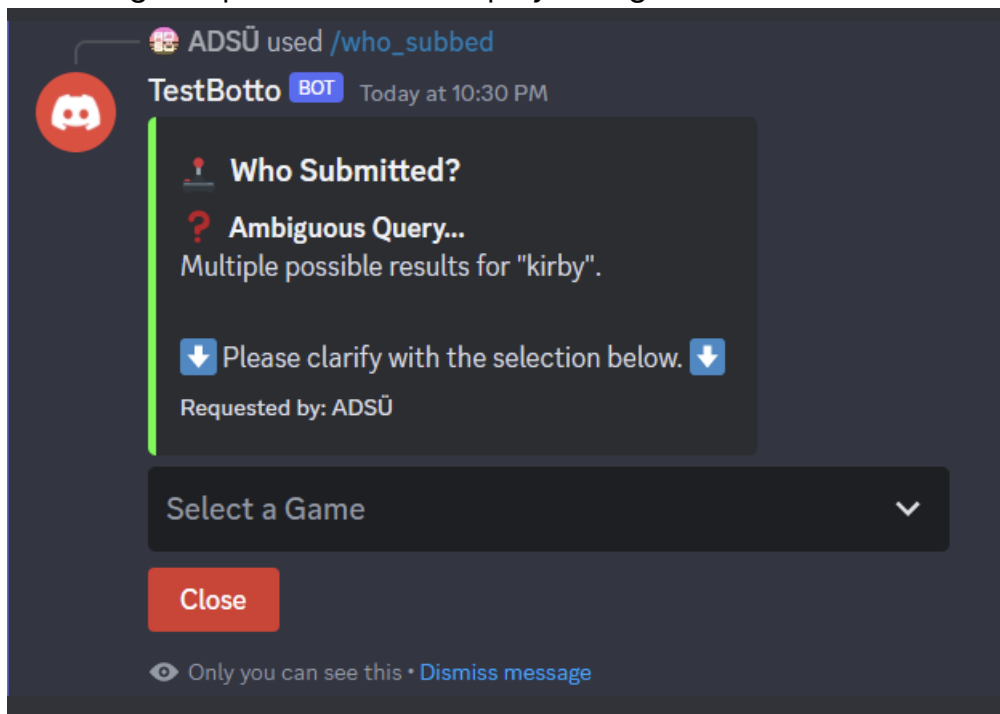
The response



Ambiguous Query

If the entered `game` returns **more than one** match, it's considered an **ambiguous query**. The bot will respond with an ephemeral message (one only the command user can see) that contains a dropdown.


Selecting an option will then display that games submitter as shown above.





Too Many Matches



Miru dropdowns can **only store a maximum of 25 items**.

As a result, I've added a warning that the query the user is looking for is too vague


 **Who Submitted?**

 **Ambiguous Query...**
Multiple possible results for "a".


 **Warning: Too many matches!**
If the game isn't in the list, close this message and try again with a more precise query.

 Please clarify with the selection below. 

Requested by: ADSŪ


Select a Game 

Close

 Only you can see this • [Dismiss message](#)

Legacy Submissions

Obviously, these don't have submitters. The following message is displayed

 **Who Submitted?**

Kirby 64
This was a legacy submission

Requested by: ADSŪ