




Guideline

Logotype


Structure

Sign is aligned accordingly to the capital letter height.



Clear space

Logotype's clear space equals the size of a sign's central circle.



Primary & secondary logotypes

Used for majority of applications: complete (sign and wordmark) and short version (sign alone).




Alternate version: small

For small-sized applications the use of smaller logotype version is advised. Proportions of this logotype are optically adjusted to ensure better legibility on smaller formats.



Alternate version: simplified

Squared and simplified logotype's version.



Background guidelines





White logotype is applied on black background and darker photos.



Black logotype is applied on white background and bright photos.



Logotype application over colourful backgrounds (excluding black and white) presumes the use of a white or black padding as a background.



Logotype's minimised version is applied on smaller and rounded formats (social media, favicons).

Application misuse




Do not use the logo on a multi-coloured background




Do not use any colours excluding ones of primary palette (page 3)



Do not adjust the lines width



Do not alter the default allignment




Do not change the composition and elements location



Do not change the proportions and the original size of the logotype



Do not translate the original language of the brandname



Do not use the sign or logotype without a clear space

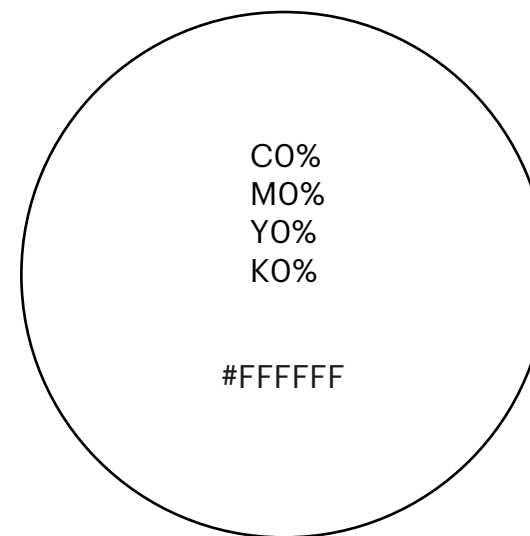
Colours

Primary colours

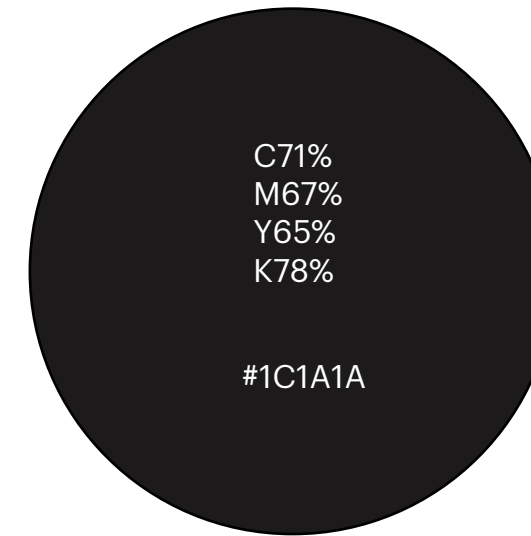
Majority of applications presume the black and white palette.

Black colour has deminished contrast for smoother perception when used as a background colour.

White



Custom black



Red



Green



Blue



Secondary colours

Used for highlighting or stressing the details.

Typefaces

This unique font pairing is used for all branded layouts.

Gilroy
extrabold

+

Graphik
Regular

Headlines and important messages

Body text and descriptions

Layout example:

Access control mechanism

Application user interfaces are written in Protipo, a special language of the template engine. The functions and constructions of the Protipo language enable you to obtain values from the database, build forms for transferring values to contracts and performing other operations. Application user interfaces are written in Protipo, a special language of the template engine. The functions and constructions of the Protipo language enable you to obtain values from the database, build forms for transferring values to contracts and performing other operations.

Font styles

H1 Gilroy / ExtraBold

H2 Gilroy / ExtraBold (≈ 2/3H1)

H3 Gilroy / ExtraBold (≈ H1x1/2)

Text Graphik / Regular (≈ H1x1/3)

T2 Graphik / Regular (≈ H1x1/2)

T3 Graphik / Regular (≈ H1x1/4)

Public blockchain platform

Visual interface designer building

Ontological shell for implementing a single semantic design environment

The visual interface designer allows to easily and quickly customize the appearance of application pages without resorting to HTML code. It is used to add text blocks, form and navigation elements of application pages design environment

The visual interface designer allows to easily and quickly customize the appearance design

The visual interface designer allows to easily and quickly customize the appearance of application pages without resorting to HTML code. It is used to add text blocks, form and navigation elements of application pages design environment

Graphics

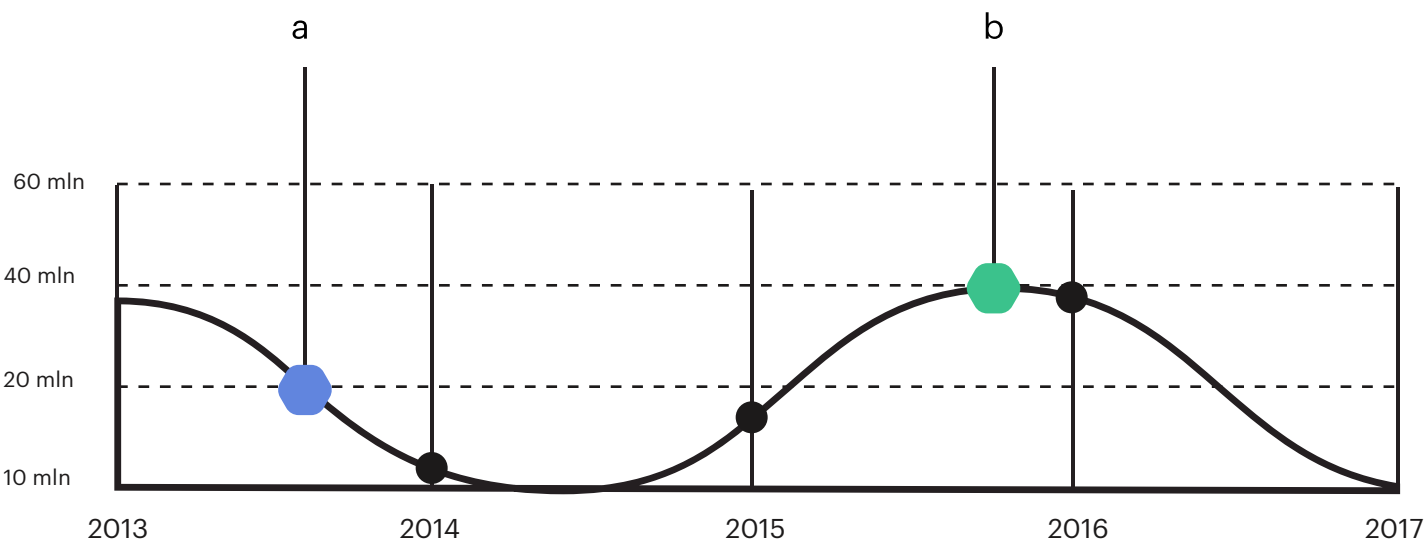
Icons

Monochromatic images made of simplistic shapes



Slope chart

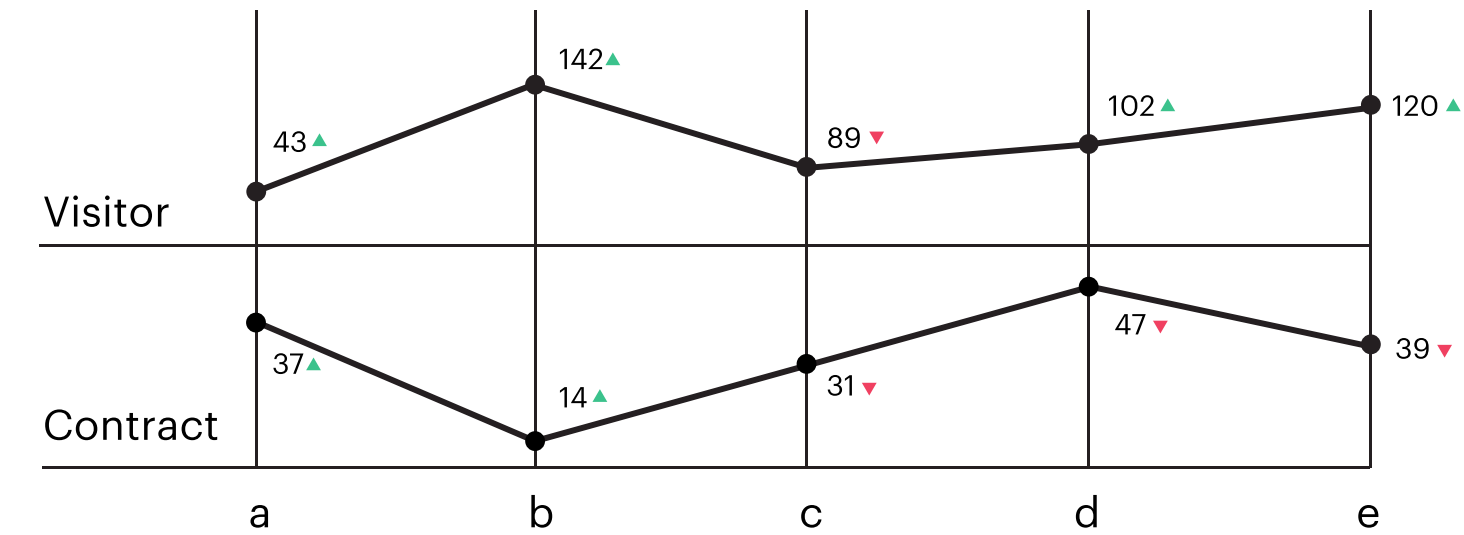
Charts are build by a simple, single-coloured lines and plenty of clear space. For highlighting and details emphasis use the secondary colours (page 3).



Sample chart 1: Bitcoin investment portfolio

Sequence chart

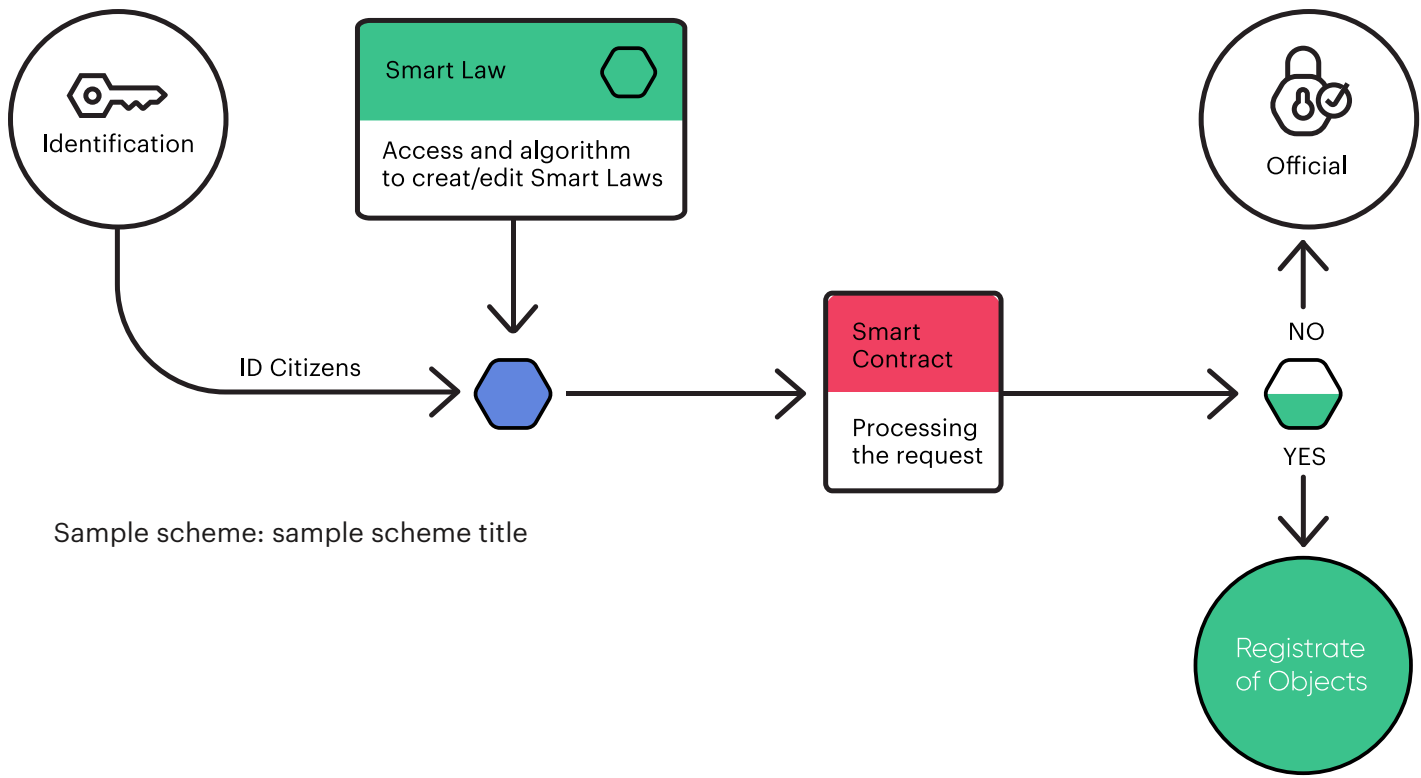
Various styles of charts are permissible as long as their design follows the key guidelines: one-coloured base, simple elements and moderate use of secondary colours for stressing and highlighting.



Sample chart 2: sample chart title

Schemes

Recommended use of large arrows, non-detailed icons and text placed within a spacious shapes. Usage of a logo-type-inspired shapes is welcomed.



Sample scheme: sample scheme title

Pattern

Constructed by a rhythmic linear repetition that exceeds the given format.




Patterns use over photos is permitted.



Main colour can be white or black.



Text must not exceed the limits of the smallest shape in the center.

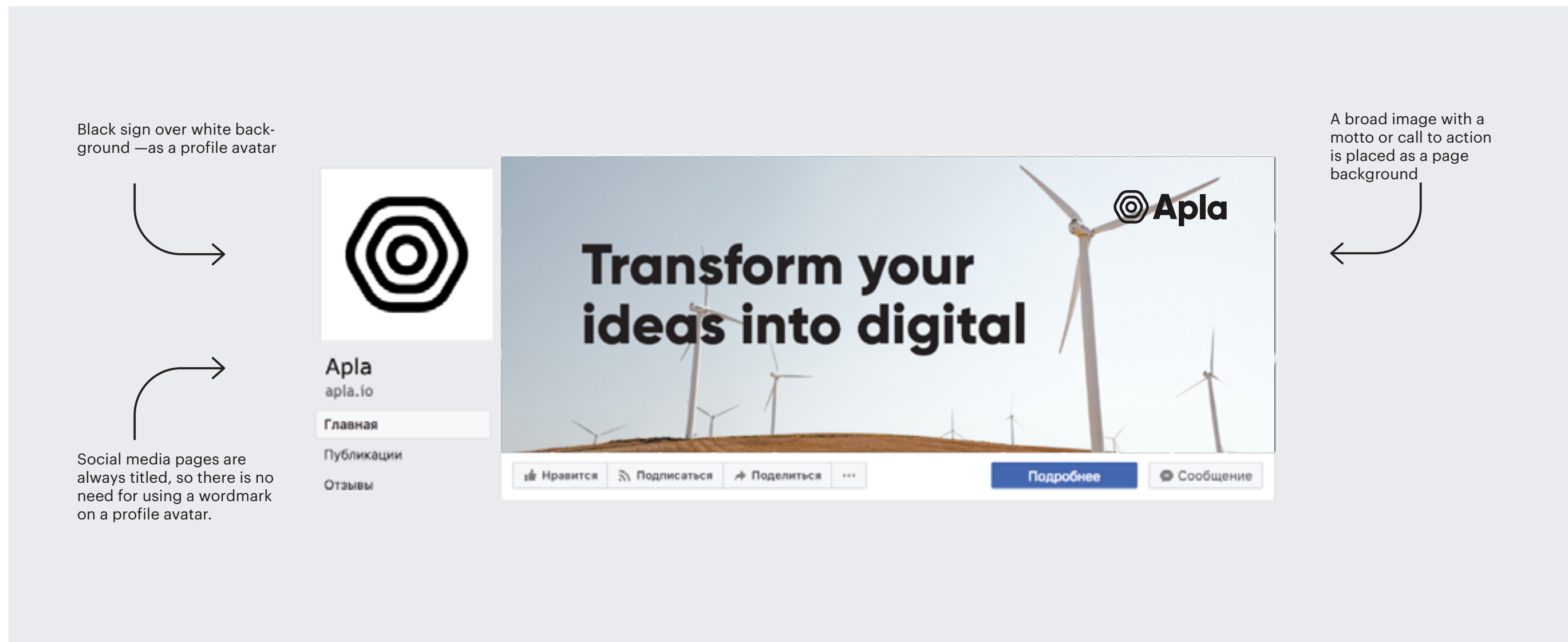




Layout guidelines

Social media

Corporate page design



Post cover samples



Personal post 1




Personal post 2



Personal post 3



Data post 1



Data post 2



Data post 3



News post 1



News post 2

Animation



Sign's shape build of a photography set.



Photos are folded/unfolded to form a logo sign.

Presentation slides

Design

Presentation layout is created in a minimalist style: large fonts, solid colours and shapes that make information legible and coherent with the brand identity.

Example



Minimum content slide

Title slide



Slide with a plenty of content is designed to leave enough clear space to ensure stylistic consistency and information heirarchy (large headlines, font usage).



Our achievements



Easier
Simplifies Blockchain Apps Development



Faster
Increases the Blockchain Network Performance



Secure
Blockchain app's Vulnerability Management



Ajustable
Simplifies Blockchain Apps Development




Customizable
Smart-law control on blockchain platform

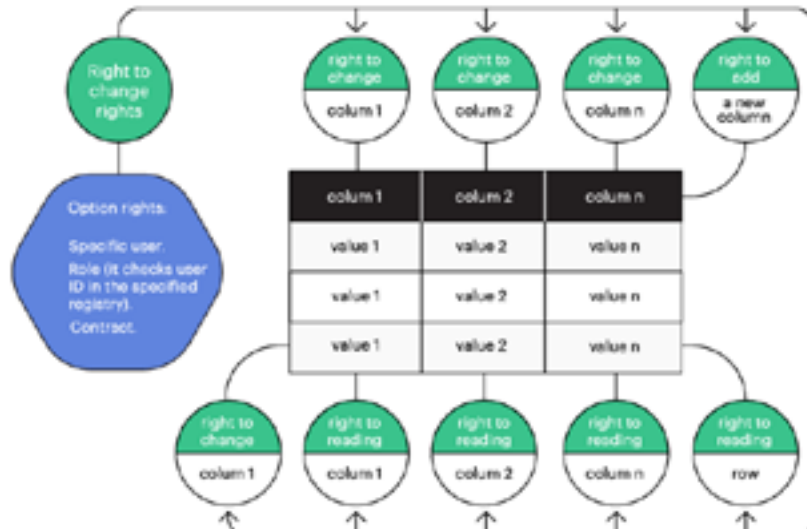


Implementable
Fast track for community development

Advantages slide.



Rights system



Schemes slide. Secondary colours are used for larger schemes.



Open up your full potential



Section break slide example. Large text over a photography.

Development prospects for Apla




Section break slide example.

Printed identity pack

Business card

Business cards size 50 x 80 mm.
Double-sided printing.
Matte paper, density 300-400 g/m².

Front



Front's textured pattern is created by a UV-coating.



Back





Russia, Saint-Petersburg,
Inzhinerny A, 36
435 35 53
apla.sco.com

Lorem ipsum dolor sit amet, consectetur adipiscing elit, Aenean commodo ligula eget dolor, Aenean massa. Cum sociis natoque penatibus et magnis dis parturient montes, nascetur ridiculus mus. Donec quam felis, ultricies nec, pellentesque eu, pretium quis, sem. Nulla consequat massa quis enim. Donec pede justo, fringilla vel, aliquet nec, vulputate eget, arcu. In enim justo, rhoncus ut, imperdiet a, venenatis vitae, justo. Nullam dictum felis eu pede mollis pretium. Integer tincidunt. Cras dapibus. Vivamus elementum semper nisi. Aenean vulputate eleifend tellus. Aenean leo ligula, porttitor eu, consequat vitae, eleifend ac, enim. Aliquam lorem ante, dapibus in, viverra quis, feugiat a, tellus. Phasellus viverra nulla ut metus varius laoreet. Quisque rutrum. Aenean imperdiet. Etiam ultricies nisi vel augue. Curabitur ullamcorper ultricies nisi. Nam eget dui. Etiam rhoncus. Maecenas tempus, tellus eget condimentum rhoncus, sem quam semper libero, sit amet adipiscing sem neque sed ipsum. Nam quam nunc, blandit vel, luctus pulvinar, hendrerit id, lorem. Maecenas nec odio et ante tincidunt tempus. Donec vitae sapien ut libero venenatis faucibus. Nullam quis ante. Etiam sit amet orci eget eros faucibus tincidunt. Duis leo. Sed fringilla mauris sit amet nibh. Donec sodales sagittis magna. Sed consequat, leo eget bibendum sodales, augue velit cursus nunc.

www.apla.sco.com
www.apla.sco.com



Andrey Sokolov
manager

Saint Petersburg
Italskaya 45/5
810001 54 64 63
apla@gmail.com
apla.io

Apla

