

HR ANALYICS DASHBOARD

Human Resources

Research & Development

Sales

Attrition By Gender

Male

Female

132

72

Count of Employee

1.413K

Attrition

229

Attrition Rate

16.2%

Average Age

37

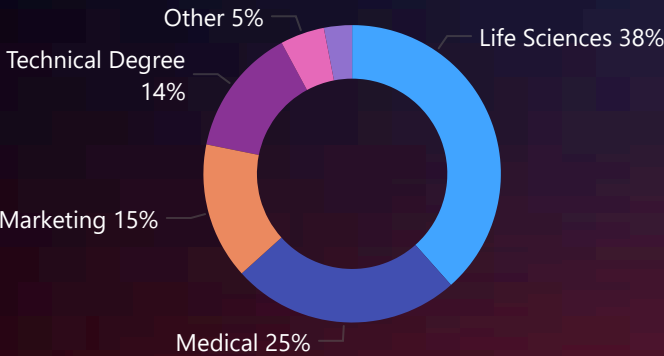
Average Salary

6.5K

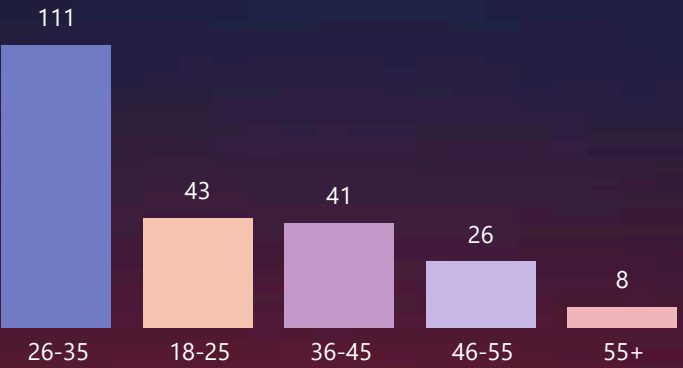
Average Years

7.0

Attrition By Education

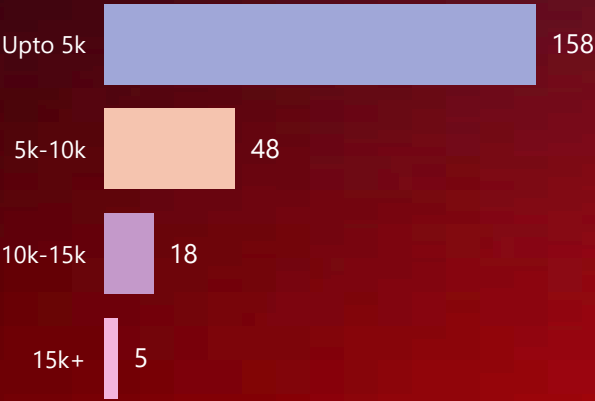


Attrition By Age

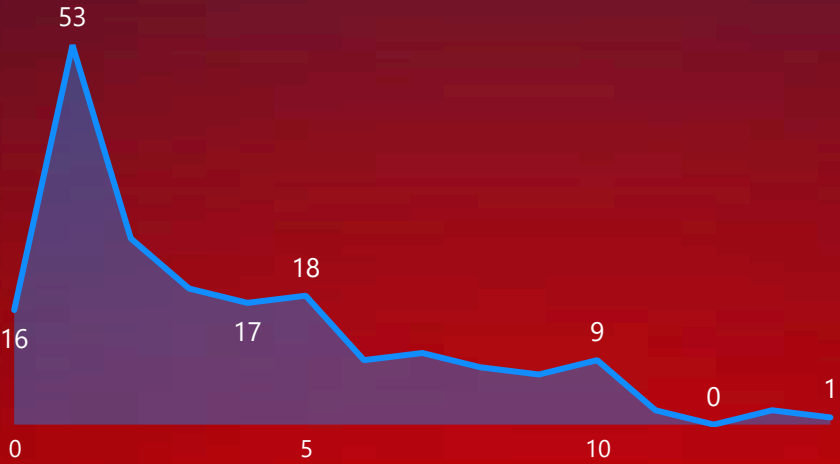


JobRole	1	2	3	4	Total
Healthcare Representative	2	2	1	4	9
Human Resources	5	2	3	2	12
Laboratory Technician	18	8	21	13	60
Manager	1	2	1	1	5
Manufacturing Director	2	2	3	2	9
Research Director	0	1	1	0	2
Research Scientist	11	10	14	9	44
Sales Executive	16	9	18	12	55
Sales Representative	7	10	9	7	33
Total	62	46	71	50	229

Attrition By Salary



Attrition By Years



Attrition By Job Role

