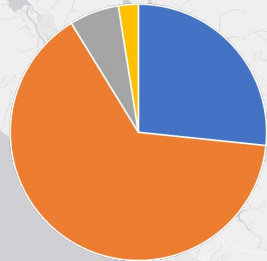
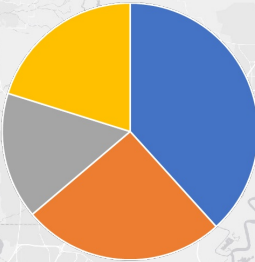


Larval and Juvenile Longfin Smelt Catch January 2017 - May 2017

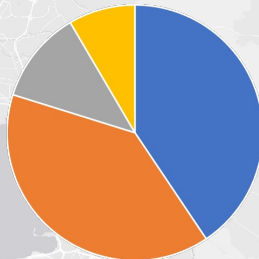
Petaluma River



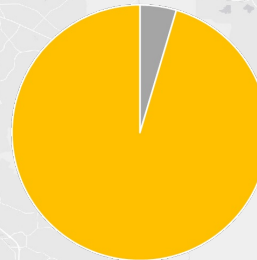
Napa River



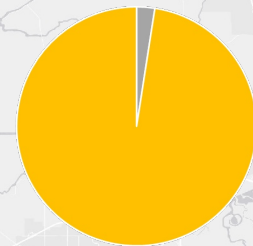
San Pablo Bay



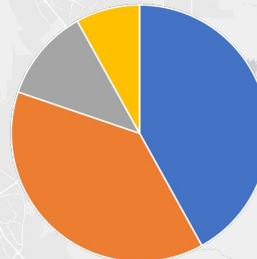
Suisun



Delta



South Bay



Catch per 10,000m³

- 10 - 100
- 100 - 500
- 500 - 1000
- 1000 - 5000
- 5000 - 12000
- All Tows

■ post-larvae
 ■ pre-juvenile
 ■ pro-larvae
 ■ yolk-sac larvae

10 0 10 20 30 40 km

