

Statistics for class

- what is Statistics?

Statistics is the Science of collecting, Organising and ~~and~~ analyzing data.

- why we are using Statistics ^{Decision} for getting the Better Decision making

- what is Data?

Data :- facts (or) pieces of information that

Can be measured

Eg:- The Age of student in the classroom.

{ 25, 24, 23, 24, 21, 22, 27 }

from above we know that in this classroom we have the student whose age is in between the 27-21 only.

Types of statistics

① Descriptive stats

It consists of organising and summarising ~~the~~ data

② Inferential stats

Technique where in we used the data that we have measured to form conclusions

Ex In classroom of Maths student (20) ^{no. of people}
mark of in the 1st Sem.

84, 85, 81, 74, 95, 91, 90, 75, 80, 92, 97, 70, 88
----- for 20 people

Eg

what is the average marks of the student
in the classroom?

* best exple for Descriptive stats

It maybe be mean, mode, it can be different
different things

Ex

Inferential Stats

Ave. the mark of the student of this classroom. Similar to the mark of the another maths classroom in college?

POPULATION AND SAMPLE

Example

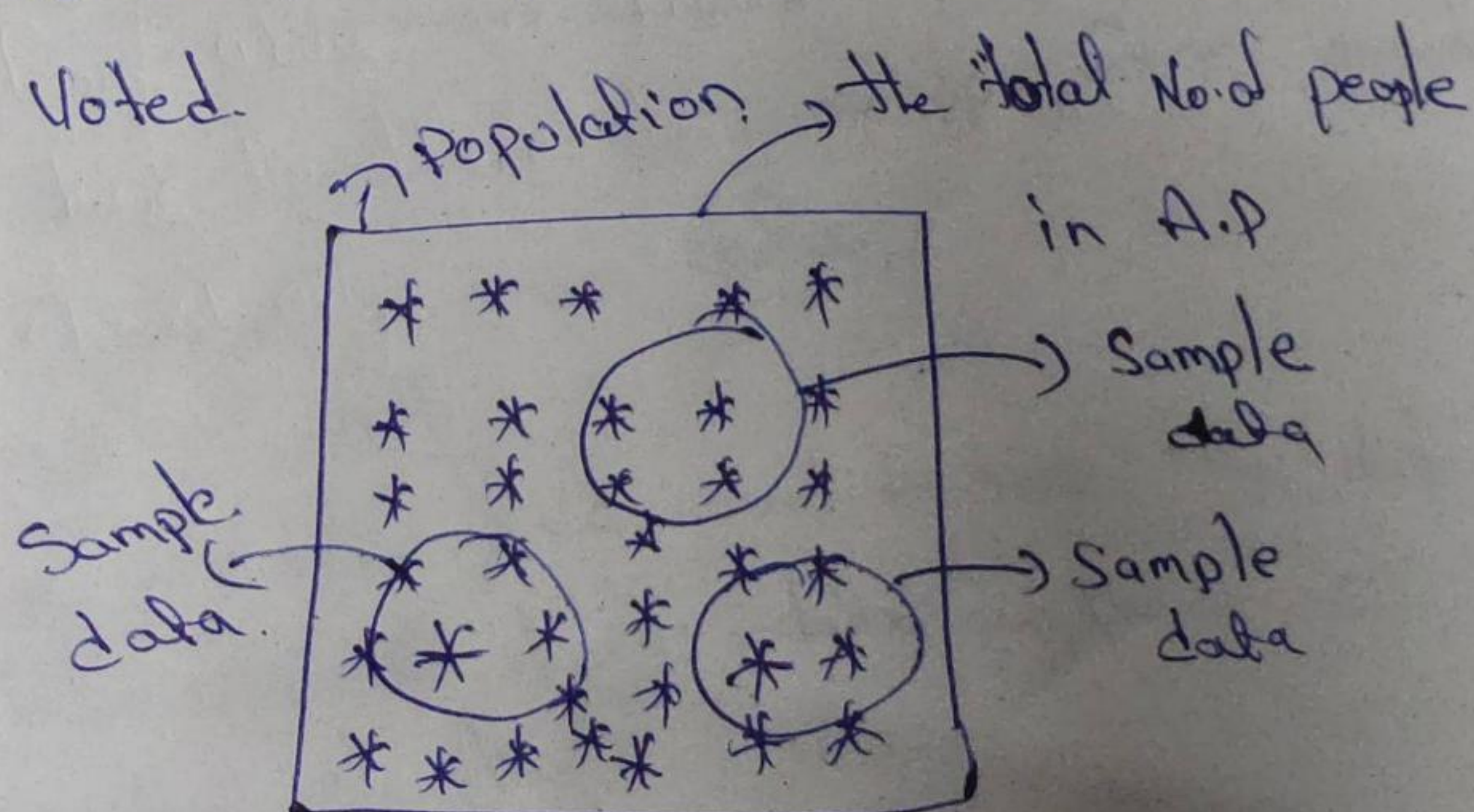
General election

for example we will take the 2 state there are Andhra pradesh (AP) and Tamil Nadu (TN)

Now

we need to do the Exit Poll \rightarrow change to win the party

and also we know that we cannot go and ask to all the people we are voting that whom you are voted.



Ex

Inferential stats

Are the marks of the student of this classroom similar to the marks of the another maths classroom in college?

POPULATION AND SAMPLE

Example

General election

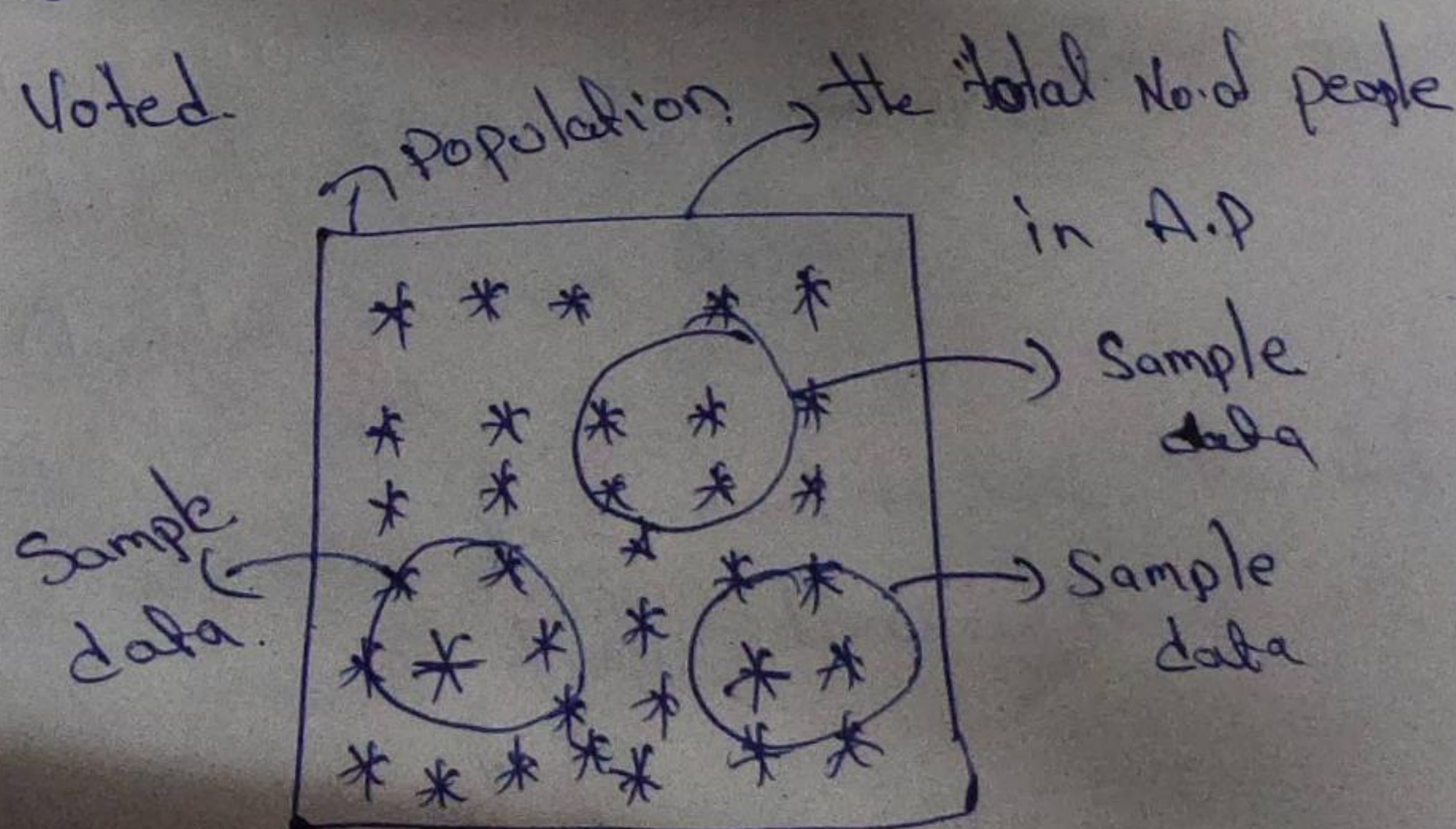
for example we will take the 2 state there are Andhra pradesh (AP) and Tamil Nadu (TN)

Now

change to win the party

we need to do the Exit Poll

and also we know that we cannot go and ask to all the people we are voting that whom you are Voted.



What are different types of Sample?

*** Before going type of Sample we need to know

Population (N)

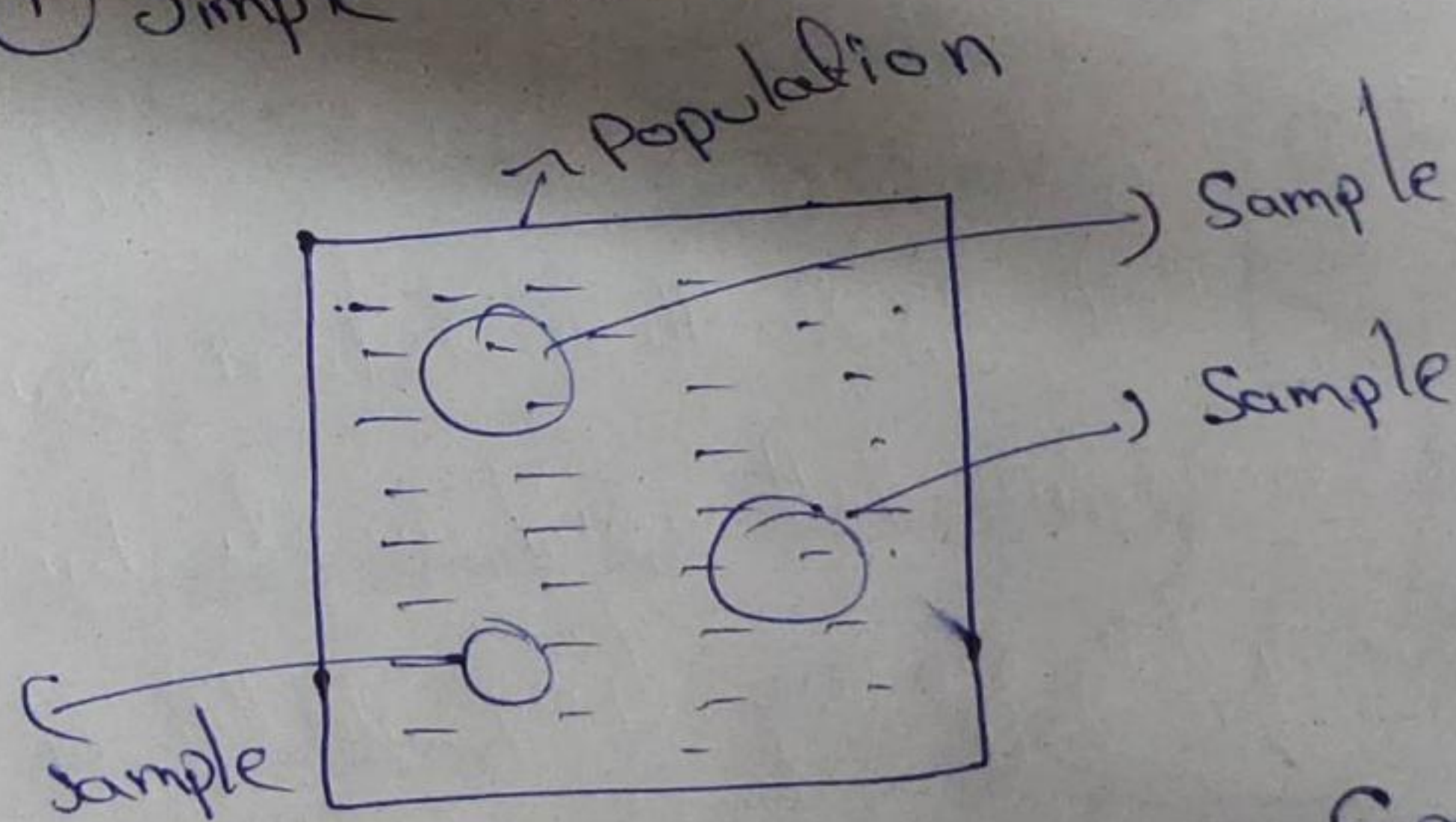
Sample (n)

always

Population (N) > Sample (n)

Sampling Techniques

① Simple random Sampling



Here just we will pickup some random Samples in our data.

eg- Exit poll

*** ~~as~~ suppose if we want to take the data from users of drugs data we cannot use the random Sampling.

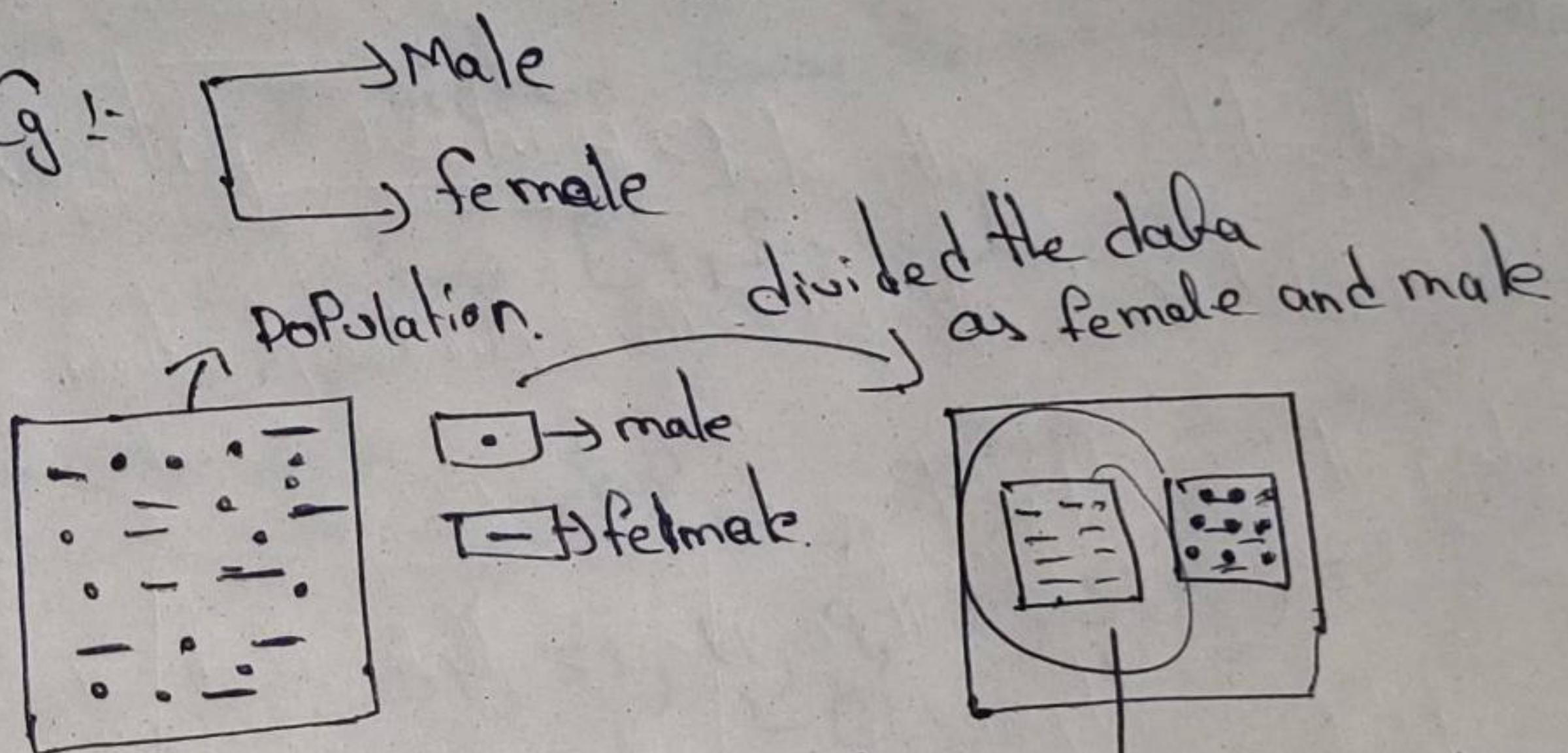
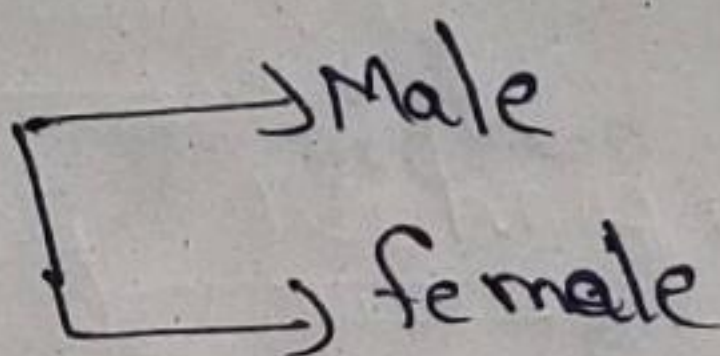
1) Simple Random Sampling

Every member of the population (N) has an equal chance of being selected for your sample (n)

2) Stratified Sampling

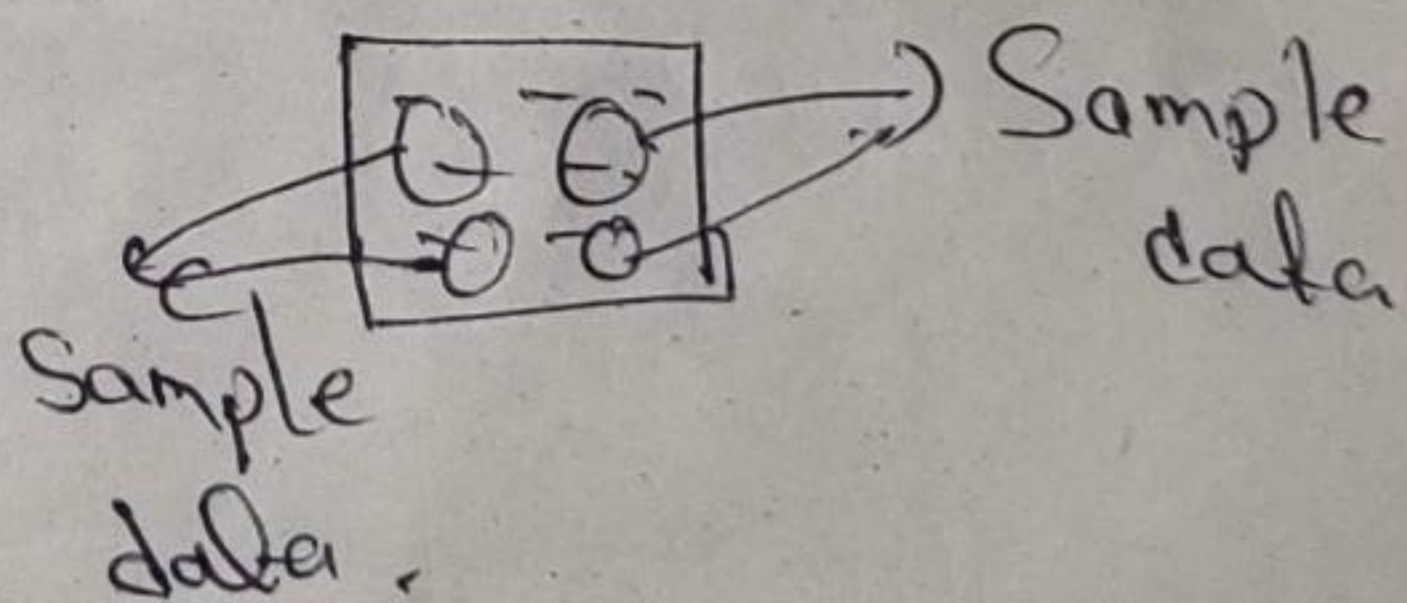
where the population (N) is split into non-overlapping groups (strata)

Eg:-



we are taking the survey only on "female"

So we are taking female data



Eg Profession:- Doctor, Engineers,

③ Systematic Sampling

(N) \rightarrow n th individual

\therefore Here in our data we will pickup every n th individual data in series manners

For example

In List \rightarrow N \rightarrow pickup \rightarrow pickup \rightarrow pickup

[1, 2, 3, 4, 5, 6, 7, 8, 9, 10, 11, 12, 13, 14, 15]
1 2 3 ④ 1 2 3 ④ 1 2 3 ④ 1 2 3

$n=4$

then we will pickup every 4 interval number.

here we pickup [4, 8, 12]

another example

\rightarrow pickup \rightarrow pickup \rightarrow pickup \rightarrow n

[88, 75, 101, 81, 11, 9, 22, 5, 81, 99]
1 2 ③ 1 2 ③ 1 2 ③ 1

$n=3$

the here we pickup $n=3$ So we got

[101, 9, 81]

4) Convenience Sampling

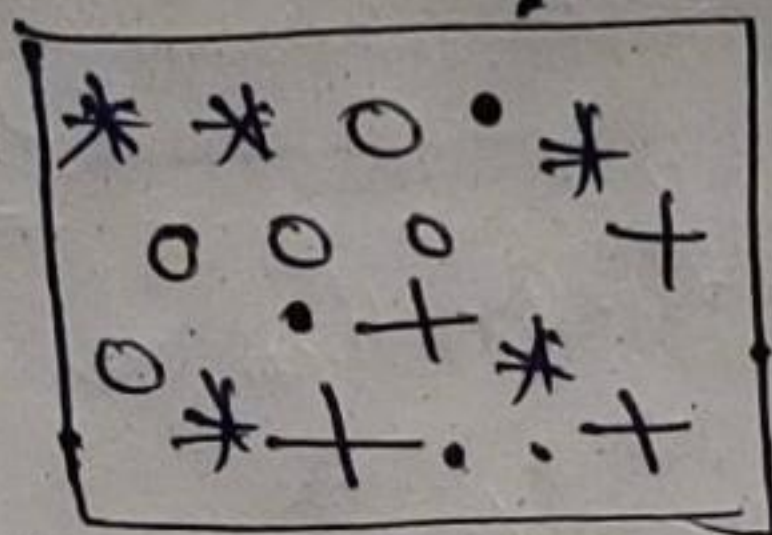
In Convenience Sampling we take domain
masters in that domain.

for example

In a IT Company we need the Data Science.

masters

data of IT company
population.

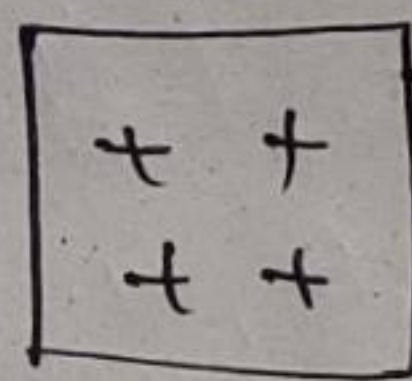
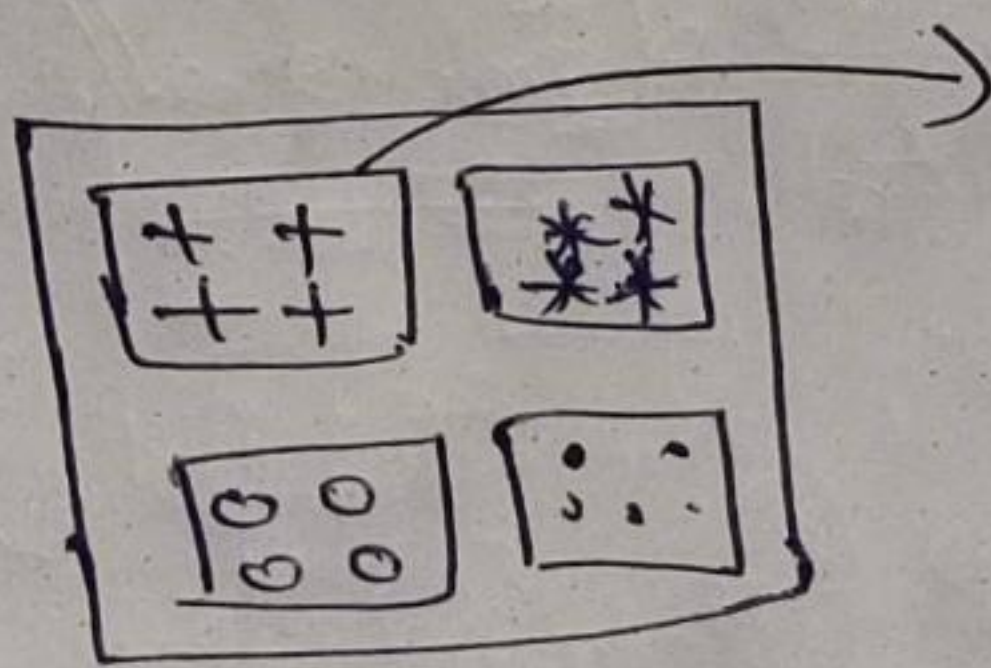


[o] → java

[+] → Data Science

[.] → php

[*] → web devloper



we will take
this sample only