



IDEAS

Global warming, causes & impacts


What is Global warming?




Why is it happening?



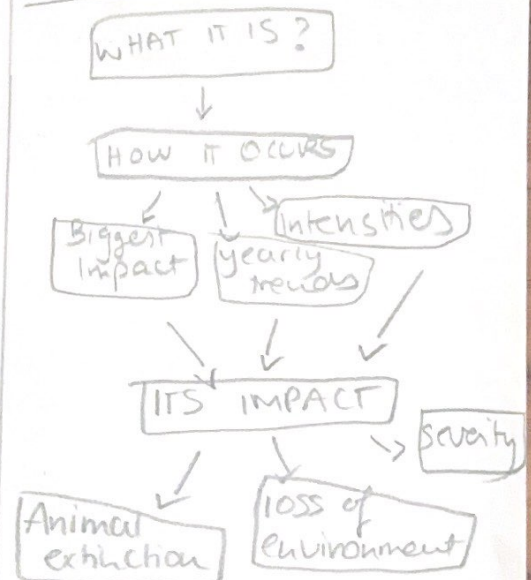
What are the effects?



FILTER



CATEGORIZE




COMBINE & REFINE



QUESTION

- Are the visualizations doable
- Is it meaningful / interesting / factual?
- Add visualization / topic?

LAYOUT



Title = Global Warming it causes 2 impacts


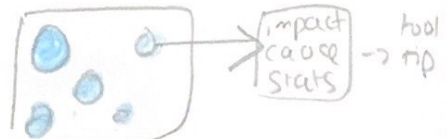
Author: Nabina Siddiqui

Date: 25/09/2024

Sheet: 2

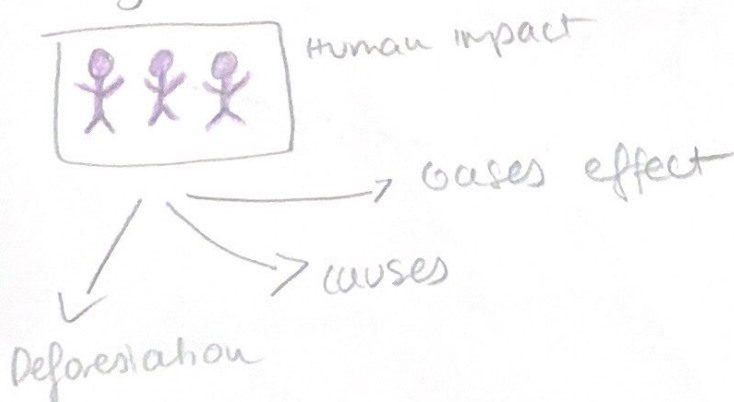
Task: Data Vis 2

Operation



FOCUS:


Why its happening



DISCUSSION

- more tooltips
- more info for why
- what is the focus?
- is this doable?

LAYOUT



Title: Global warming, causes & impacts


Author: Nabila Siddiqui

Date: 25/09/24


Sheet: 3

Task: Data Vis 2

Operation



Slider for years for aus map



hover for tool tips for stats



clickable

FOCUS

IMPACT → Country focus i.e. developing vs developed

By region → By 'thing' i.e. gases or deforestation or pollution

DISCUSSION

- Good story telling aspect?
- Enough operation?
- Color scheme?
- less / more vis?

LAYOUT



Title: Global warming causes & impacts

Author: Nabihah Siddiqui

Date: 25/09/24

Sheet: 4

Task: Data Vis 2

Operation

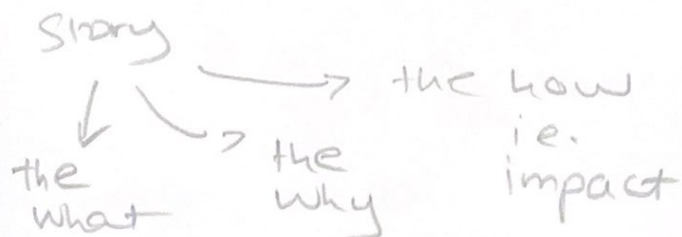


hover options



clickable elements


Focus



Discussion

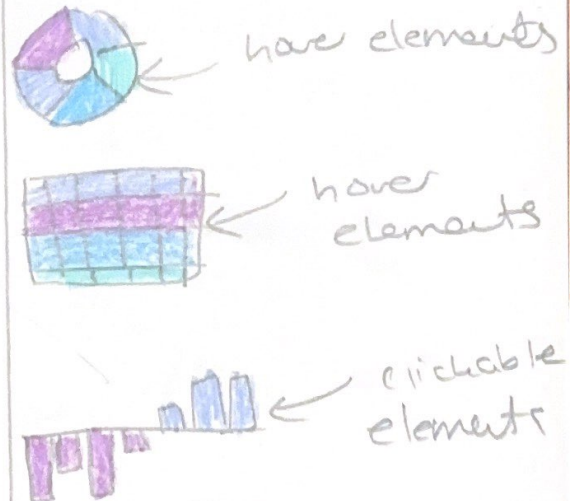
- is the theme appropriate
- are all questions being answered?
- more interaction elements.

LAYOUT

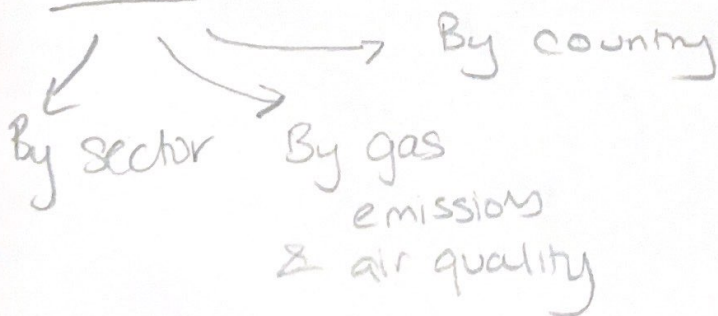


Title: Global warming, causes & impacts
 Author: Nabila Siddiqui
 Date: 25/09/24
 Sheet: 5
 Task: Data Vis 2

Operation



Focus Impacts



Discussion

- enough visualisation
- Are all questions being answered
- Is there a good story telling theme.