

# NFL Predictions Report

Tony

November 14, 2017

- [Current Season](#)
  - [By Week](#)
- [All Seasons](#)
  - [By Season](#)

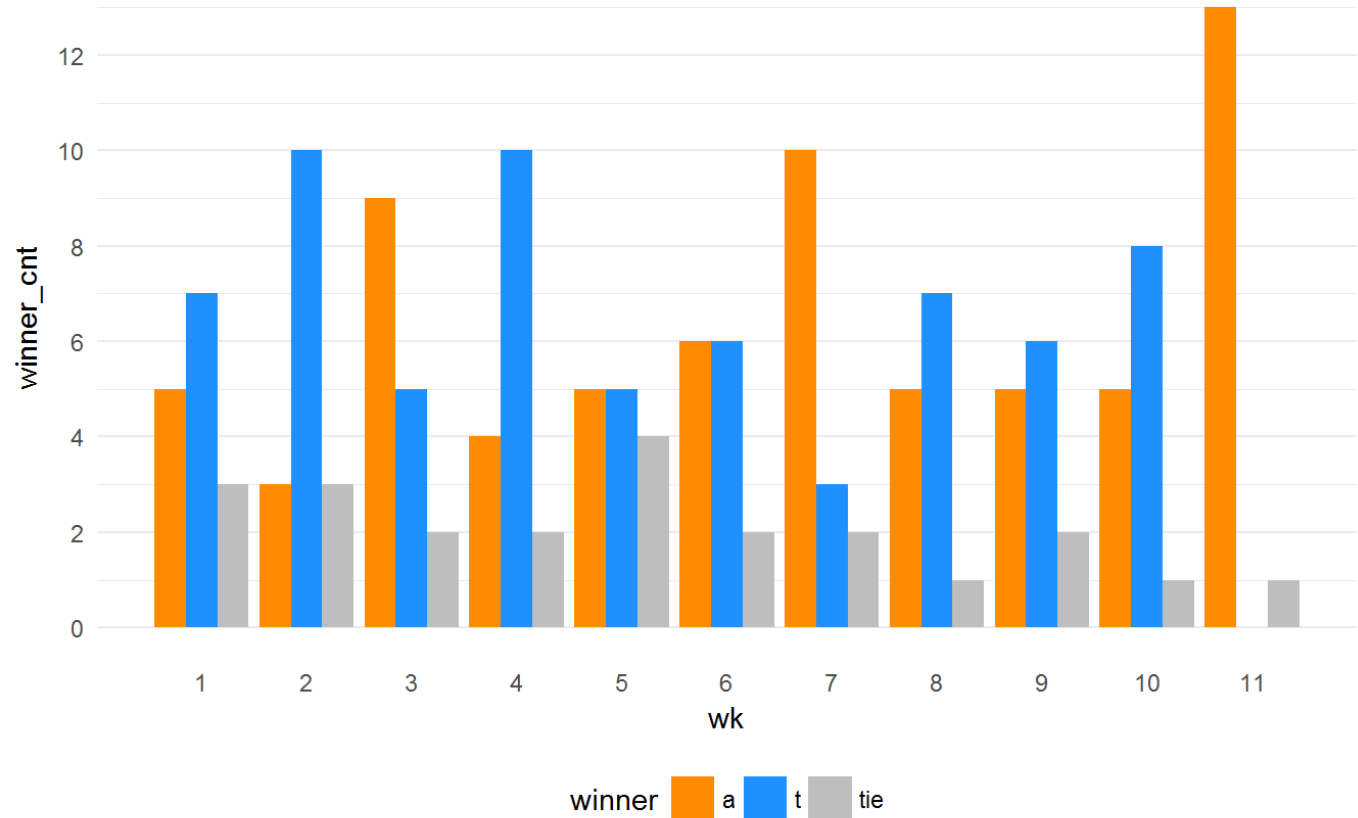
## Current Season

### By Week

```
## # A tibble: 5 x 5
## # Groups:   season [1]
##   season    wk      a      t    tie
##   <dbl> <dbl> <int> <int> <int>
## 1  2017     7    10     3     2
## 2  2017     8     5     7     1
## 3  2017     9     5     6     2
## 4  2017    10     5     8     1
## 5  2017    11    13    NA     1
```

### Head-to-Head "Guessing the Lines" Winner

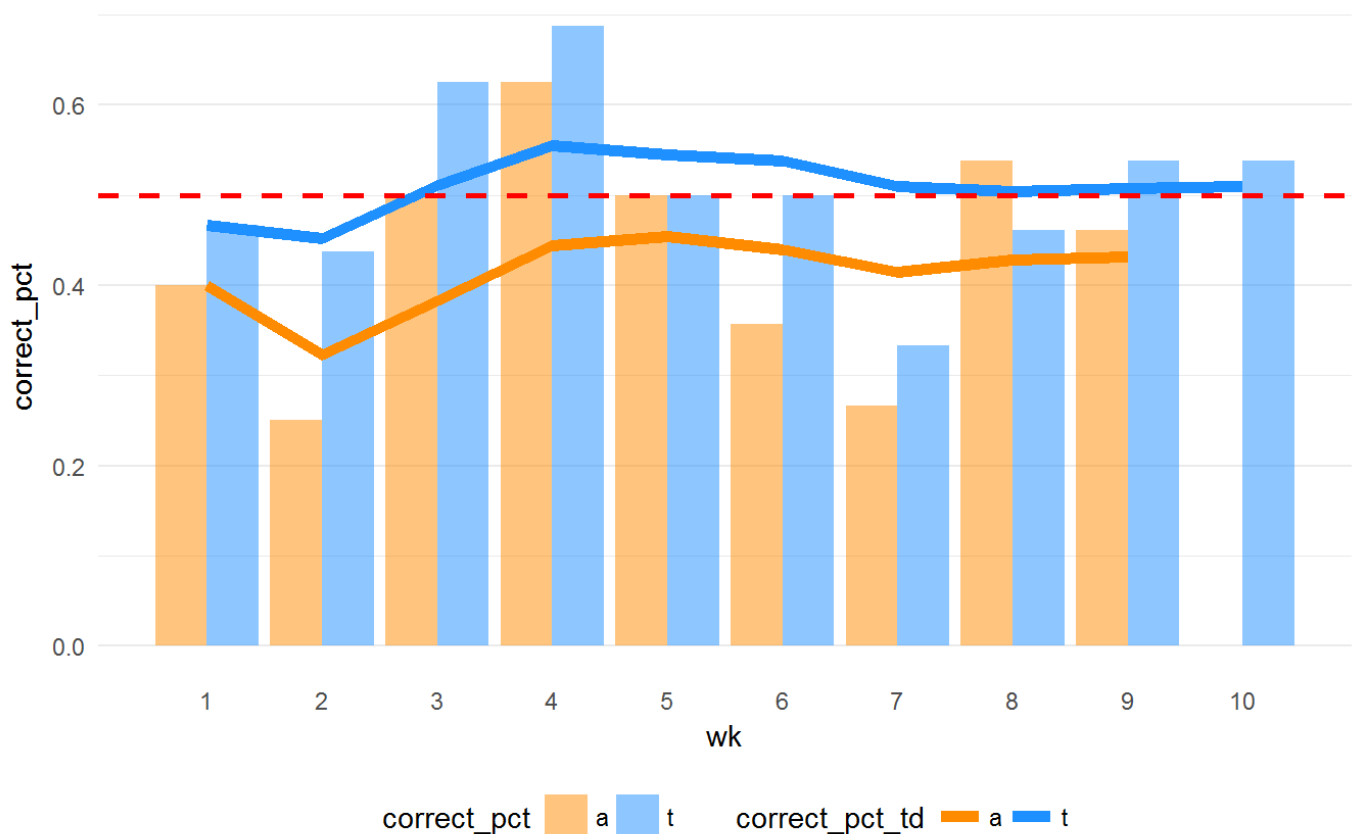
Games Count, By Week, for 2017



```
## # A tibble: 10 x 7
## # Groups:   season, person [2]
##   season    wk person correct incorrect correct_pct correct_pct_td
##   <dbl> <dbl> <chr>   <int>    <int>      <dbl>      <dbl>
## 1  2017     6     a       5       9      0.3571429    0.4395604
## 2  2017     6     t       7       7      0.5000000    0.5384615
## 3  2017     7     a       4      11      0.2666667    0.4150943
## 4  2017     7     t       5      10      0.3333333    0.5094340
## 5  2017     8     a       7       6      0.5384615    0.4285714
## 6  2017     8     t       6       7      0.4615385    0.5042017
## 7  2017     9     a       6       7      0.4615385    0.4318182
## 8  2017     9     t       7       6      0.5384615    0.5075758
## 9  2017    10     a      NA      13         NA         NA
##10  2017    10     t       7       6      0.5384615    0.5103448
```

## Accuracy of Game Picks, Against the Spread

Correct %, By Week, For 2017



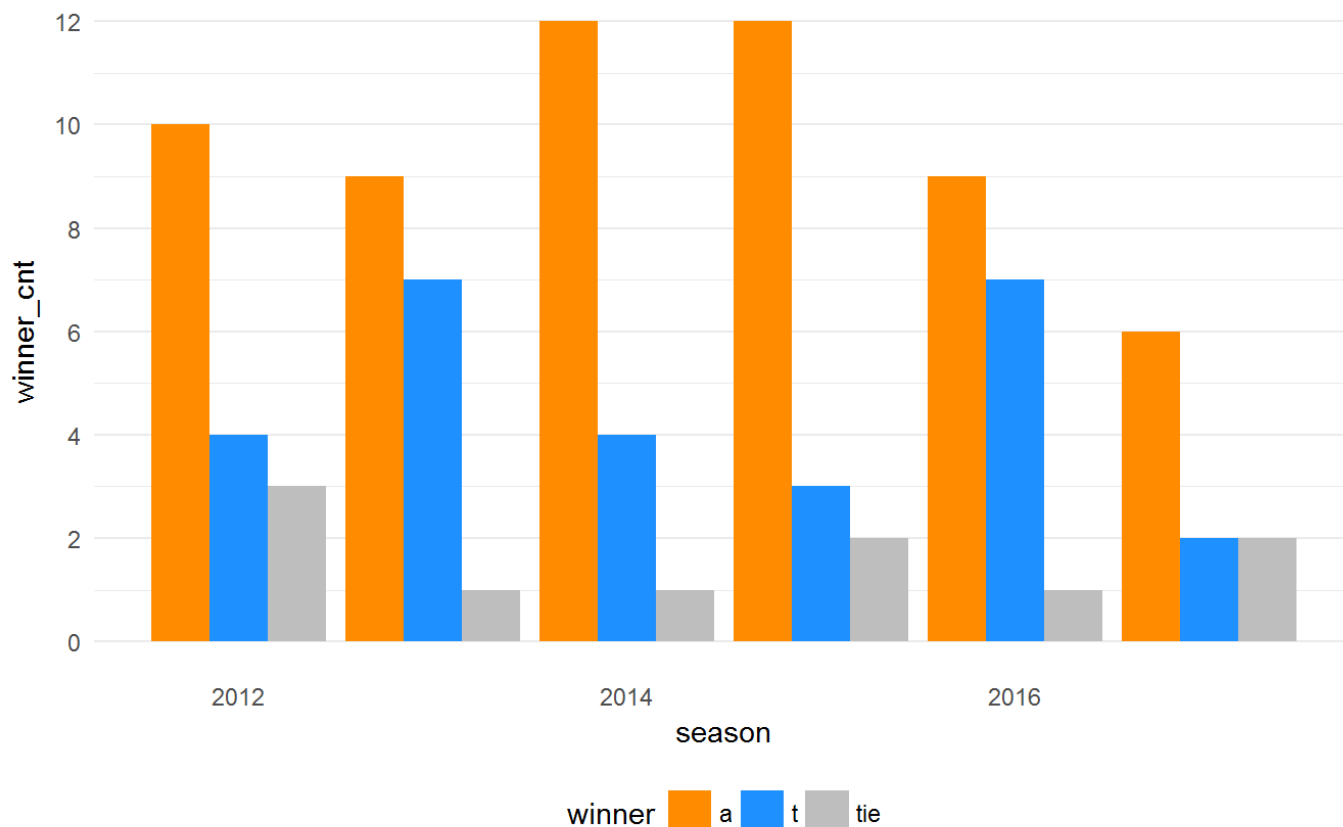
All Seasons

By Season

```
## # A tibble: 5 x 4
## # Groups:   season [5]
##   season      a      t    tie
##   <dbl> <int> <int> <int>
## 1  2013      9      7      1
## 2  2014     12      4      1
## 3  2015     12      3      2
## 4  2016      9      7      1
## 5  2017      6      2      2
```

## Head-to-Head "Guessing the Lines" Winner

Week Count, By Season, for 2012 - 2017



```
## # A tibble: 10 x 7
## # Groups:   season, person [2]
##   season    wk person correct incorrect correct_pct correct_pct_td
##   <dbl> <dbl> <chr>   <int>    <int>    <dbl>         <dbl>
## 1  2017      6      a        5        9  0.3571429    0.4395604
## 2  2017      6      t        7        7  0.5000000    0.5384615
## 3  2017      7      a        4       11  0.2666667    0.4150943
## 4  2017      7      t        5       10  0.3333333    0.5094340
## 5  2017      8      a        7        6  0.5384615    0.4285714
## 6  2017      8      t        6        7  0.4615385    0.5042017
## 7  2017      9      a        6        7  0.4615385    0.4318182
## 8  2017      9      t        7        6  0.5384615    0.5075758
## 9  2017     10      a      NA       13      NA          NA
## 10 2017     10      t        7        6  0.5384615    0.5103448
```

# Accuracy of Game Picks, Against the Spread

Correct %, By Season, for 2012 - 2017

