

# Super Store Sales Dashboard

Central

East

South

West

Sales

1.57M

Quantity

22K

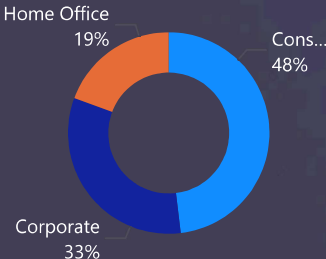
Profit

175.26K

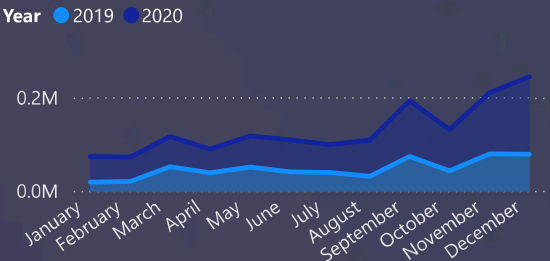
Average Delivery

3.93

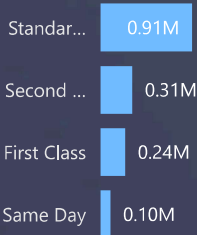
## Sum of Sales by Segment



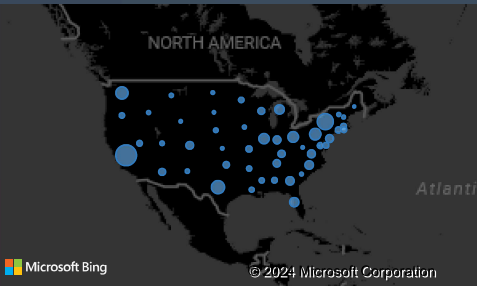
## Monthly Sales by YoY



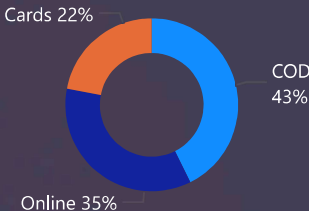
## Sales by Ship Mode



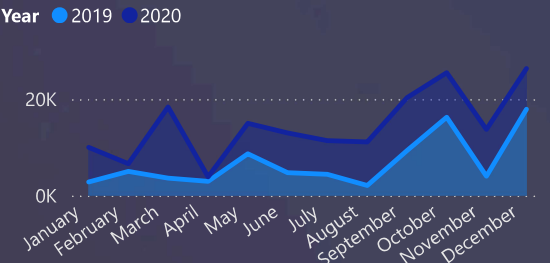
## Sum of Sales and Sum of Profit by State



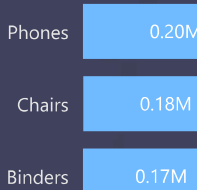
## Sum of Sales by Payment Mode



## Monthly profit by YoY



## Sales by SubCategory



## Sales by Category

