

Locust Test Report

Request Statistics

Type	Name	# Requests	# Fails	Average (ms)	Min (ms)	Max (ms)	Average size (bytes)	RPS	Failures/s
GET	/health/healthz	1301	0	2.15	0	61	15	7.87	0
GET	/health/ready	1301	0	1.8	1	41	54	7.87	0
GET	/health/ready (bootstrap)	10	0	68.5	43	85	54	0.06	0
GET	/health/startup	1301	0	1.2	0	45	15	7.87	0
POST	/pullRequest/create	3804	0	10.29	3	116	311	23.01	0
POST	/pullRequest/create (bootstrap)	10	0	18.91	10	24	328	0.06	0
POST	/pullRequest/merge	3802	0	3.31	1	64	313	23	0
POST	/pullRequest/reassign	3804	0	8.1	3	100	364	23.01	0
POST	/team/add	2459	0	10.89	3	155	151	14.88	0
POST	/team/add (bootstrap)	10	0	40.94	20	57	487	0.06	0
GET	/team/get	2458	0	3.35	1	75	142	14.87	0
GET	/team/{team_id}	2075	0	2.45	1	52	142	12.55	0
DELETE	/team/{team_id} (delete)	2075	0	1.71	1	46	0	12.55	0
POST	/team/{team_id}/members	2075	0	7.54	3	96	244	12.55	0
DELETE	/team/{team_id}/members/{user_id}	2075	0	2.49	1	64	0	12.55	0
POST	/users	2531	0	5.11	1	158	111	15.31	0
POST	/users (for team)	2075	0	3.25	1	122	118	12.55	0
GET	/users (list)	2531	0	40.56	2	252	278199.37	15.31	0
GET	/users/getReview	3804	0	6.58	2	165	15973.57	23.01	0
POST	/users/setIsActive	2531	0	4.06	1	80	121	15.31	0
GET	/users/{user_id}	2531	0	2.37	1	63	112	15.31	0
DELETE	/users/{user_id} (delete)	2530	0	2.69	1	56	0	15.31	0
Aggregated		47093	0	6.91	0	252	16380.32	284.9	0

Response Time Statistics

Method	Name	50%ile (ms)	60%ile (ms)	70%ile (ms)	80%ile (ms)	90%ile (ms)	95%ile (ms)	99%ile (ms)	100%ile (ms)
GET	/health/healthz	1	1	1	1	3	10	27	61
GET	/health/ready	1	1	1	1	2	5	17	41
GET	/health/ready (bootstrap)	84	84	84	85	85	85	85	85
GET	/health/startup	1	1	1	1	1	2	16	45
POST	/pullRequest/create	6	7	8	12	19	34	61	120
POST	/pullRequest/create (bootstrap)	21	22	23	24	24	24	24	24
POST	/pullRequest/merge	2	2	3	3	4	11	25	64
POST	/pullRequest/reassign	6	6	7	9	15	19	48	100
POST	/team/add	6	7	8	14	22	37	65	160
POST	/team/add (bootstrap)	40	40	54	57	57	57	57	57
GET	/team/get	2	2	2	3	4	14	29	75
GET	/team/{team_id}	2	2	2	2	3	5	17	52
DELETE	/team/{team_id} (delete)	1	1	1	2	2	3	15	46
POST	/team/{team_id}/members	4	4	6	14	16	18	51	96
DELETE	/team/{team_id}/members/{user_id}	2	2	2	2	3	5	18	64
POST	/users	2	3	3	4	13	18	43	160
POST	/users (for team)	2	2	2	3	4	11	31	120
GET	/users (list)	39	46	54	61	71	78	120	250
GET	/users/getReview	5	5	6	7	15	18	39	160
POST	/users/setIsActive	2	3	3	4	8	14	26	80
GET	/users/{user_id}	2	2	2	2	3	5	16	63
DELETE	/users/{user_id} (delete)	2	2	2	2	3	8	16	56
	Aggregated	3	4	5	7	16	30	66	250

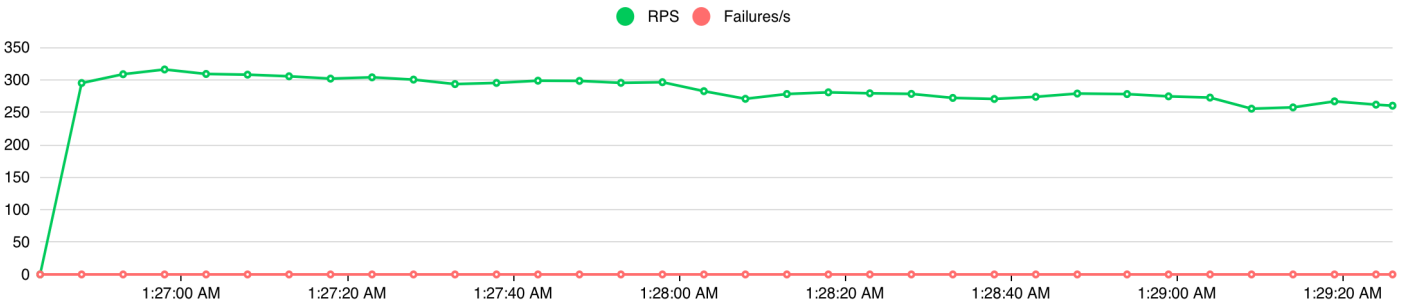
Failures Statistics

--

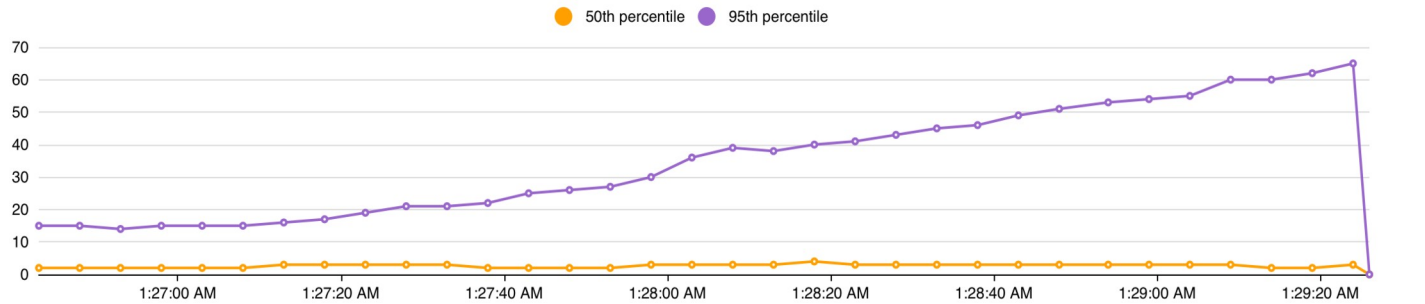
# Failures	Method	Name	Message
------------	--------	------	---------

Charts

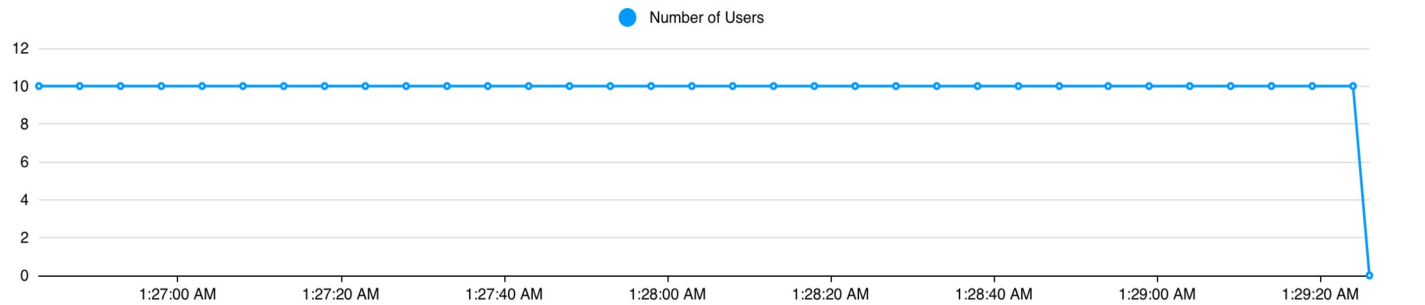
Total Requests per Second



Response Times (ms)



Number of Users



Final ratio

Ratio Per Class

- 100.0% ApiUser
 - 12.5% healthChecks
 - 37.5% pullRequestFlow
 - 25.0% teamCrudAndMembers
 - 25.0% userLifecycle

Total Ratio

- 100.0% ApiUser
 - 12.5% healthChecks
 - 37.5% pullRequestFlow
 - 25.0% teamCrudAndMembers
 - 25.0% userLifecycle