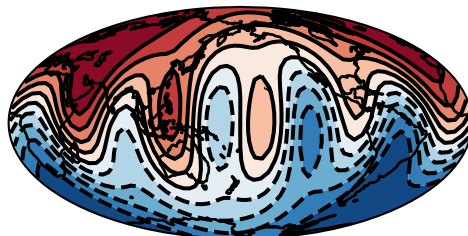
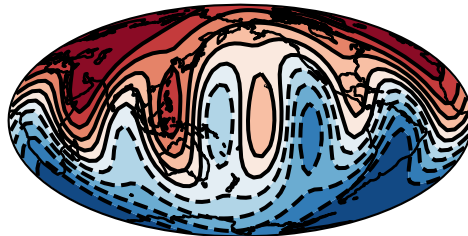


$dX/dt$



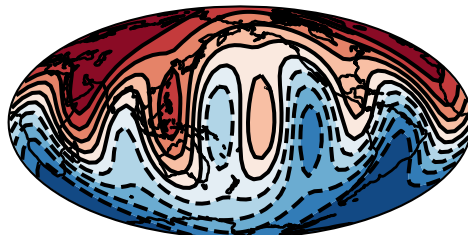
21.78  
10.89  
0.00  
-10.89  
-21.78 nT/yr

$dY/dt$



21.78  
10.89  
0.00  
-10.89  
-21.78 nT/yr

$dZ/dt$



21.78  
10.89  
0.00  
-10.89  
-21.78 nT/yr