


North Port-Sarasota-Bradenton, FL

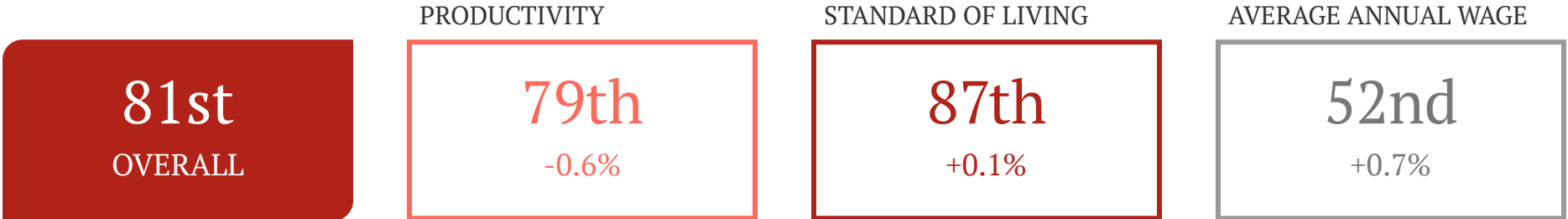
Rankings out of the 100 largest metropolitan areas

1st to 20th 21st to 40th 41st to 60th 61st to 80th 81st to 100th

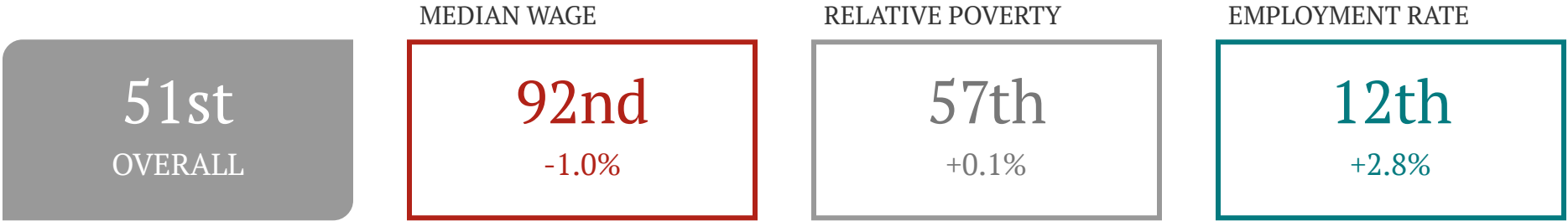
Growth in the North Port metropolitan area, 2015–16



Prosperity change in the North Port metropolitan area, 2015–16



Inclusion change in the North Port metropolitan area, 2015–16




North Port-Sarasota-Bradenton, FL

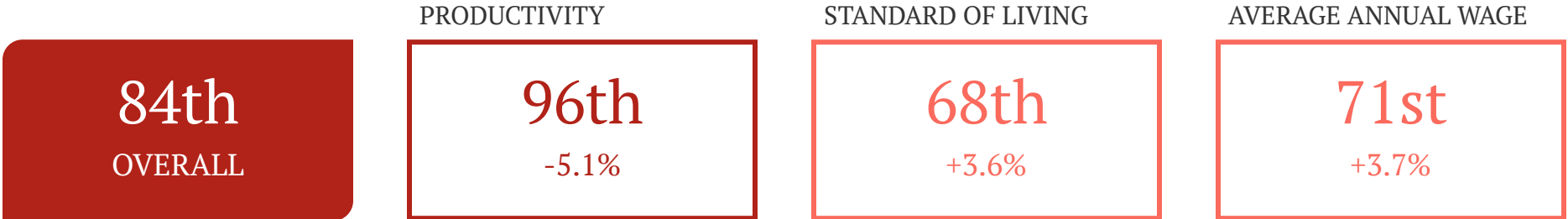
Rankings out of the 100 largest metropolitan areas

1st to 20th 21st to 40th 41st to 60th 61st to 80th 81st to 100th


Growth in the North Port metropolitan area, 2011–16



Prosperity change in the North Port metropolitan area, 2011–16



Inclusion change in the North Port metropolitan area, 2011–16

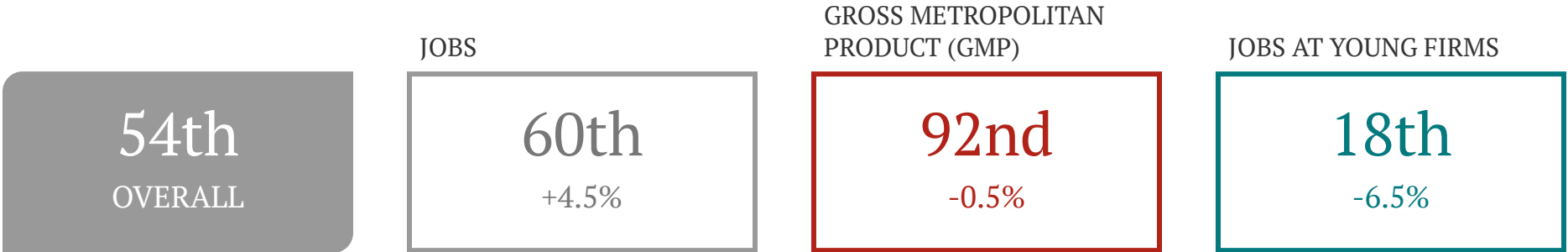


North Port-Sarasota-Bradenton, FL

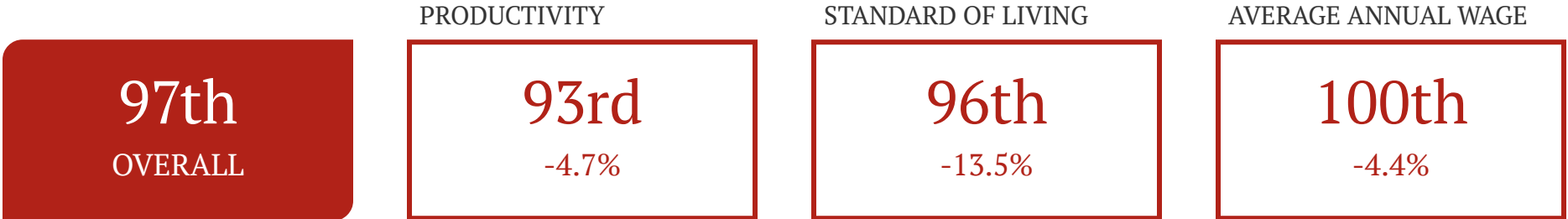
Rankings out of the 100 largest metropolitan areas

1st to 20th 21st to 40th 41st to 60th 61st to 80th 81st to 100th

Growth in the North Port metropolitan area, 2006–16



Prosperity change in the North Port metropolitan area, 2006–16



Inclusion change in the North Port metropolitan area, 2006–16

