

200

Count of Findings

39

Day to Respond (AVG)

Date Findings Issued

All



Study

All



Position

All

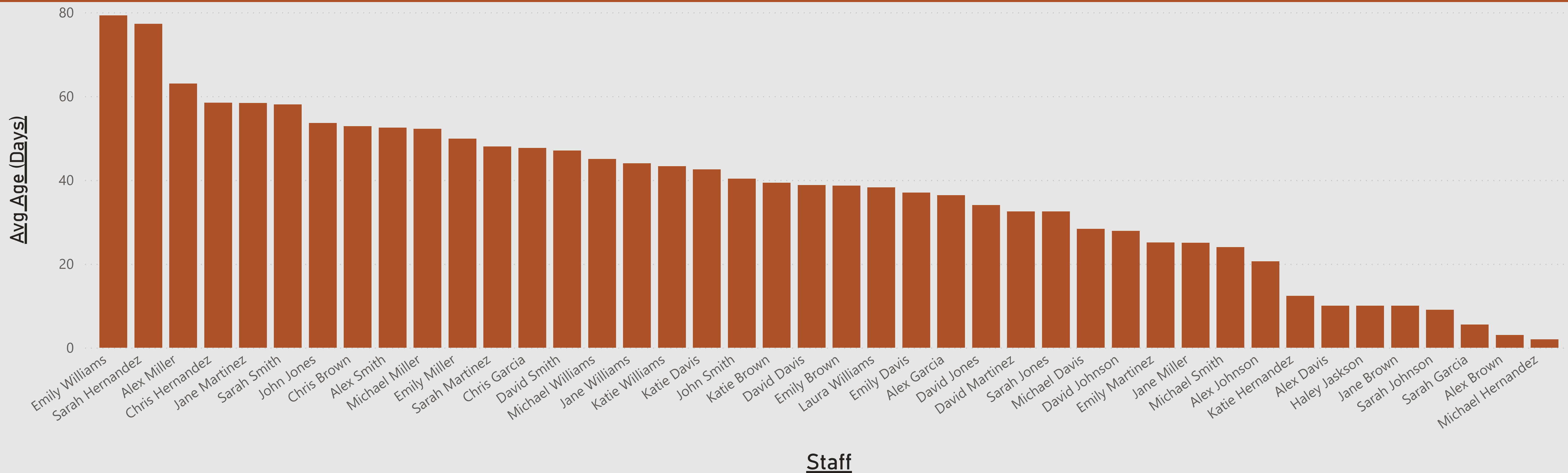


Completed

Pending

Responded

Age of Findings (AVG)



200

Count of Findings

39

Day to Respond (AVG)

Date Findings Issues

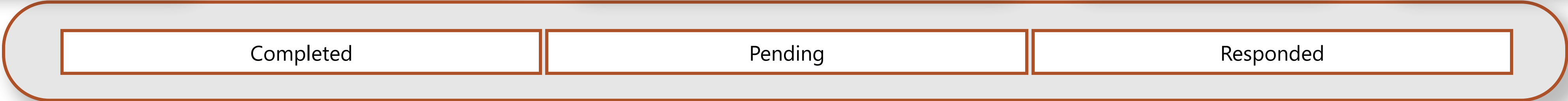
All

Study

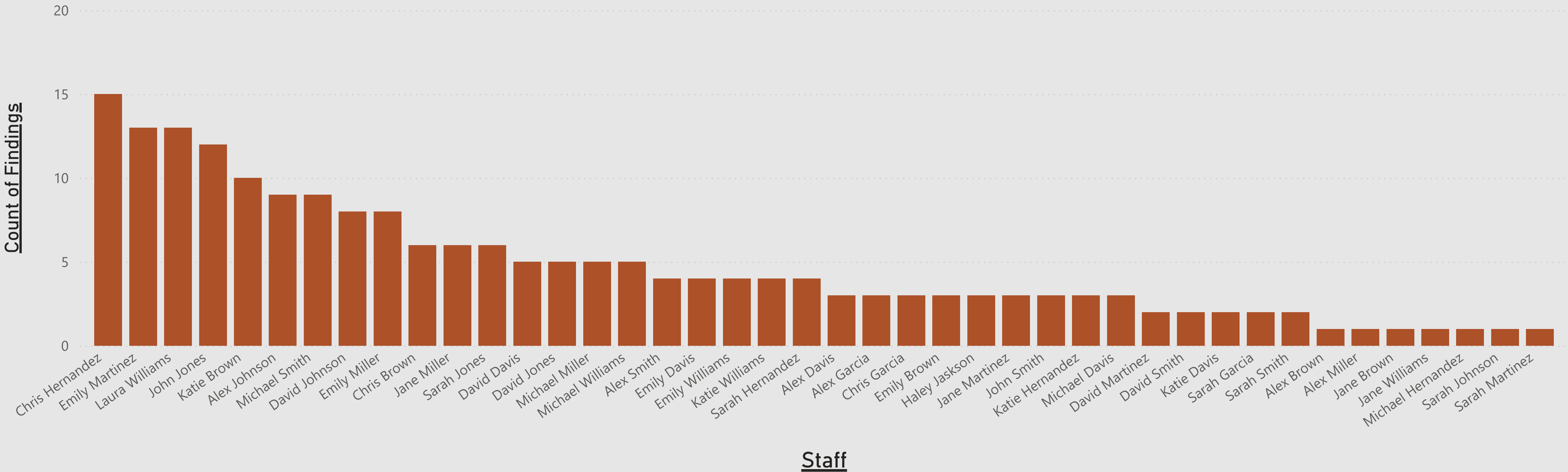
All

Position

All



Count of Findings



34%

Charts QC'd PCT

80

Chart Count Total

31

Chart Count QC'd

Date Findings Issued

All

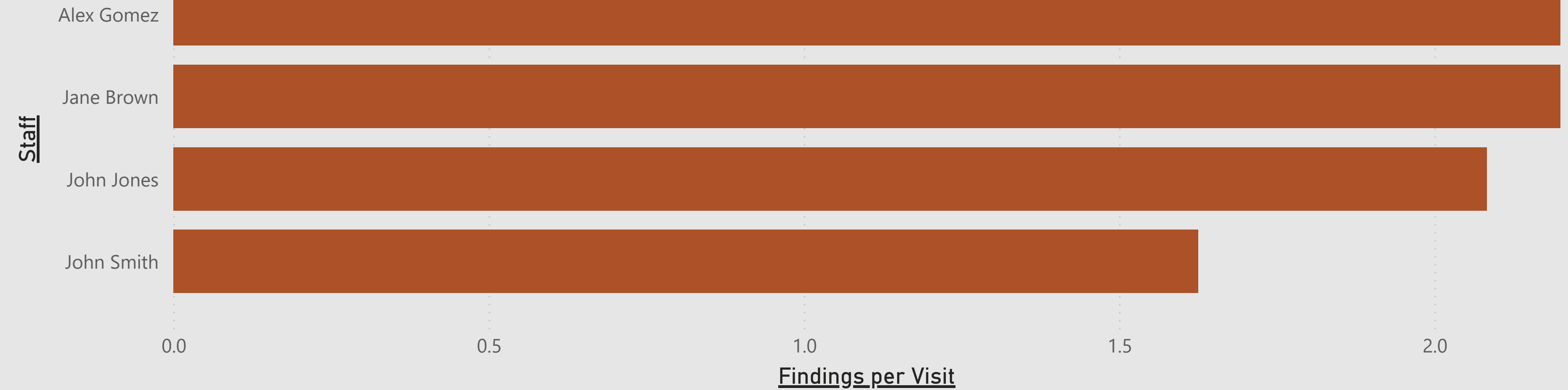


Study

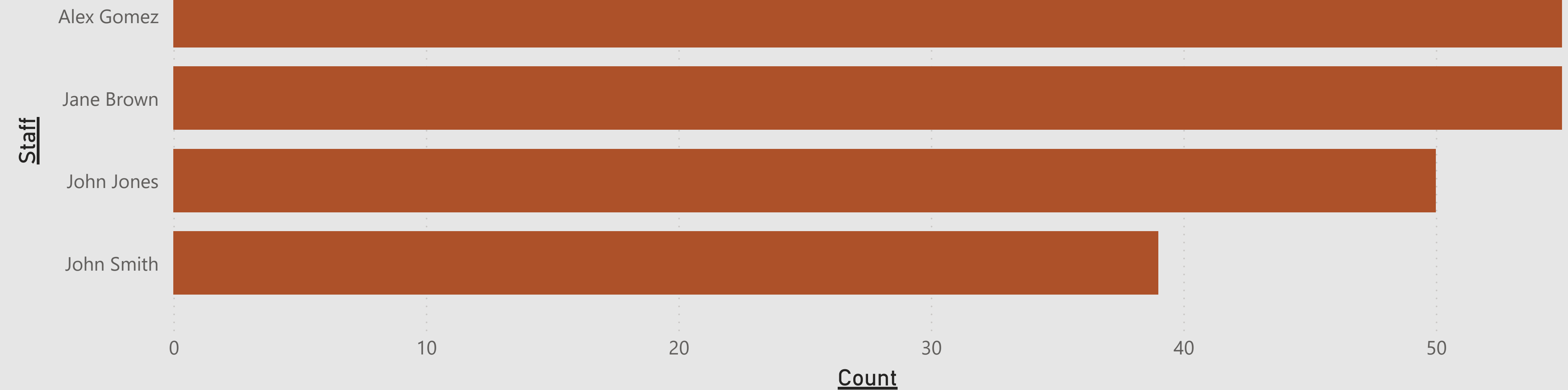
All



Findings Per Visit



Findings Count



Visit Date

All

Study

All

Subject

All

Visit

All

Staff

All

25

Pending Check In

24

Pending QC

31

QC Completed

Chart Metrics				
Study	Subject	Visit	Days from Visit to Check In	Days from Check In to QC
abc-123	abc-001	SCRN		
abc-123	abc-001	V1	2	7
abc-123	abc-002	EOS	5	6
abc-123	abc-002	V1	1	
abc-123	abc-002	V2	3	8
abc-123	abc-002	V7		
abc-123	abc-004	UNSCH		
abc-123	abc-007	V1	1	
pde-340	pde-002	UNSCH		
pde-340	pde-003	EOS	4	
pde-340	pde-003	V1	5	6
pde-340	pde-003	V7	5	7
pde-340	pde-004	SCRN	3	
pde-340	pde-004	UNSCH		
pde-340	pde-004	V1		

Date QC'd

All

Study

All

Subject

All

Visit

All

Staff

All

84

Pending Response

47

Pending Verification

68

Verification Completed

Findings Metrics					
Study	Subject	Visit	Findings Count	Response Count	Verify Count
abc-123	abc-001	V1	3	3	2
abc-123	abc-002	EOS	8	3	1
abc-123	abc-002	V2	2	2	1
pde-340	pde-003	V1	6	1	1
pde-340	pde-003	V7	6	2	1
pde-340	pde-005	SCRN	6	3	1
pde-340	pde-007	V7	4	1	1
voa-201	voa-001	SCRN	5	4	1
voa-201	voa-005	V1	5	2	
voa-201	voa-006	SCRN	14	7	6
voa-201	voa-007	V1	7	4	4
voa-201	voa-008	UNSCH	10	8	4
voa-201	voa-009	V1	11	5	4
voa-201	voa-009	V7	8	4	4
Total			199	115	68

Study

All

Date QC'd

All

31

Charts QC'd

26%

PCT Under 3 Days

4

Days to QC (AVG)

Turn Around Times				
Visit Key	Study	Subject Number	Visit	Turn Around Time
V50	wer-999	wer-007	SCRN	0
V90	yut-567	yut-007	V7	0
V60	yut-567	yut-002	PreScreen	1
V74	wer-999	wer-009	SCRN	2
V76	wer-999	wer-010	V2	2
V88	yut-567	yut-001	V2	2
V54	pde-340	pde-007	V7	2
V66	voa-201	voa-009	V7	2
V85	pde-340	pde-005	SCRN	3
V13	voa-201	voa-001	SCRN	3
V98	wer-999	wer-002	SCRN	3
V71	yut-567	yut-002	SCRN	3
V57	voa-201	voa-009	V1	3
V75	wer-999	wer-001	V1	3
V7	abc-123	abc-002	EOS	4
V37	voa-201	voa-006	SCRN	4
V95	wer-999	wer-010	SCRN	4
V61	yut-567	yut-008	SCRN	4
V33	pde-340	pde-003	V1	4
V87	voa-201	voa-005	V1	4
V20	wer-999	wer-010	V1	4

31

Count of Charts QC'd

Staff

All

Study

All

Date of Check In

All

Personal Verify Log

Check In Staff	Visit Key	Study	Subject Number	Visit	Finding Count	Major Findings	Critical Findings
Chris Hernandez	V4	abc-123	abc-002	V2	2	0	0
Sarah Garcia	V3	abc-123	abc-001	V1	3	0	1
Laura Williams	V60	yut-567	yut-002	PreScreen	4	1	0
Jane Martinez	V59	wer-999	wer-003	SCRN	4	0	0
Jane Brown	V54	pde-340	pde-007	V7	4	0	0
Emily Williams	V13	voa-201	voa-001	SCRN	5	0	0
Alex Garcia	V98	wer-999	wer-002	SCRN	5	0	0
Sarah Martinez	V74	wer-999	wer-009	SCRN	5	0	0
Michael Davis	V23	yut-567	yut-001	SCRN	5	0	1
Laura Williams	V71	yut-567	yut-002	SCRN	5	0	1
Emily Martinez	V87	voa-201	voa-005	V1	5	0	0
Emily Williams	V75	wer-999	wer-001	V1	5	1	0
Michael Hernandez	V39	wer-999	wer-010	V1	5	0	0
Emilv Martinez	V88	vut-567	vut-001	V2	5	0	0
Total					200	6	5

31

Count of Charts QC'd

Staff

All

Study

All

Dates

All

Personal Findings Log

Staff	Study	Subject	Visit	Task	Findings Count	Date	Time	Comments
John Jones	wer-999	wer-001	V1	QC	5	21 February, 2024	129	
Alex Gomez	pde-340	pde-003	V1	QC	6	3 May, 2024	85	
John Jones	yut-567	yut-002	SCRN	QC, QR	5	21 June, 2024	85	
Alex Gomez	pde-340	pde-005	SCRN	DE, QC	6	6 March, 2024	84	
Alex Gomez	wer-999	wer-010	V2	QR	7	20 November, 2024	84	
Jane Brown	wer-999	wer-002	SCRN	DE	5	1 April, 2024	83	
John Smith	voa-201	voa-001	SCRN	DE, QC	5	7 September, 2024	81	
Jane	yut-567	yut-001	SCRN	QC, QR	5	29 June, 2024	81	labs not filed

Total200