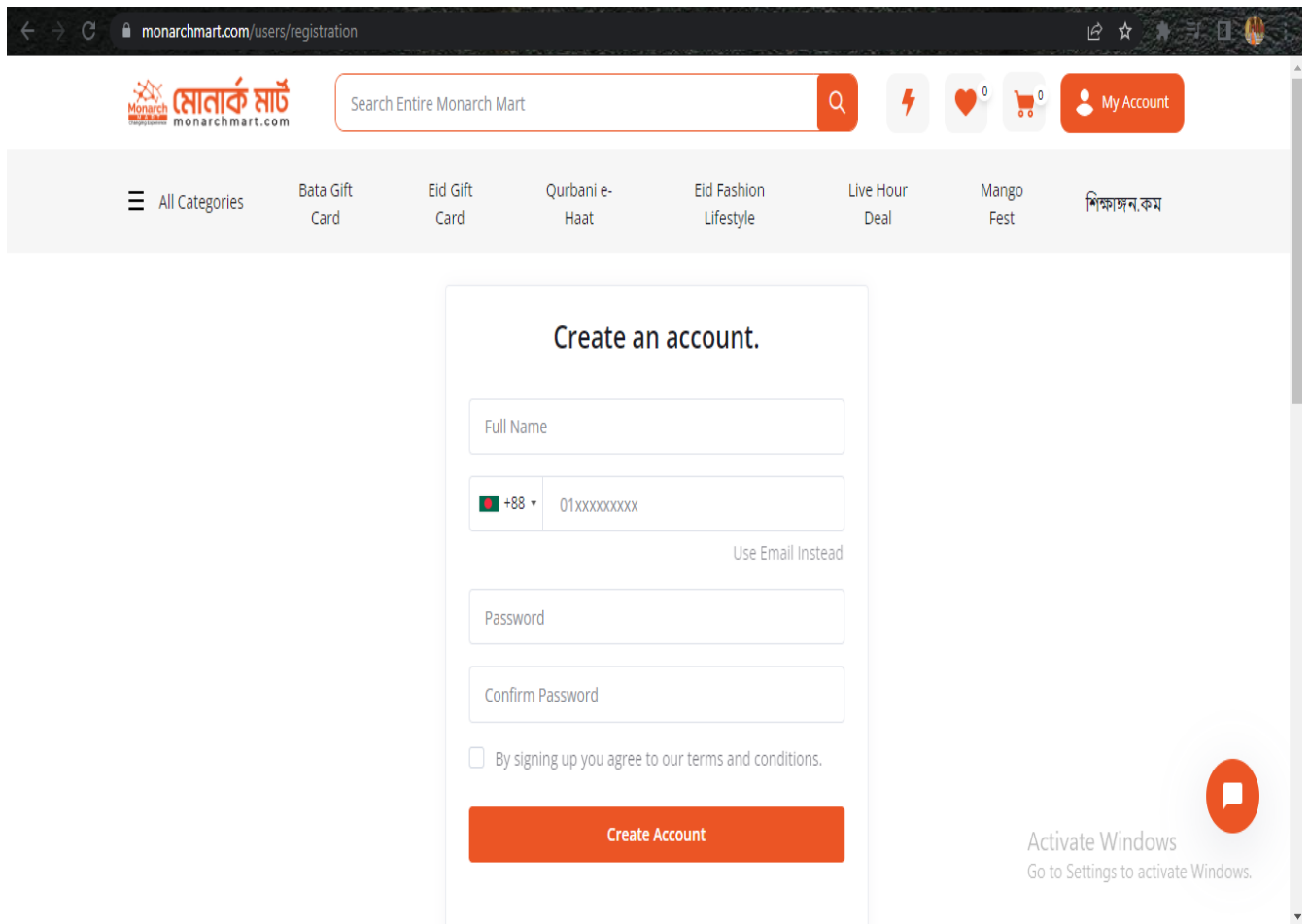


JIRA Project “Monarch Mart”

Step 1:

Open The Google Chrome Browser and Type the valid URL of Monarch Mart, Then Go to the Registration Section.



The screenshot shows the Monarch Mart website's registration page. The browser address bar displays 'monarchmart.com/users/registration'. The website header includes the Monarch Mart logo, a search bar, and navigation links for 'My Account', 'Bata Gift Card', 'Eid Gift Card', 'Qurbani e-Haat', 'Eid Fashion Lifestyle', 'Live Hour Deal', and 'Mango Fest'. The main content area features a 'Create an account.' form with fields for 'Full Name', 'Phone Number' (with a dropdown for '+88'), 'Password', and 'Confirm Password'. A checkbox for 'By signing up you agree to our terms and conditions.' is present. An orange 'Create Account' button is at the bottom of the form. A Windows activation watermark is visible in the bottom right corner.

monarchmart.com/users/registration

monarchmart.com

Search Entire Monarch Mart

My Account

All Categories

Bata Gift Card

Eid Gift Card

Qurbani e-Haat

Eid Fashion Lifestyle

Live Hour Deal

Mango Fest

শিক্ষাজনকম

Create an account.

Full Name

+88 01xxxxxxxxx

Use Email Instead

Password

Confirm Password

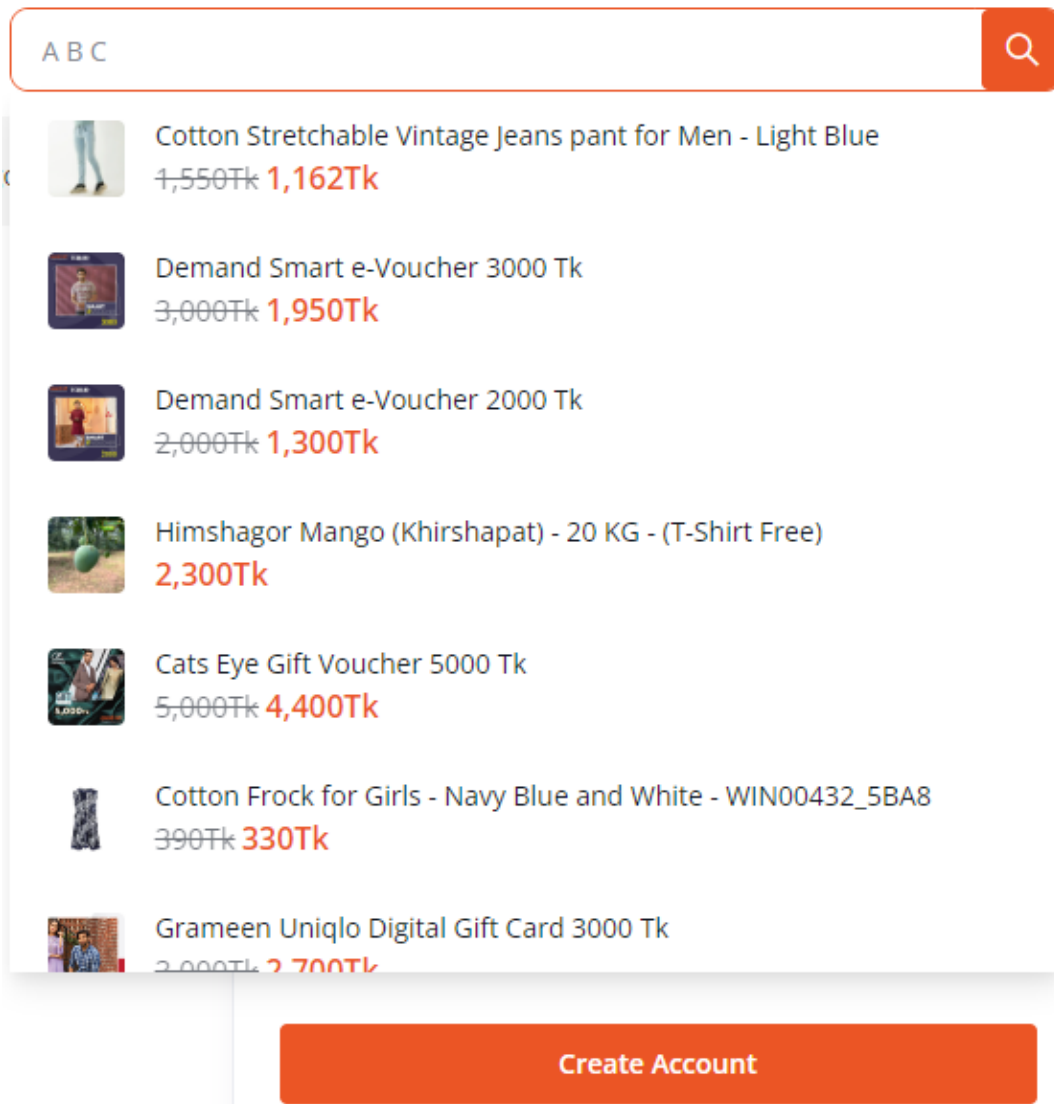
☐ By signing up you agree to our terms and conditions.

Create Account

Activate Windows
Go to Settings to activate Windows.

Step 2:

After Going to the Registration section of the Monarch Mart, Click on the Search Field, Typing on the Search Field the Valid Output should be shown, But Typing "A B C" the Output Should be No Result Found "A B C" but the Search Field is Showing some data, So It should be Fixed, So a Screenshot is taken of that Issue.



Step 3:

Go to JIRA account and Click on the Create Button, After That We Write Down the Summary of the Problem along with Description, Screenshot of the problem and assign it to developer.

Create issue Import issues ...

Summary *

Search Field problem in searching Product

Description

Normal text ▼ **B** *I* ... A ▼ ☰ ☷ 🔗 📎 @ 😊 🔲 ⏏ ℹ + ▼

1. Enter on Google Chrome
2. Enter Valid URL
3. Enter Monarch Mart Site
4. Click on the Search Field
5. Observation:- The Search Field Donot Show the Proper Output or Result

☐ Create another issue Cancel Create

Step 4:

Developer have the Issue by his/her email, after having the email the developer click on “View Issue” and go through the JIRA website and Developer have it on “To Do” mode

The screenshot displays a JIRA issue page. The breadcrumb trail at the top reads 'Projects / [Avatar] Md Afjal Sharif / Add epic / MAS-6'. The issue title is 'Search Field problem in searching Product'. Below the title are icons for attachments, a hierarchy, and a link. The 'Description' section contains a numbered list: 1. Enter on Google Chrome, 2. Enter Valid URL, 3. Enter Monarch Mart Site, 4. Click on the Search Field, and 5. Observation:- The Search Field Donot Show the Proper Output or Result. The 'Attachments (1)' section shows two files: 'Demand Grant a voucher 2000 Tk' and 'Gramamam Credit Digital Gift Card 2000 Tk', both with a size of 1.000TK. A comment box at the bottom is associated with user 'AS' and contains the text 'Add a comment...'. A 'Pro tip' message states 'press M to comment'. On the right sidebar, the 'To Do' tab is selected. It includes a 'Pinned fields' section with instructions to click a pin icon next to a field label. The 'Details' section shows the 'Assignee' as 'AS Afjal Sharif', 'Labels' as 'None', 'Sprint' as 'MAS Sprint 4', 'Story point estimate' as 'None', and 'Reporter' as 'AO Afjal Sharif Opu'.

Projects / [Avatar] Md Afjal Sharif / Add epic / MAS-6

Search Field problem in searching Product

[Attachment icon] [Hierarchy icon] [Link icon]

Description

1. Enter on Google Chrome
2. Enter Valid URL
3. Enter Monarch Mart Site
4. Click on the Search Field
5. Observation:- The Search Field Donot Show the Proper Output or Result

Attachments (1) ... +

- [Image] Demand Grant a voucher 2000 Tk
Subsize: 1.000TK
- [Image] Gramamam Credit Digital Gift Card 2000 Tk
Subsize: 1.000TK

[Avatar] AS Add a comment...

Pro tip: press **M** to comment

To Do ▾

Pinned fields ✕

Click on the 📌 next to a field label to start pinning.

Details ^

Assignee
[Avatar] AS Afjal Sharif

Labels
None

Sprint
MAS Sprint 4

Story point estimate
None




Reporter
[Avatar] AO Afjal Sharif Opu

Step 5:

On the Tester Side, the Tester will have it on “To Do mode”, if developer change it from his/her side then the tester will have that changed

Projects / Md Afjal Sharif

MAS Sprint 4


   19 days remaining

Complete sprint

...


AO

AS




GROUP BY


None


 Insights


TO DO 1 ISSUE


Car


 Demand Smart e-voucher 3030 Tk
৳৳৳৳৳৳ 1,950Tk


 Gramen Uniqlo Digital Gift Card 2000 Tk
৳৳৳৳৳৳ 1,800Tk

 Focalure Bangladesh Digital Gift Card 3000 Tk
৳৳৳৳৳৳ 2,550Tk

 Bata Digital Gift Card 3000 Tk
৳৳৳৳৳৳ 2,250Tk

 SaRa Lifestyle Digital Gift Card 500 Tk
৳৳৳৳৳ 450Tk

 Focalure Bangladesh Digital Gift Card 2000 Tk
৳৳৳৳৳৳ 1,700Tk

 Demand Smart e-Voucher 2030 Tk
৳৳৳৳৳৳ 1,300Tk

Search Field problem in searching Product

MAS-6



AS


IN PROGRESS

DONE ✓




Step 6:

Developer Now accept this Bug and start working on it so Developer now change this on “In progress” mode

Projects /  Md Afjal Sharif /  Add epic /

 MAS-6




Search Field problem in searching Product




Description


1. Enter on Google Chrome
2. Enter Valid URL
3. Enter Monarch Mart Site
4. Click on the Search Field
5. Observation:- The Search Field Donot Show the Proper Output or Result





Attachments (1)






Add a comment...

Pro tip: press  to comment

 1   


In Progress ▾

Pinned fields ✕

Click on the  next to a field label to start pinning.

Details ^

Assignee

 Afjal Sharif

Labels

None


Sprint

MAS Sprint 4

Story point estimate

None

Reporter

 Afjal Sharif Opu

Step 7:

After Changing the Mode “In Progress” by the Developer, The Tester will also have this mode change and he/she will also have this mode on “In Progress”

The screenshot displays a Jira project board for 'MAS Sprint 4' by 'Md Afjal Sharif'. The board is currently in 'In Progress' mode, with a '19 days remaining' timer and a 'Complete sprint' button. The board is divided into three columns: 'TO DO', 'IN PROGRESS 1 ISSUE', and 'DONE'. The 'IN PROGRESS' column contains a single issue, 'MAS-6', which is a bug report titled 'Search Field problem in searching Product'. The issue details show a search bar with the text 'Car' and a list of product suggestions, including 'Demand Smart e-voucher 3000 Tk', 'Grammen Uniqlo Digital Gift Card 2000 Tk', 'Foculture Bangladesh Digital Gift Card 3000 Tk', 'Bata Digital Gift Card 5000 Tk', 'Sara Lifestyle Digital Gift Card 500 Tk', 'Foculture Bangladesh Digital Gift Card 2000 Tk', and 'Demand Smart e-voucher 2000 Tk'. The issue is assigned to 'AS' (Afjal Sharif) and has a red status icon. The 'TO DO' column is empty, and the 'DONE' column is also empty.

Projects / Md Afjal Sharif

MAS Sprint 4

19 days remaining Complete sprint ...

GROUP BY None Insights

TO DO

IN PROGRESS 1 ISSUE

Car

- Demand Smart e-voucher 3000 Tk 3,000Tk
- Grammen Uniqlo Digital Gift Card 2000 Tk 2,000Tk
- Foculture Bangladesh Digital Gift Card 3000 Tk 3,000Tk
- Bata Digital Gift Card 5000 Tk 5,000Tk
- Sara Lifestyle Digital Gift Card 500 Tk 500Tk
- Foculture Bangladesh Digital Gift Card 2000 Tk 2,000Tk
- Demand Smart e-voucher 2000 Tk 2,000Tk

Search Field problem in searching Product

MAS-6 AS

DONE ✓

Step 8:

Developer Now Finished this Bug and stop working on it so Developer now change this on “Done” mode

Projects / Md Afjal Sharif / Add epic /

MAS-6

Search Field problem in searching Product

Description

1. Enter on Google Chrome
2. Enter Valid URL
3. Enter Monarch Mart Site
4. Click on the Search Field
5. Observation:- The Search Field Donot Show the Proper Output or Result

Attachments (1) ... +

AS

Add a comment...

Pro tip: press **M** to comment

1 ...

Done ▾

✓ Done

Pinned fields

Click on the next to a field label to start pinning.

Details

Assignee

Afjal Sharif

Labels

None

Sprint

MAS Sprint 4

Story point estimate

None

Reporter

Afjal Sharif Opu

Step 9:

After Changing the Mode “Done” by the Developer, The Tester will also have this mode change and he/she will also have this mode on “Done”

Projects / Md Afjal Sharif

MAS Sprint 4



19 days remaining

Complete sprint



GROUP BY

None ▾

Insights


TO DO

IN PROGRESS

DONE 1 ISSUE ✓

- Car
-  Demand Smart e-Voucher 3030 Tk
0.0000Tk 1,950Tk
 -  Gramreen Uniqlo Digital Gift Card 2000 Tk
0.0000Tk 1,800Tk
 -  Focalure Bangladesh Digital Gift Card 3000 Tk
0.0000Tk 2,550Tk
 -  Bata Digital Gift Card 3000 Tk
0.0000Tk 2,250Tk
 -  SaRa Lifestyle Digital Gift Card 500 Tk
0.0000Tk 450Tk
 -  Focalure Bangladesh Digital Gift Card 2000 Tk
0.0000Tk 1,700Tk
 -  Demand Smart e-Voucher 2030 Tk
0.0000Tk 1,390Tk

Search Field problem in
searching Product

 MAS-6



AS

Step 10:

After Making this mode on “Done”, the Tester will have his mode on “Done” and This Bug will Automatically Vanished from Tester Side

