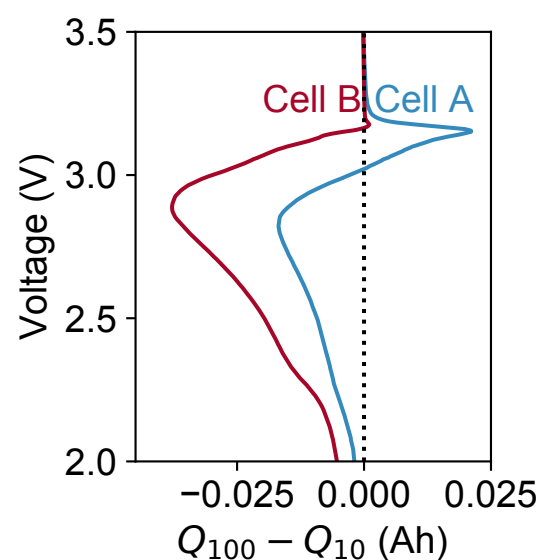
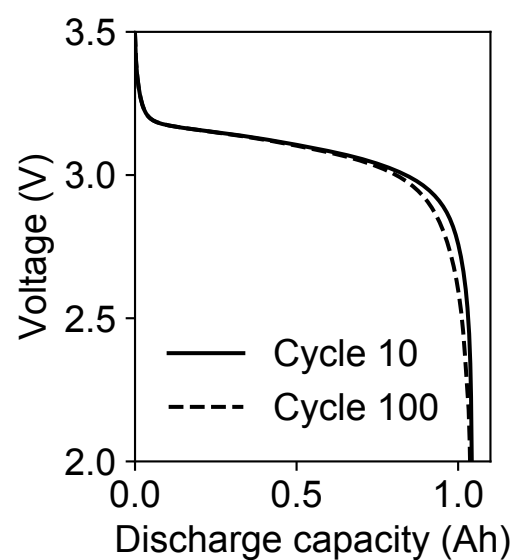
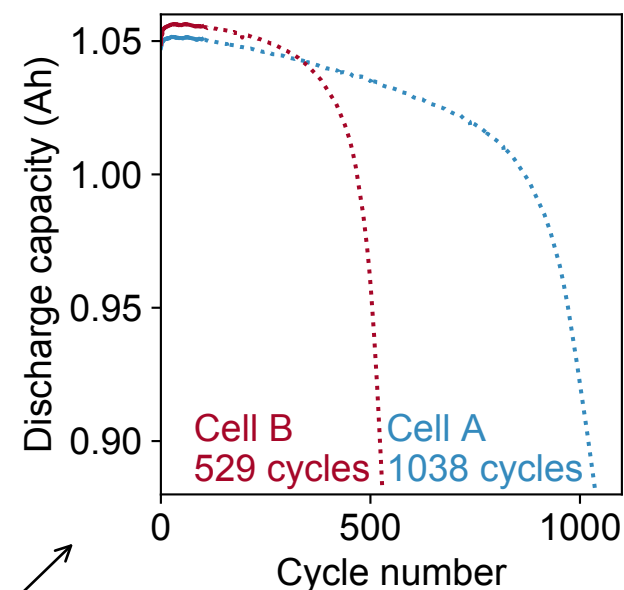


Capacity features
(from first 100 cycles)

- $Q_{discharge, 2}$
- $\max(Q_{discharge}) - Q_{discharge, 2}$



Voltage features
(from first 100 cycles)

- $\log_{10}(|\min(\Delta Q_{100-10}(V))|)$
- $\log_{10}(|\text{var}(\Delta Q_{100-10}(V))|)$
- $\log_{10}(|\text{skew}(\Delta Q_{100-10}(V))|)$

