

Meal Demand Forecasting Dashboard

Current predicted order demand for the kingdom.

Date: 2024-08-07

Number of Future Weeks: 12

Future Weeks: [146, 147, 148, 149, 150, 151, 152, 153, 154, 155, 156, 157]

Summary

Total Order Demand

8,832,870

↓ -0.7%

Num Cities

76

Num Meals

51

Weekly Forecasted Demand

Select City

All Cities

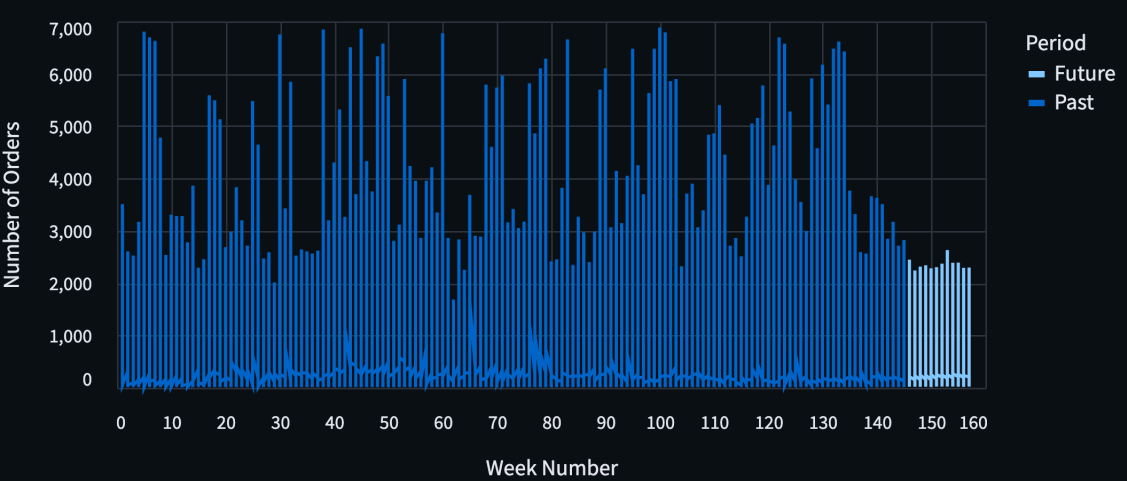


Select Meal

All Meals












Order Predictions (Aggregated)






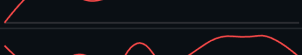






City	Meal	146	147	148	149	150	151	152	153	154
Aldersshade	Apple and Raisin Bread	499	434	375	408	405	425	379	381	425
Aldersshade	Baked Apple with Cinnamon	315	388	455	392	391	432	420	432	455
Aldersshade	Baked Potato with Chives	380	385	403	414	418	417	393	434	403
Aldersshade	Barley and Mushroom Risotto	90	95	100	93	90	95	95	98	95
Aldersshade	Basil and Tomato Soup	170	160	184	168	165	174	166	180	184
Aldersshade	Beef and Ale Stew	724	736	741	734	754	764	759	714	736
Aldersshade	Braised Oxen Tail	854	884	857	877	839	892	868	808	736
Aldersshade	Carrot and Parsnip Mash	40	41	44	41	44	46	49	50	44
Aldersshade	Cheese and Onion Tart	800	845	1,222	1,097	1,227	1,244	1,370	1,256	1,400
Aldersshade	Crab Cakes with Lemon Butter	604	693	709	691	678	663	694	727	709

Top Cities

City	Forecasted Orders	Forecasted Orders Trend
Briarwood	345028	
Kingsholm	311304	
Greenshade	290006	
Invermere	262614	
Mirthwood	233040	
Stormwatch	231626	
Tanglewood	218475	
Aldersshade	214087	
Thornfield	183493	
Quillbrook	181777	

Top Meals

Meal	Forecasted Orders	Forecasted Orders Trend
Mushroom Stew	650215	
Cheese and Onion Tart	548384	
Braised Oxen Tail	489253	
Fish and Chips	488500	
Pumpkin Soup	465154	
Crab Cakes with Lemon Butter	378052	
Sage and Onion Porridge	375742	
Dwarven Meat Pie	360582	
Spit-Roasted Quail	336985	
Vegetable Stir-Fry	332430	

Highest Demand

Highest Demand City

Briarwood

Number of Orders

345,029

↑ 2.8%

Highest Demand Meal

Mushroom Stew

Number of Orders

650,215

↑ 2.2%

Lowest Demand

Lowest Demand City

Elmswood

Number of Orders

43,723

↑ 22.9%

Lowest Demand Meal

Carrot and Parsnip ...

Number of Orders

22,738

↑ 8.7%

Demand Distribution

City Meal Heatmap

