



Capital Insights is a Power BI driven stock market analytics platform that transforms raw market data into clear, actionable insights. It helps users track trends, analyze performance, and make informed investment decisions through interactive dashboards.

[Home](#)[Analysis](#)[Candlestick](#)



## Choose your Stock

Muthoot Finance Limited

## Enter Date Range

15-12-2020

14-01-2026



## Stock Information

Symbol

MUTHOOTFIN

ISIN Number

INE414G01012

Date of Listing

06 May 2011

LAST HIGH/LOW

3,954.30 3,888.00

LAST OPEN/CLOSE

3,936.00 3,938.10

VOLUME

2,91,366

PERCENTAGE CHANGE

234.92%

## Volume by Trade Date

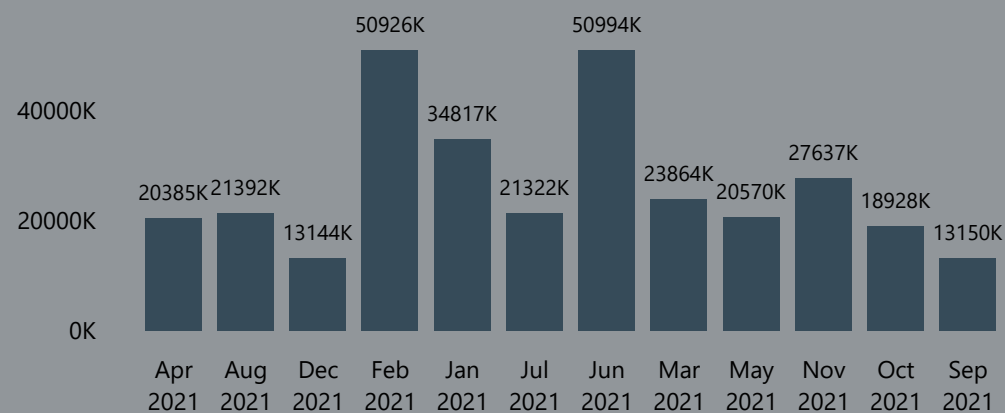
Monthly & Quarterly

Year

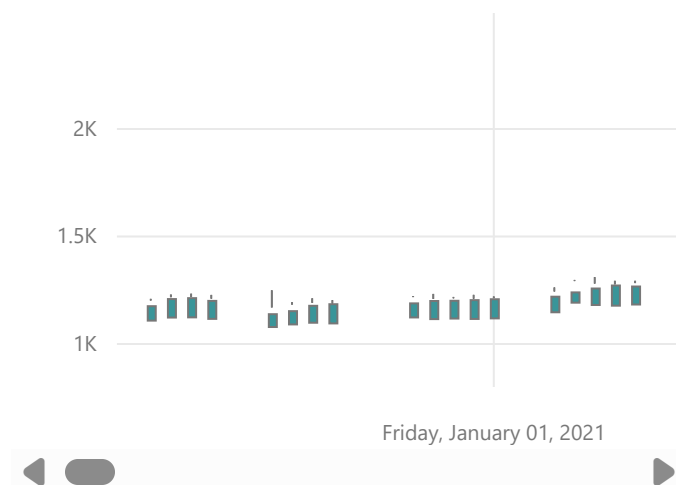
2021

Month Year

Quarter



## CandleStick Visualisation



## Top 5 Gainers

INDOTHAI	11674.55%
THOMASCOTT	5711.67%
CCCL	5410.00%
NPST	5380.58%
WEL	5243.91%

## Top 5 Losers

SELMC	-98.86%
FLFL	-98.30%
AGSTRA	-97.45%
WAAREEINDO	-96.95%
GATECHDVR	-96.81%

52 Week High

3,995.00

52 Week Low

2,060.00

- 🔍 Search
- 20 Microns Limited
- 21st Century Management S...
- 360 ONE WAM LIMITED
- 3i Infotech Limited
- 3M India Limited
- 3P Land Holdings Limited
- 5Paisa Capital Limited
- 63 moons technologies limit...
- A B Cotspin India Limited
- A B Infrabuild Limited
- A2Z Infra Engineering Limited
- AAA Technologies Limited
- Aadhar Housing Finance Lim...

# Stocks Candle Stick Visualization



MUTHOOTFIN

1Y 3M 5Y 6M 7D Max YTD

3,802.60 223.39% 2.23



Friday, January 01, 2021



Search

20 Microns Limited

21st Century Management S...

360 ONE WAM LIMITED

3i Infotech Limited

3M India Limited

3P Land Holdings Limited

5Paisa Capital Limited

63 moons technologies limit...

A B Cotspin India Limited

A B Infrabuild Limited

A2Z Infra Engineering Limited

AAA Technologies Limited

Aadhar Housing Finance Lim...

Stocks Candle Stick Visualization



MUTHOOTFIN

1Y

3M

5Y

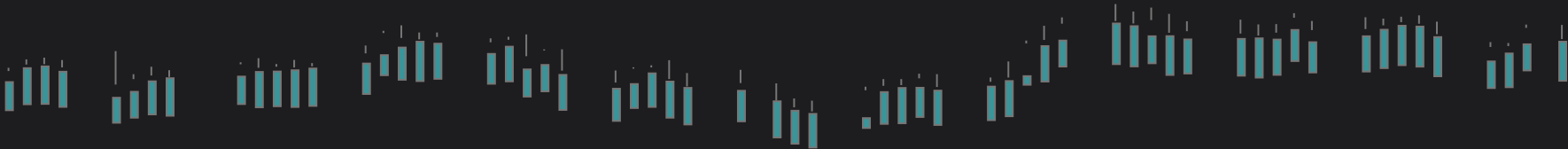
6M

7D

Max

YTD

3,802.60 223.39% 2.23



Friday, January 01, 2021

