


# Airline Booking App – InDiSky

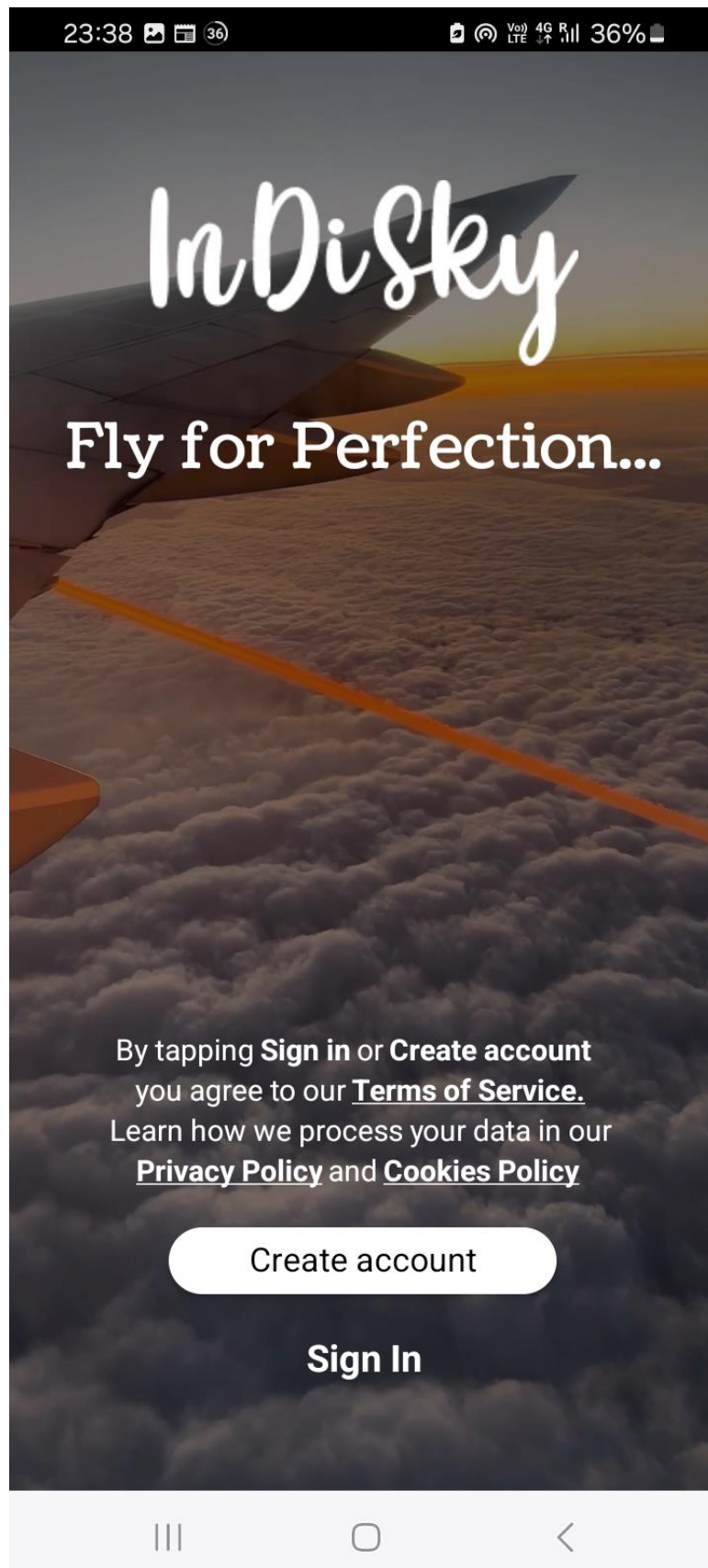
App Logo



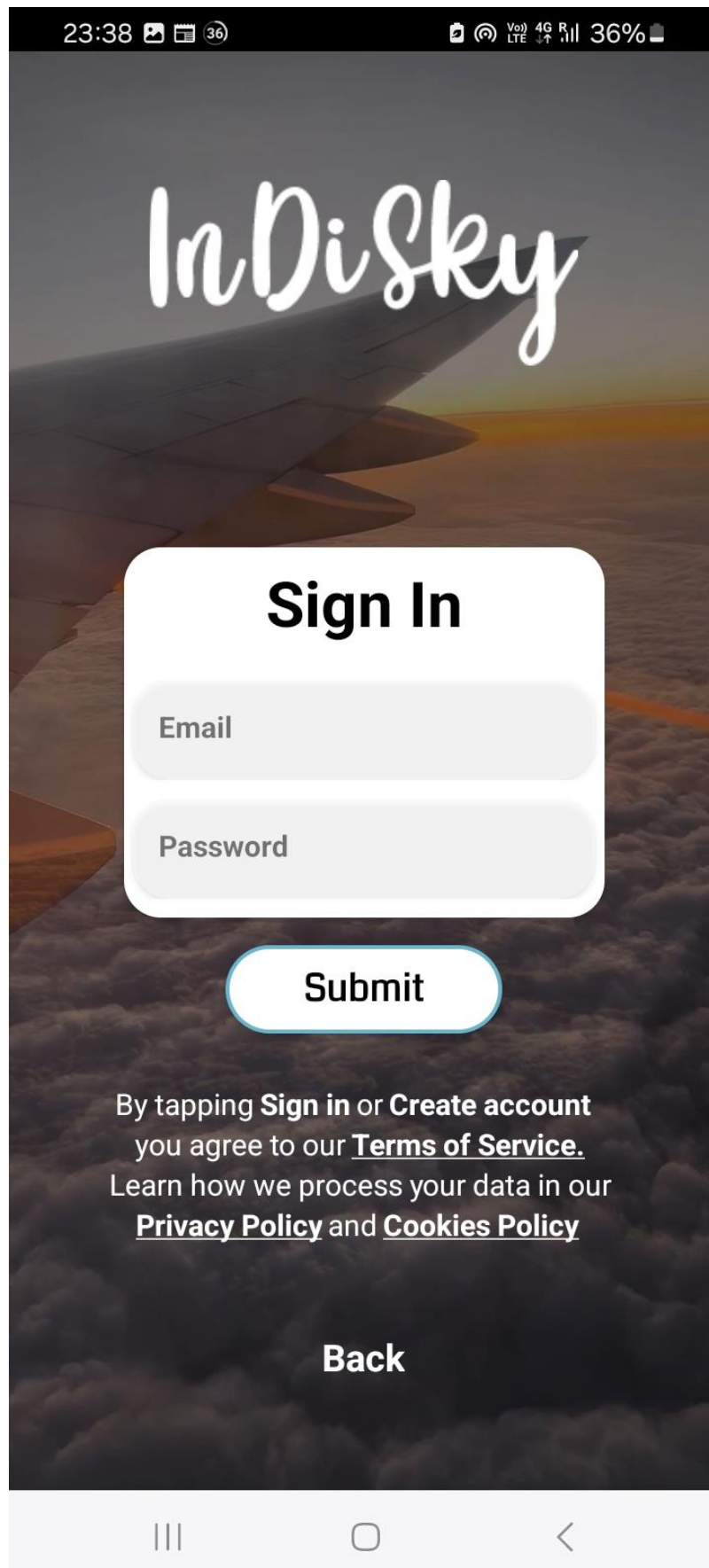
Flash Screen



## Home Screen (Logged Out)



## Sign-in

The image shows a mobile app interface for signing in. The background is a dark, atmospheric photo of an airplane wing flying over a sea of clouds at sunset or sunrise. The app's logo, 'InDiSky', is written in a white, cursive script at the top. Below the logo, a white rounded rectangle contains the 'Sign In' title and two input fields for 'Email' and 'Password'. A blue-outlined 'Submit' button is positioned below these fields. At the bottom of the white rectangle, there is a paragraph of text about terms of service and privacy policies. Below the white rectangle, the word 'Back' is centered. The very bottom of the screen features a standard Android navigation bar with three icons: a square, a circle, and a triangle.

23:38 36% 4G LTE

# InDiSky

## Sign In




Submit
























By tapping **Sign in** or **Create account** you agree to our [Terms of Service](#).  
Learn how we process your data in our [Privacy Policy](#) and [Cookies Policy](#)

Back

## Create Account

23:39





36%

# InDiSky

### Sign Up

Name

Email

Password

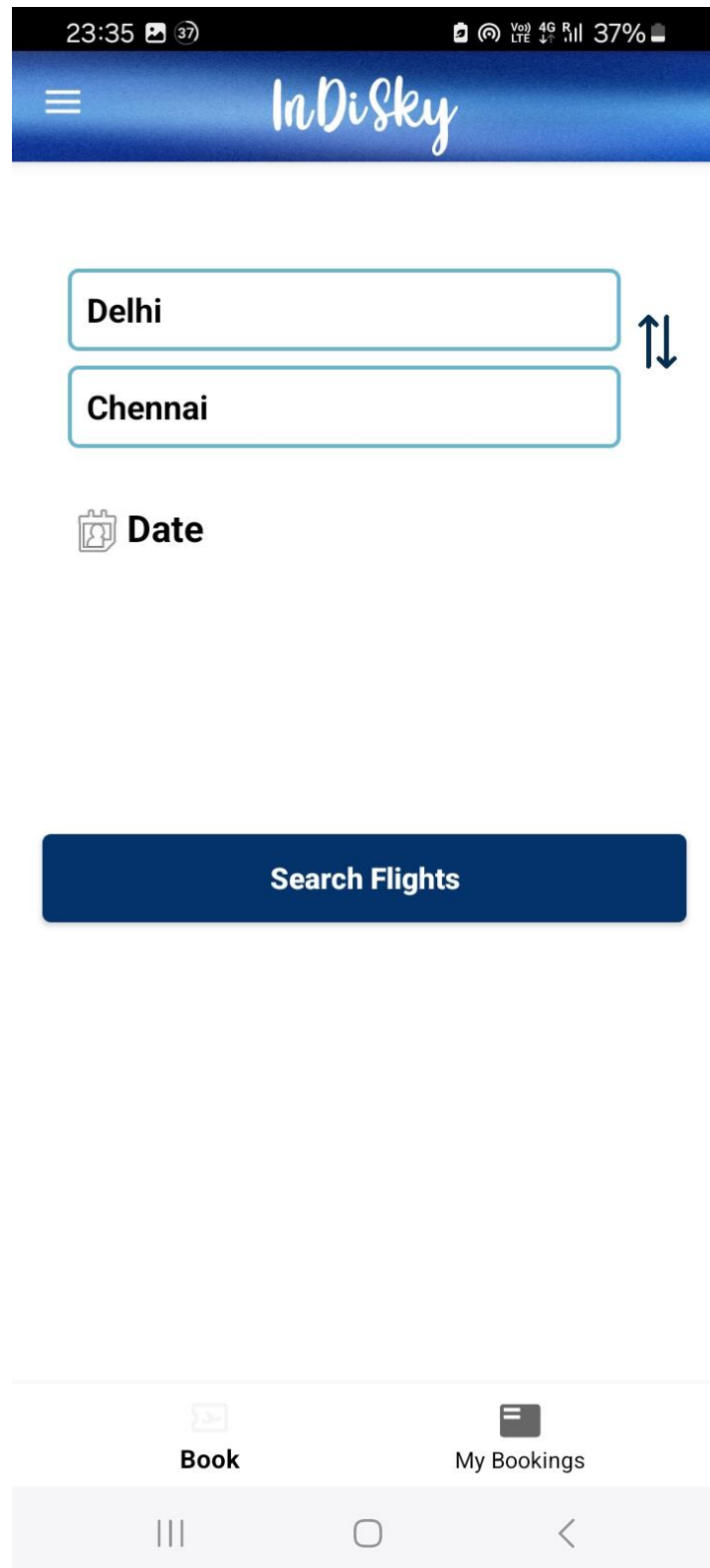
Confirm Password

Submit

By tapping **Sign in** or **Create account** you agree to our [Terms of Service](#).  
Learn how we process your data in our [Privacy Policy](#) and [Cookies Policy](#)

Back

## Home Screen (After Signing In)



The screenshot shows the InDiSky mobile app interface. At the top is a status bar with the time 23:35, a battery icon at 37%, and network indicators for VoLTE, 4G, and RIL. Below the status bar is a blue header with a hamburger menu icon on the left and the 'InDiSky' logo in the center. The main content area features two text input fields for origin and destination. The first field contains 'Delhi' and the second contains 'Chennai'. To the right of these fields is a vertical double-headed arrow icon. Below the destination field is a date selection section with a calendar icon and the label 'Date'. A large, dark blue button with the text 'Search Flights' is positioned below the date field. At the bottom of the screen is a navigation bar with two items: 'Book' with a plane icon and 'My Bookings' with a document icon. The very bottom of the screen shows the standard Android navigation bar with three icons: a square, a circle, and a triangle.

23:35 37% VoLTE 4G RIL

☰ InDiSky

Delhi

↕

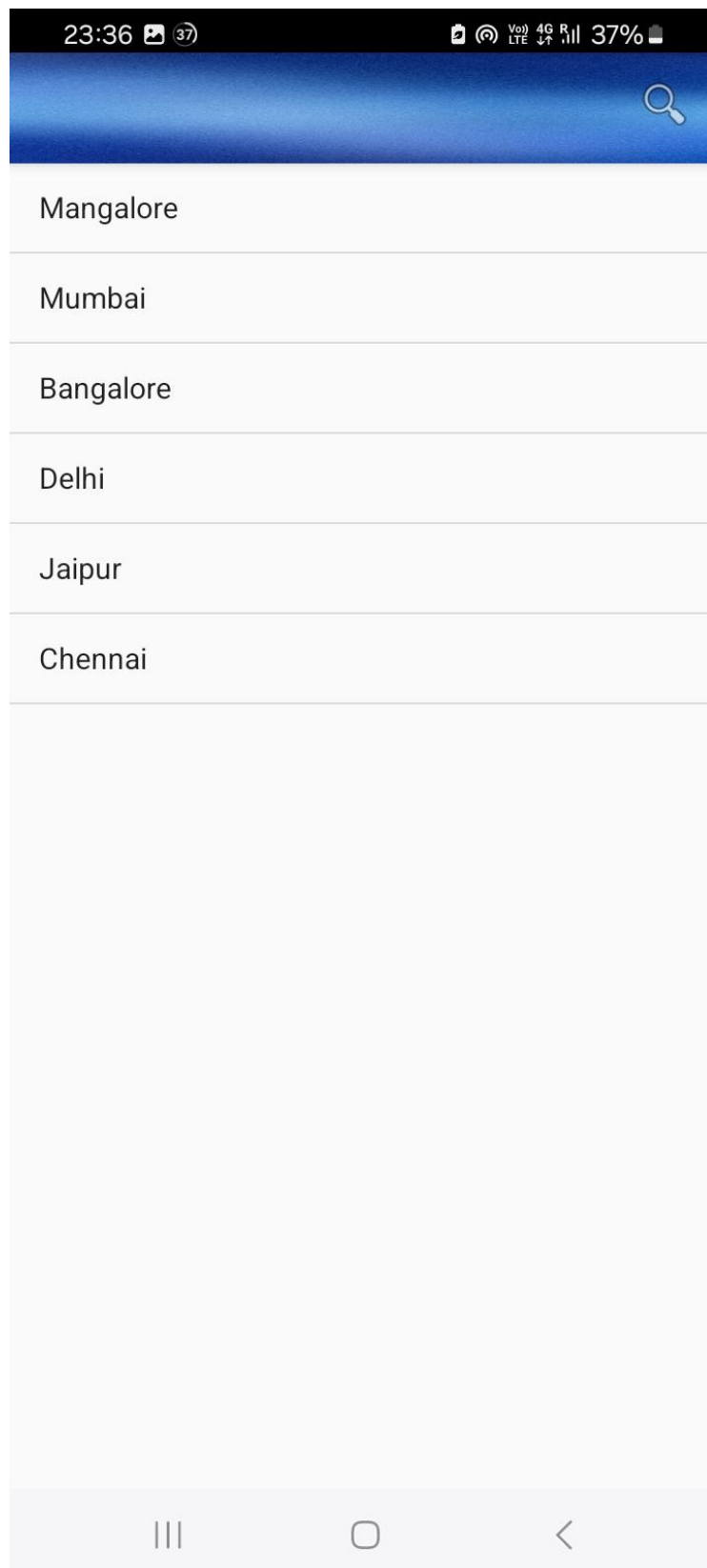
Chennai

📅 Date

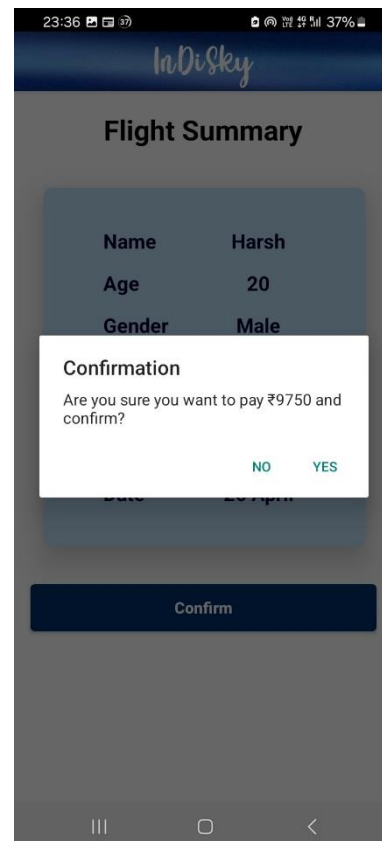
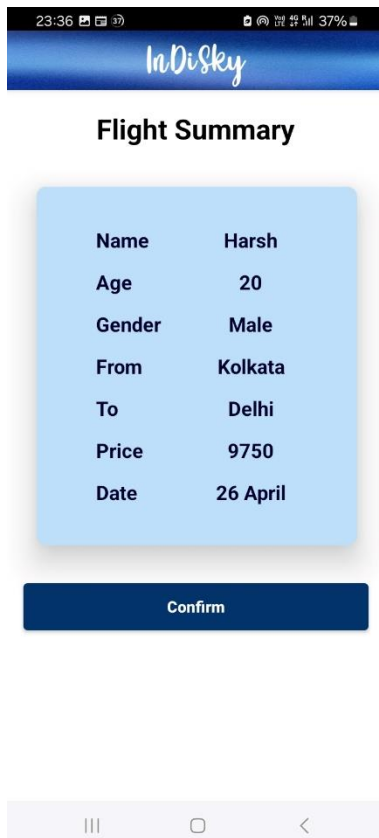
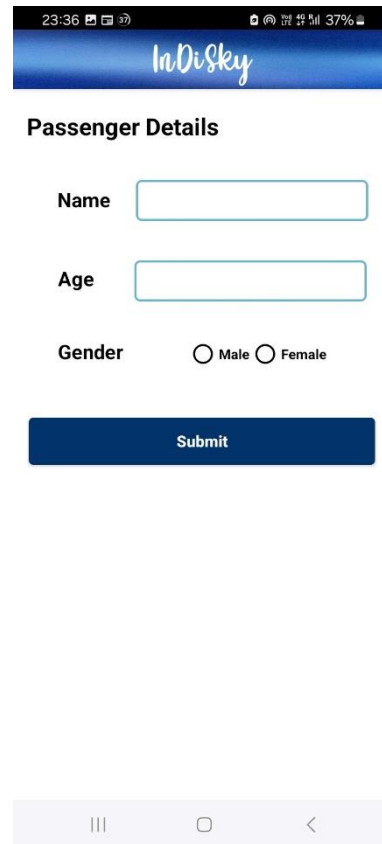
Search Flights

Book My Bookings

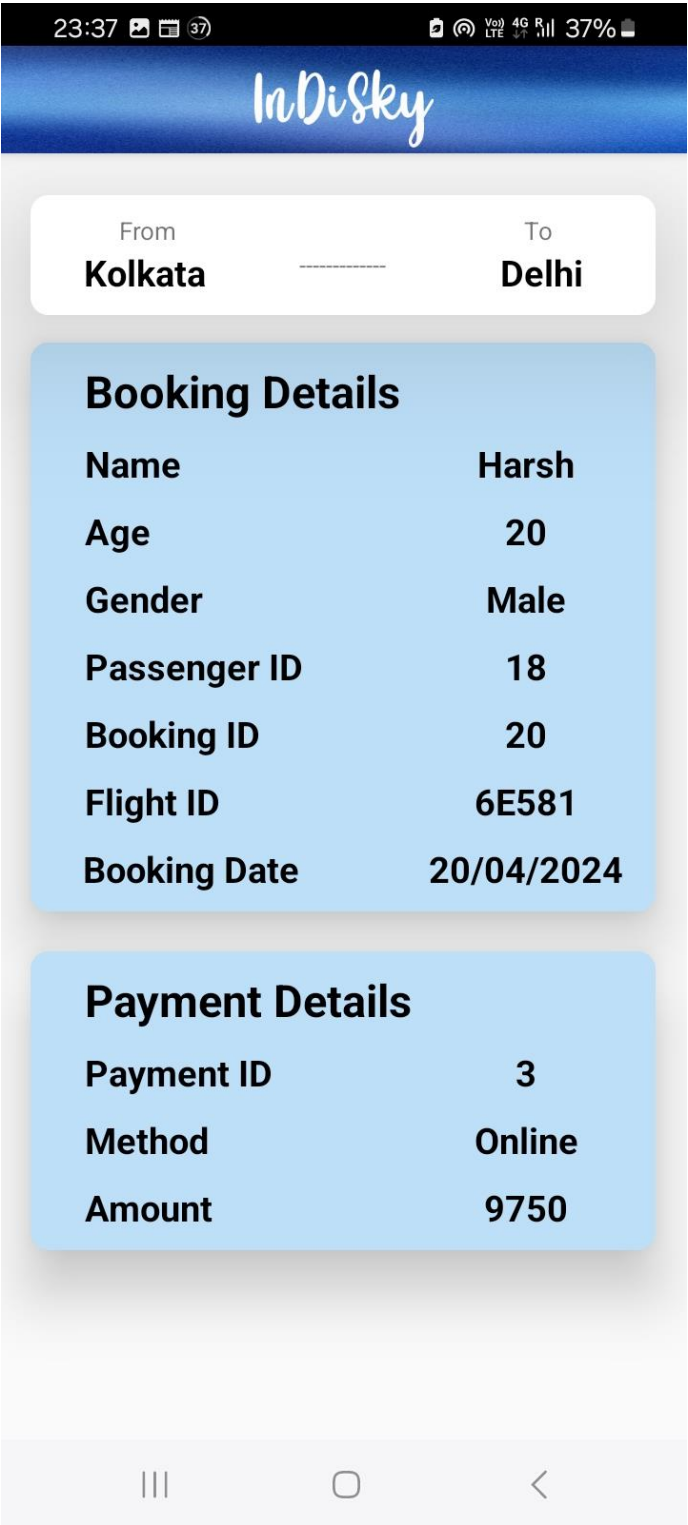
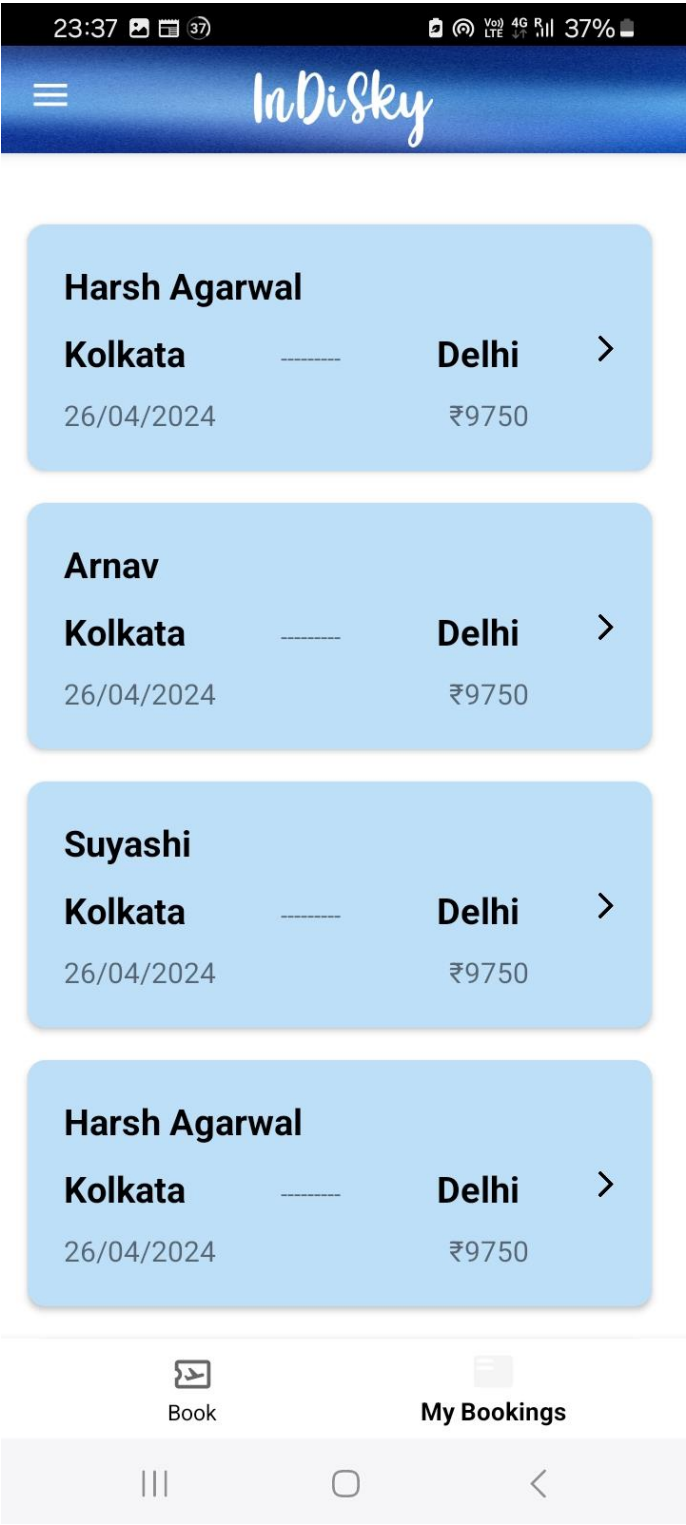
## Searching for Places



# Doing a Booking

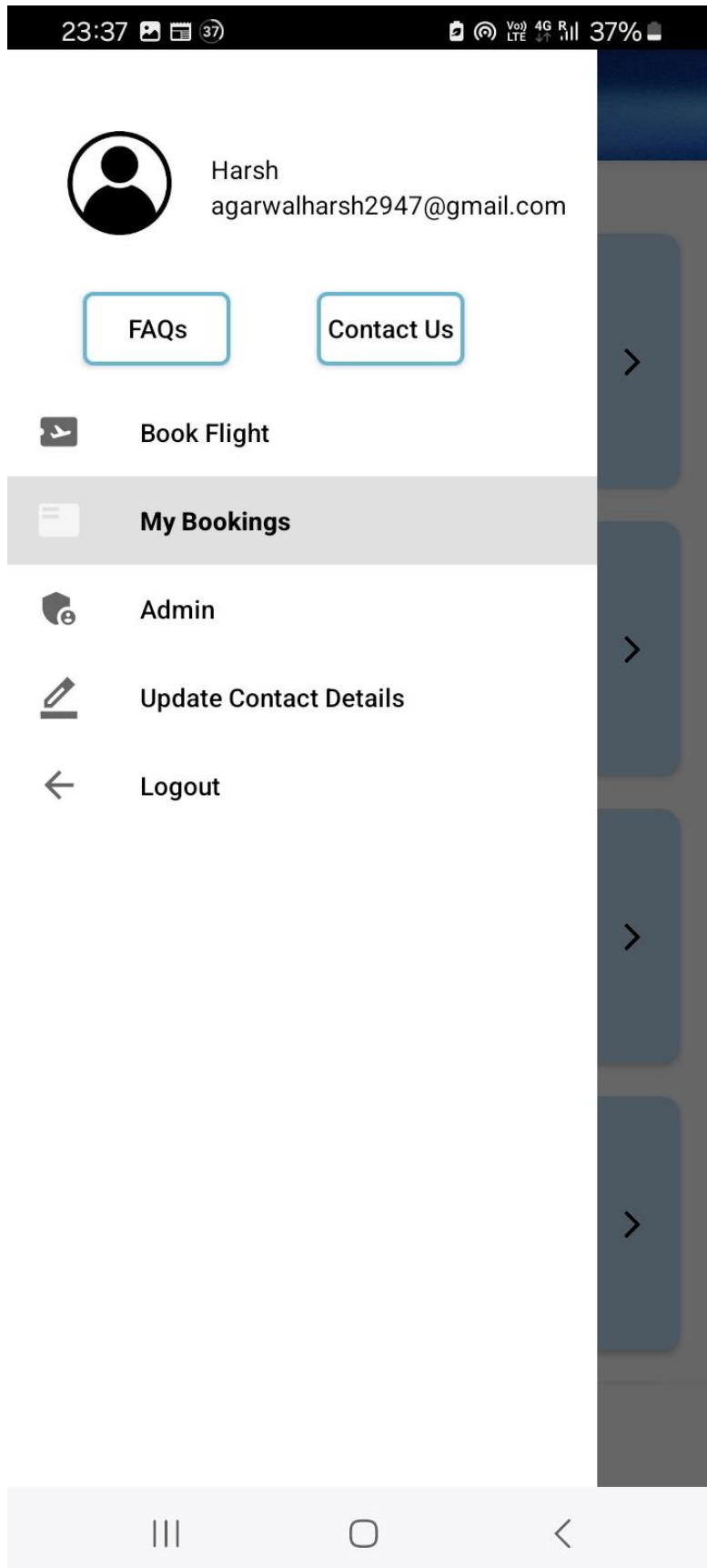


Checking for Bookings

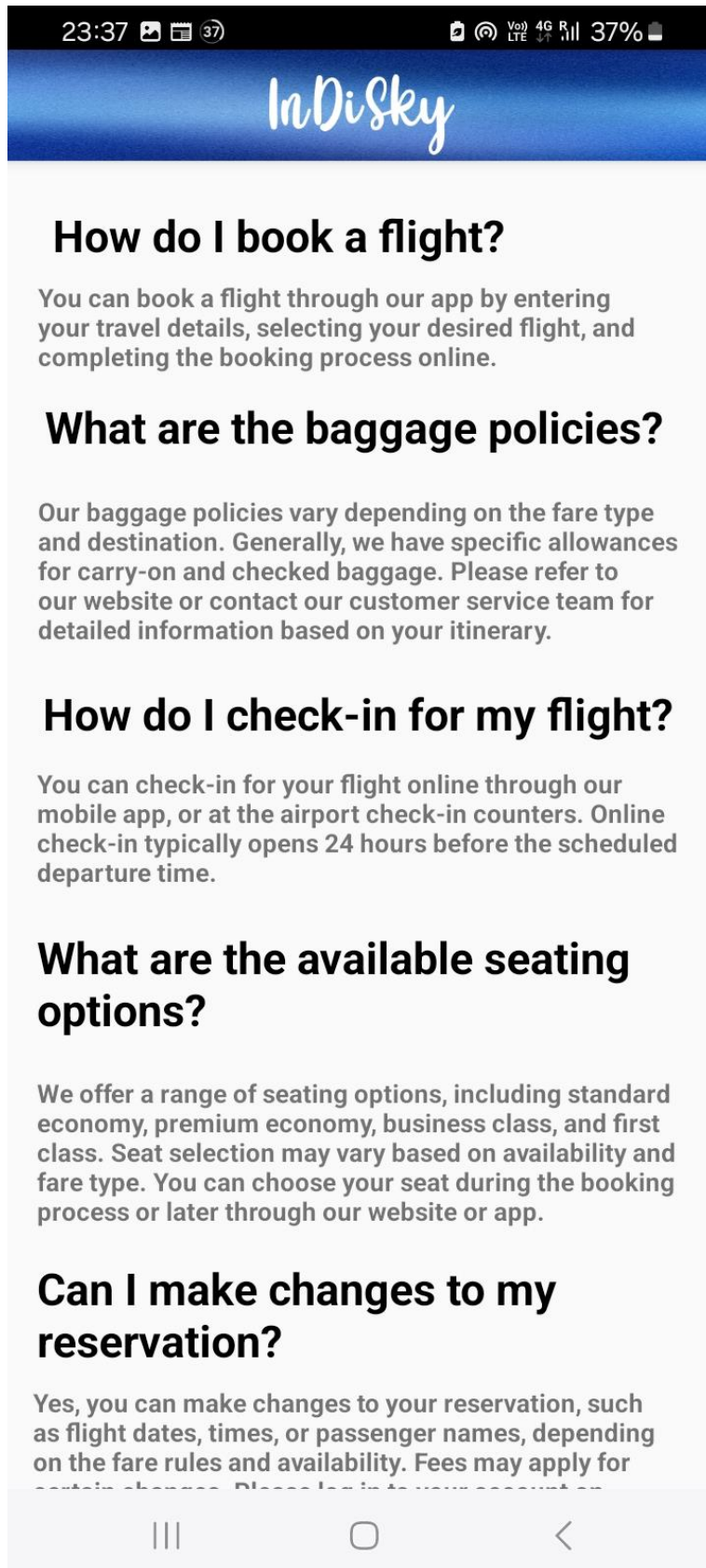




## Navigation Menu



## FAQ



### How do I book a flight?

You can book a flight through our app by entering your travel details, selecting your desired flight, and completing the booking process online.

### What are the baggage policies?

Our baggage policies vary depending on the fare type and destination. Generally, we have specific allowances for carry-on and checked baggage. Please refer to our website or contact our customer service team for detailed information based on your itinerary.

### How do I check-in for my flight?

You can check-in for your flight online through our mobile app, or at the airport check-in counters. Online check-in typically opens 24 hours before the scheduled departure time.

### What are the available seating options?

We offer a range of seating options, including standard economy, premium economy, business class, and first class. Seat selection may vary based on availability and fare type. You can choose your seat during the booking process or later through our website or app.

### Can I make changes to my reservation?

Yes, you can make changes to your reservation, such as flight dates, times, or passenger names, depending on the fare rules and availability. Fees may apply for certain changes. Please log in to your account on


## Update Profile (Name and Password)

23:38 36%

InDiSky

<

Update Profile



NAME  
Harsh

EMAIL  
agarwalharsh2947@gmail.com

Update Password

||| ○ <

23:38 36%

InDiSky

ENTER OLD PASSWORD

ENTER NEW PASSWORD

DONE

||| ○ <

23:38 36%

InDiSky

ENTER NEW NAME

DONE

||| ○ <

## Admin Page (To manager User and Flights)

23:37

Vol 4G R LTE

37%

MANAGE USERS

NEW FLIGHT

User

ID	Name	Email	Password
2	Arnav	arnav.nakman@gmail.com	arnavnak
3	suyashi	suyashisinghh@gmail.com	suyashi1
5	Akshat	akshat@gmail.com	akshat
7	Aditya	aditya@gmail.com	aditya
9	Harsh	agarwalharsh2947@gmail.com	suyashi
12	Pratham	pratham@gmail.com	pratham
13	Prachi	prachiag16@gmail.com	Prachi28
14	Abcd	abcd@gmail.com	abcd



Session




Session_ID	Email	User_ID
53	agarwalharsh2947@gmail.com	9

Flight

Flight_ID	Airport_ID	To	From	Depart_Date
6E592	CCU	Kolkata	Mangalore	24/04/202
6E593	BOM	Mumbai	Mangalore	25/04/202
6E594	DEL	Delhi	Mumbai	27/04/202
6E595	JAI	Jaipur	Bangalore	29/04/202
6E596	IXR	Ranchi	Delhi	25/06/202
6E597	CCU	Kolkata	Jaipur	28/05/202

# Manage User (Admin)

23:37 37

 4G R 37%

☒ Add New User ☐ Remove User

Enter Email

Enter Name



Enter Password




ADD

|||

□

<

23:37 37

 4G R 36%

☐ Add New User ☒ Remove User

Enter Email

Enter User ID

REMOVE


|||

□

<

## Add New Flight (Admin)


23:37




Vol

4G

LTE



36%



Flight ID

Airport ID

Airport Name

Origin

Destination

Depart Date

Arrival Date

Price

Seat Available

ADD