





























Rub Down's Pre-Season Supercoach Top 30 Rankings

Round 26 GF Finals

Rank	Player	Team	SC Pos.	Expected Statistical Position	Finals Bye?	POS Fast Start SOS Rank (R1-8)	POS Season SOS Rank (R1-27)	POS Finals SOS Rank (R23-26)	TEAM Finals SOS Rank (R23-26)	2025 Games	2025 Avg	Non-Injury / Bench affected AVG	'25 GK PPG	Base Power Avg	Try Involvs Per Game	The Rub Predicted 2026 Avg
1		ROOSTERS	FLB	FULLBACK		8	6	5	8	24	88.9			46.4	2.2	85
2		PANTHERS	HFB	RIGHT HALF		13	7	16	17	19	84.5	89.1	13.1	33.8	2.4	85
3		SHARKS	HFB	RIGHT HALF		12	11	6	5	24	76.6		12.6	34.4	2.0	80
4		MANLY	FLB	FULLBACK		7	14	1	6	18	70.8	73.5		41.4	1.6	77
5		DOLPHINS	CTW	LEFT CENTRE		6	17	5	16	19	84.4	85.3		59.3	1.3	81
6		BRONCOS	FRF	FRONT ROW FORWARD		4	15	13	12	21	87.2	90.8		79.9	0.4	85
7		BRONCOS	FLB	FULLBACK		1	15	7	12	18	85.4		5.4	34.3	2.1	80
8		TITANS	FLB	FULLBACK		9	3	6	1	6	45.0	71.7		30.8	0.8	76
9		TITANS	HFB	LEFT HALF		3	3	4	1	20	72.8	76.2	11.5	38.6	1.3	70
10		BUNNIES	CTW	LEFT CENTRE		17	16	7	10	11	64.1		8.7	28.4	1.3	72
11		COWBOYS	FLB	FULLBACK	R25	12	2	12	9	24	81.1		10.0	32.3	2.0	76
12		BULLDOGS	CTW	RIGHT WING		2	12	8	4	17	76.4			56.9	1.0	75
13		DRAGONS	CTW	LEFT CENTRE		12	8	3	13	14	75.1		10.7	44.1	1.4	76
14		TITANS	2RF	LOCK		4	3	1	1	19	70.3	75.5		62.1	0.6	79
15		TIGERS	FRF	FRONT ROW FORWARD	R23	2	13	10	11	24	83.0			80.8	0.2	80

Rub Down's Pre-Season Supercoach Top 30 Rankings

Round 26 GF Finals

Rank	Player	Team	SC Pos.	Expected Statistical Position	Finals Bye?	POS Fast Start SOS Rank (R1-8)	POS Season SOS Rank (R1-27)	POS Finals SOS Rank (R23-26)	TEAM Finals SOS Rank (R23-26)	2025 Games	2025 Avg	Non-Injury / Bench affected AVG	'25 GK PPG	Base Power Avg	Try Involvs Per Game	The Rub Predicted 2026 Avg
16		KNIGHTS	FLB	FULLBACK		17	4	13	7	13	62.2	62.3	4.9	33.4	1.3	68
17		PANTHERS	FLB	FULLBACK		15	7	11	17	17	79.5	85.0	1.5	51.2	1.1	75
18		ROOSTERS	HFB	LEFT HALF		14	6	12	8	8	69.9	79.3	18.5	20.5	2.4	72
19		ROOSTERS	CTW	RIGHT WING		11	6	16	8	22	75.2			43.0	1.6	76
20		KNIGHTS	2RF	LEFT 2RF		7	4	1	7	13	76.2	78.2		62.5	0.6	76
21		BULLDOGS	2RF	RIGHT 2RF		5	12	2	4	20	70.0			56.4	0.7	73
22		STORM	HFB	RIGHT HALF	R24	11	9	17	14	18	64.6	74.0		26.6	2.1	72
23		DOLPHINS	FLB	FULLBACK		16	17	15	16	21	71.8			38.7	1.5	71
24		STORM	5-8	LEFT HALF	R24	15	9	14	14	21	69.8			45.1	1.6	68
25		STORM	HOK	HOOKER	R24	16	9	9	14	16	62.0	63.6		44.2	1.1	70
26		ROOSTERS	2RF	LEFT 2RF		14	6	5	8	20	62.4			58.0	0.4	69
27		MANLY	CTW	LEFT WING		14	14	10	6	22	62.5	67.7		40.3	1.0	66
28		SHARKS	CTW	LEFT CENTRE		15	11	8	5	11	72.2	76.9		46.4	1.3	67
29		TITANS	2RF	RIGHT 2RF		6	3	4	1	24	66.5			56.9	0.7	68
30		EELS	FLB	FULLBACK		3	10	3	2	21	65.5			43.4	1.2	66