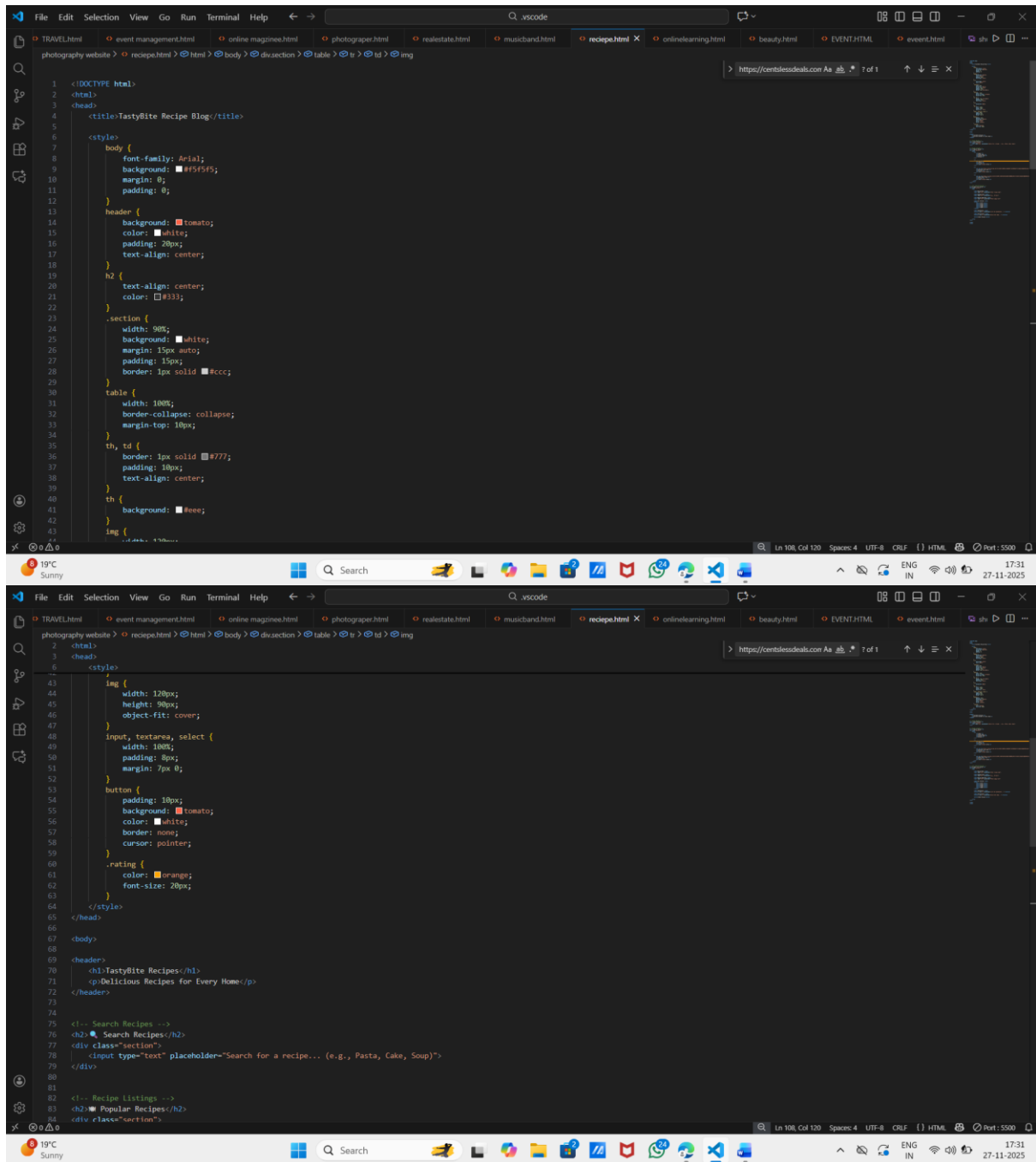


NAME-SIDDHI AGGARWAL  
UNIQUE ID- 202501100500196  
BRANCH-CSIT-C



The image displays two screenshots of a Visual Studio Code (VS Code) editor window, showing the development of a web page for a recipe blog. The top screenshot shows the initial HTML structure and CSS styling for the header and a table. The bottom screenshot shows the continuation of the CSS styling for form elements and the completion of the HTML body structure.

**Top Screenshot (HTML and CSS):**

```
1 <!DOCTYPE html>
2 <html>
3 <head>
4 <title>TastyBite Recipe Blog</title>
5
6 <style>
7   body {
8     font-family: Arial;
9     background-color: #f5f5f5;
10    margin: 0;
11    padding: 0;
12  }
13  header {
14    background-color: #f44336;
15    color: white;
16    padding: 20px;
17    text-align: center;
18  }
19  h2 {
20    text-align: center;
21    color: #333;
22  }
23  .section {
24    width: 90%;
25    background-color: white;
26    margin: 15px auto;
27    padding: 15px;
28    border: 1px solid #ccc;
29  }
30  table {
31    width: 100%;
32    border-collapse: collapse;
33    margin-top: 10px;
34  }
35  th, td {
36    border: 1px solid #777;
37    padding: 10px;
38    text-align: center;
39  }
40  th {
41    background-color: #eee;
42  }
43  img {
```

**Bottom Screenshot (CSS and HTML):**

```
44   width: 120px;
45   height: 90px;
46   object-fit: cover;
47 }
48 input, textarea, select {
49   width: 100%;
50   padding: 8px;
51   margin: 7px 0;
52 }
53 button {
54   padding: 10px;
55   background-color: #f44336;
56   color: white;
57   border: none;
58   cursor: pointer;
59 }
60 .rating {
61   color: #ffc107;
62   font-size: 20px;
63 }
64 </style>
65 </head>
66
67 <body>
68
69 <header>
70 <h1>TastyBite Recipes</h1>
71 <p>Delicious Recipes for Every Home</p>
72 </header>
73
74
75 <!-- Search Recipes -->
76 <h2>Search Recipes</h2>
77 <div class="section">
78   <input type="text" placeholder="Search for a recipe... (e.g., Pasta, Cake, Soup)">
79 </div>
80
81 <!-- Recipe listings -->
82 <h2>Popular Recipes</h2>
83 <div class="section">
```

```
File Edit Selection View Go Run Terminal Help Q vscode
photography website > recipes.html > html > body > div > section > table > tr > th > td > img
2 <html>
3 <body>
4
5
6
7
8
9
10
11
12
13
14
15
16
17
18
19
20
21
22
23
24
25
26
27
28
29
30
31
32
33
34
35
36
37
38
39
40
41
42
43
44
45
46
47
48
49
50
51
52
53
54
55
56
57
58
59
60
61
62
63
64
65
66
67
68
69
70
71
72
73
74
75
76
77
78
79
80
81
82
83 <h2> Popular Recipes</h2>
84 <div class="section">
85 <table>
86 <tr>
87 <th>Image</th>
88 <th>Recipe Name</th>
89 <th>Cooking Time</th>
90 <th>Rating</th>
91 </tr>
92
93 <tr>
94 <td></td>
95 <td>Pasta</td>
96 <td>25 mins</td>
97 <td class="rating">★★★★</td>
98 </tr>
99
100 <tr>
101 <td></td>
102 <td>Chocolate Lava Cake</td>
103 <td>30 mins</td>
104 <td class="rating">★★★★</td>
105 </tr>
106
107 <tr>
108 <td></td>
109 <td>Tomato Basil Soup</td>
110 <td>20 mins</td>
111 <td class="rating">★★★★</td>
112 </tr>
113 </table>
114 </div>
115
116
117 <!-- User Submitted Recipes -->
118 <h2> Submit Your Recipe</h2>
119 <div class="section">
120 <form>
121 <label>Recipe Name:</label>
122 <input type="text" placeholder="Enter recipe name">
123
124 <label>Cooking Time:</label>
125
126 <input type="text" placeholder="e.g., 30 mins">
127
128 <label>Recipe Image URL:</label>
129 <input type="text" placeholder="Paste image link">
130
131 <label>Your Rating:</label>
132 <select>
133 <option>★★★★</option>
134 <option>★★★★</option>
135 <option>★★★★</option>
136 <option>★★★★</option>
137 </select>
138
139 <label>Ingredients:</label>
140 <textarea rows="4" placeholder="List the ingredients..."></textarea>
141
142 <label>Instructions:</label>
143 <textarea rows="5" placeholder="Write the steps..."></textarea>
144
145 <button>Submit Recipe</button>
146 </form>
147 </div>
148
149 </body>
150 </html>
151
152
153
```




# TastyBite Recipes

Delicious Recipes for Every Home

## Search Recipes

Search for a recipe... (e.g., Pasta, Cake, Soup)

## Popular Recipes

Image	Recipe Name	Cooking Time	Rating
	Pasta	25 mins	★★★★☆
	Chocolate Lava Cake	30 mins	★★★★★
	Tomato Basil Soup	20 mins	★★★★☆

## Submit Your Recipe

Recipe Name:

Enter recipe name

Cooking Time:

e.g., 30 mins

Recipe Image URL:

Paste image link

Your Rating:

★★★★★

Ingredients:

List the ingredients...

Instructions:

Write the steps...

Submit Recipe