



blinkit

India's Last Minute App

Outlet Location

All

Outlet Size

All

Item Type

All

\$1.20M

TOTAL SALES



\$141

AVERAGE SALES



8523

NO OF ITEM

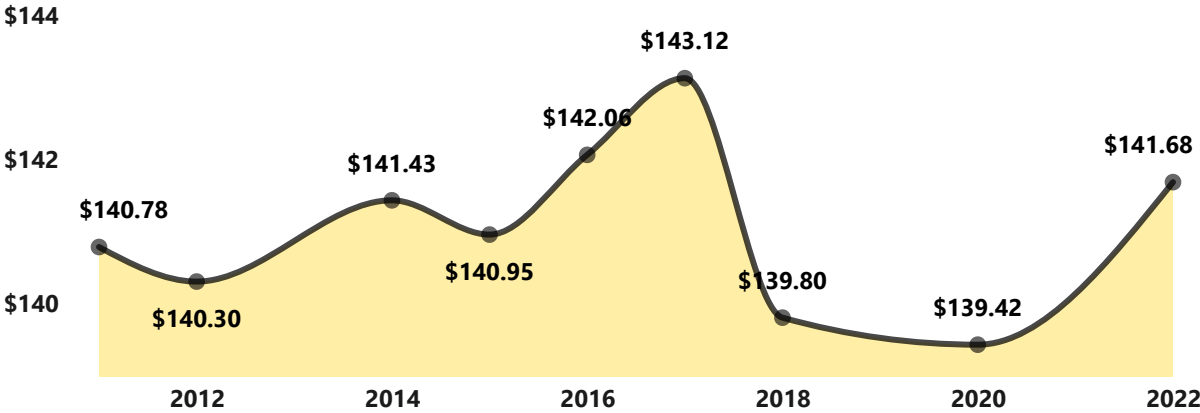


3.9

AVERAGE RATINGS

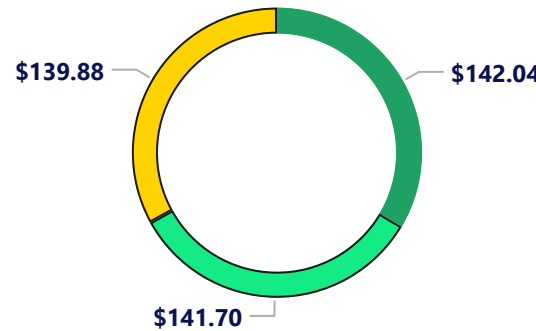


Outlet Establishment

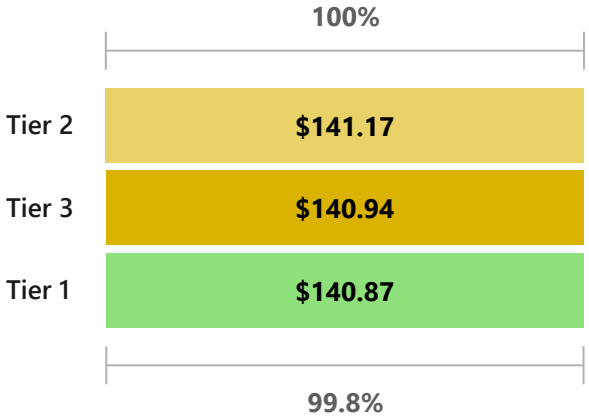


Outlet Size

Outlet... ●High ●Small ●Medium



Outlet Location

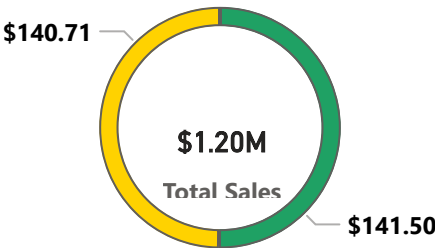


Outlet Type

Outlet Type	Total Sales	Average Sales	No of Items	Average Ratings	Item Visibility
Supermarket Type2	\$131.48K	\$141.68	928	4	0.06
Supermarket Type1	\$787.55K	\$141.21	5577	4	0.06
Grocery Store	\$151.94K	\$140.29	1083	4	0.10
Supermarket Type3	\$130.71K	\$139.80	935	4	0.06

Fat Content

●Regular ●Low Fat



Fat by Outlet

Item F... ●Low Fat ●Regular



Item Type

Item Type	Value (\$)
House...	\$149.42
Dairy	\$148.50
Starchy...	\$147.84
Snack ...	\$146.19
Fruits a...	\$144.58
Seafood	\$141.84
Breakf...	\$141.79
Breads	\$140.95
Meat	\$139.88
Canned	\$139.76
Frozen ...	\$138.50
Hard D...	\$137.08
Others	\$132.85
Soft Dr...	\$131.49
Health ...	\$130.82
Baking...	\$126.38