

# Retail Transaction Dashboard

Payment Meth... ▾

## Category

Pilih rentang tanggal ▼

## Revenue/Sales

\$8,69 M

# Customer

4,0 rbl

## Profit

\$2,03 M

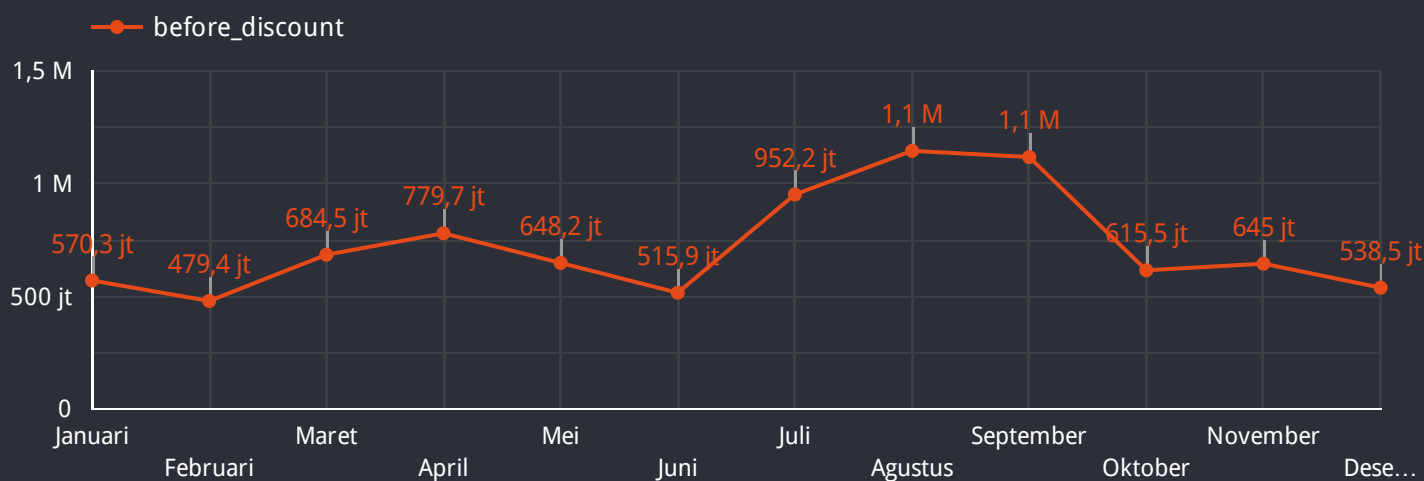
Discount

\$33,83 jt

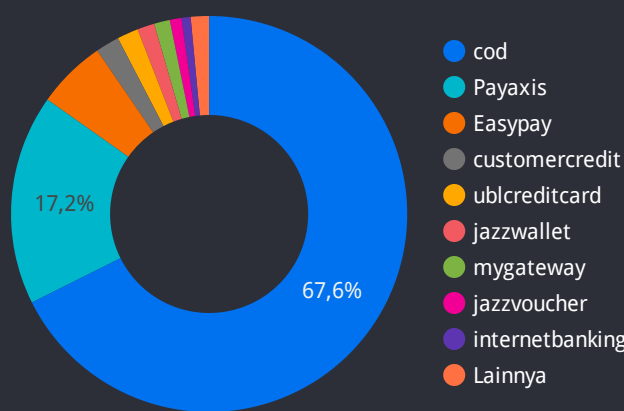
Quantity

13,6 rb

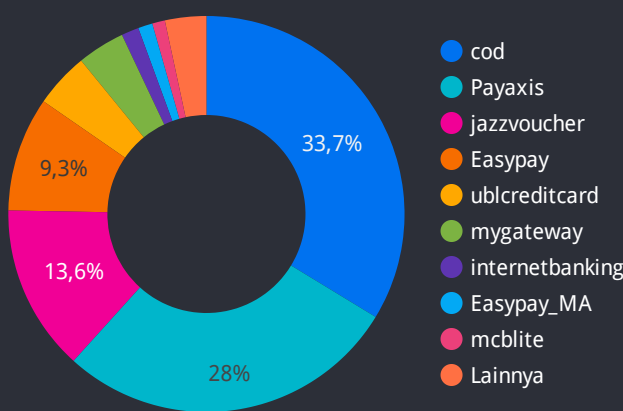
## Sales Trend



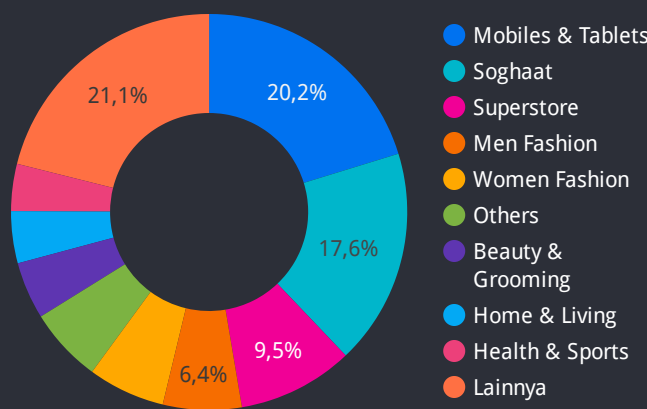
## Transaction per Payment



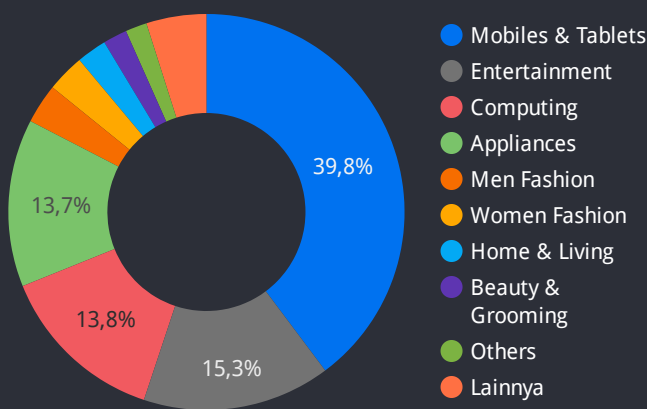
### Value per Payment




## Transaction per Category



## Value per Category



### Discount Amount per Category and Product



## Product Summary

	Product	Revenue ▾	Quantity	Discount	Profit
1.	IDROID_BALRX7-Gold	1.037.504.000	2.000	0	\$132.240.000
2.	samsungGALAXY S-7 EDGE ...	188.106.238	41	440.800	\$21.687.360
3.	MACBOOK PRO 15-INCH 2....	177.190.000	13	0	\$63.788.400
4.	iphone_7-128GB-wof-Matt ...	130.456.732	23	58.000	\$16.720.356
5.	Apple iPhone 6S Plus 16GB ...	129.997.720	26	0	\$24.619.608
6.	iphone_7-128GB-wof-Jet Bl...	118.927.086	21	0	\$20.374.704
7.	samsung_K6000 49	103.887.280	20	0	\$27.815.640
8.	GMZV_PS4 Pro 1TB - Regio...	91.685.240	30	0	\$13.739.040
9.	ipadAir_7 Zoll 4. Gen...	88.374.444	67	0	\$11.610.140
1 - 100 / 3202					< >

## Customer Summary

	Customer ID	Revenue ▾	Quantity	Discount	Profit
1.	C206125L	520.122.250	1.010	0	\$66.519.620
2.	C460487L	518.752.000	1.000	0	\$66.120.000
3.	C378684L	122.152.408	33	0	\$31.572.474
4.	C492850L	114.752.710	47	440.800	\$29.353.162
5.	C374672L	109.412.998	71	0	\$26.888.858
6.	C200115L	102.398.478	33	0	\$24.867.442
7.	C781213L	86.534.202	36	0	\$20.157.146
8.	C862627L	76.320.750	25	0	\$11.449.200
9.	C873535L	74.328.840	30	0	\$18.166.400
1 - 100 / 3998					< >