



PIZZA SALES REPORT

Jan/15 - Dec/15

22-02-2015

31-12-2015



Home

Best/ Worst



Best/ Worst Sellers

BUSIEST DAYS & TIMES

DAYS

Orders are **highest** on weekends, **Friday/Saturday** evenings.

TIMES

There are **maximum** orders from **12 to 01pm** & after **5 to 8pm**.

BUSIEST DAYS & TIMES

CATEGORY

Classic Category contributes to **maximum** sales & total orders.

SIZE

Large size pizza contributes to **maximum** sales



\$698.9K

Total Revenue



38.36

Avg Order Value



42K

Total Pizzas Sold



18K

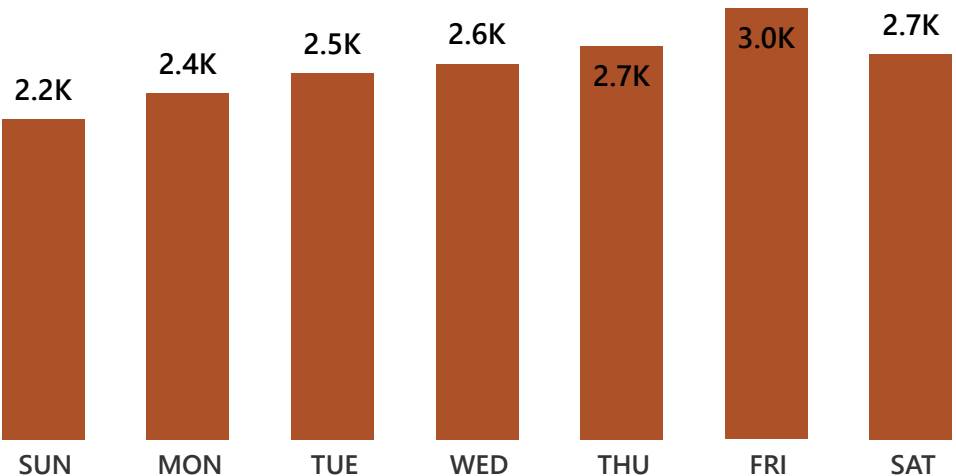
Total Orders



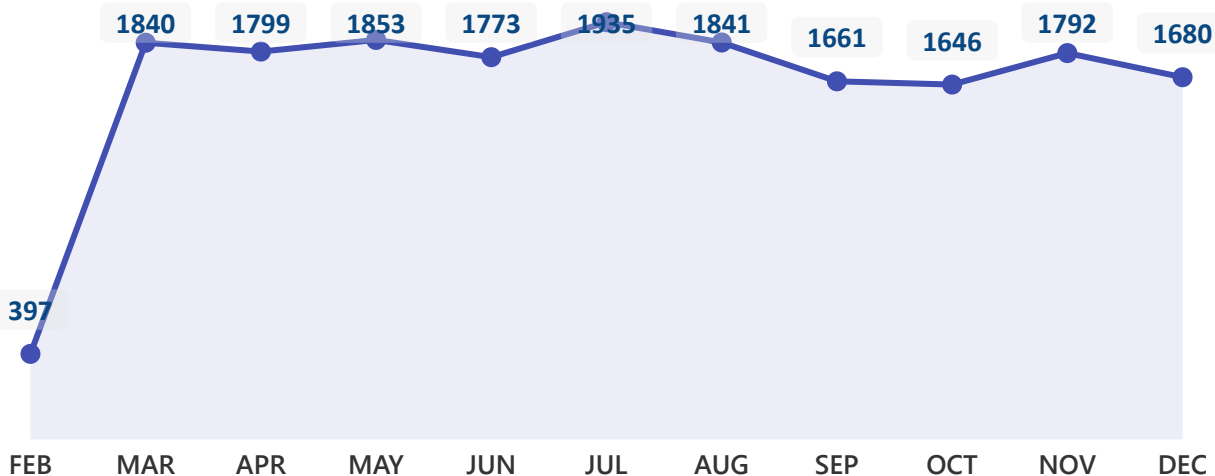
2.32

Avg Pizzas Per Order

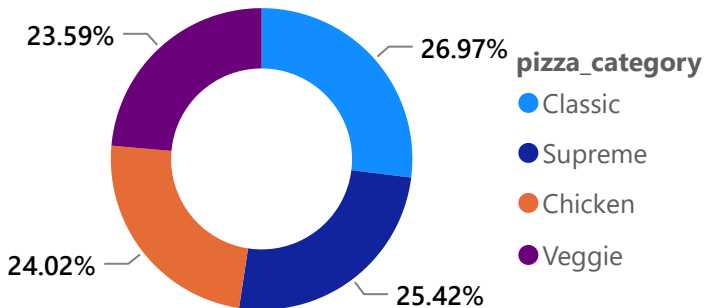
Total Orders by Day Name



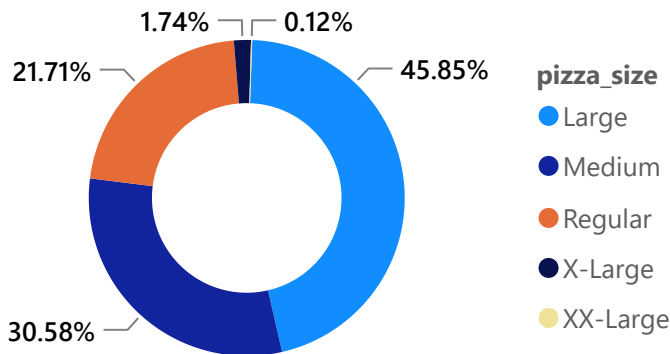
Total Orders by Month




% of Sales by Pizza Category



% of Sales by Pizza Category



Total Pizzas Sold by Pizza Category





PIZZA SALES REPORT

Jan/15 - Dec/15

01-01-2015



31-12-2015



BUSIEST DAYS & TIMES

DAYS

Orders are **highest** on weekends, **Friday/Saturday** evenings.

TIMES

There are **maximum** orders from **12 to 01pm** & after **5 to 8pm**.

BUSIEST DAYS & TIMES

CATEGORY

Classic Category contributes to **maximum** sales & total orders.

SIZE

Large size pizza contributes to **maximum** sales



\$817.9K

Total Revenue



38.31

Avg Order Value



50K

Total Pizzas Sold



21K

Total Orders



2.32

Avg Pizzas Per Order

Total Revenue by pizza_name

