

Sales Overview

Year

20232022202120202019

Month

JanFebMarAprMayJunJulAug

Customer C...

All

Sub Category

All

Product Cat...

All

Product Na...

All

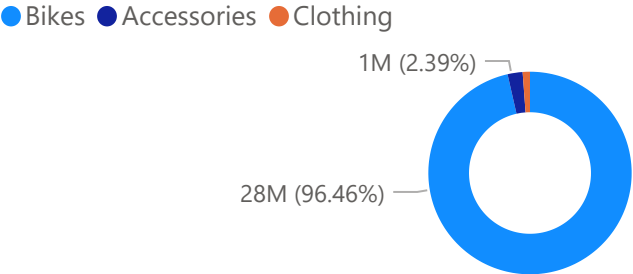
KPI Name

29,358,677

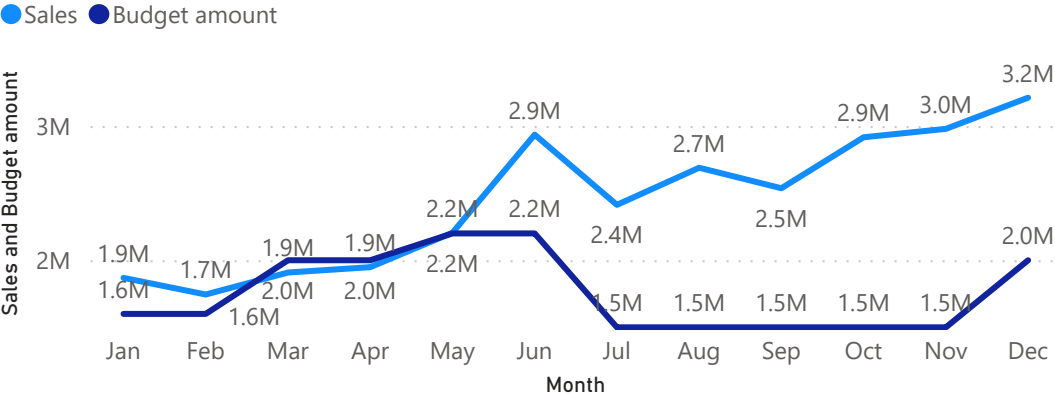
Bu 21100000.00

8258677.22

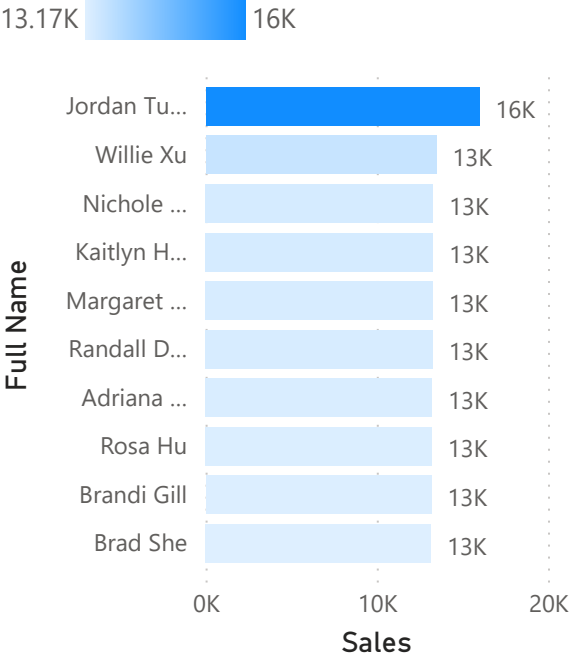
Sales by Product Category



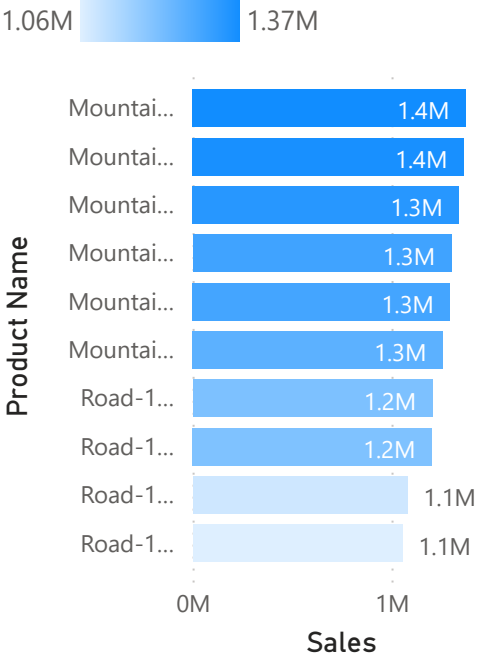
Sales and Budget amount by Month



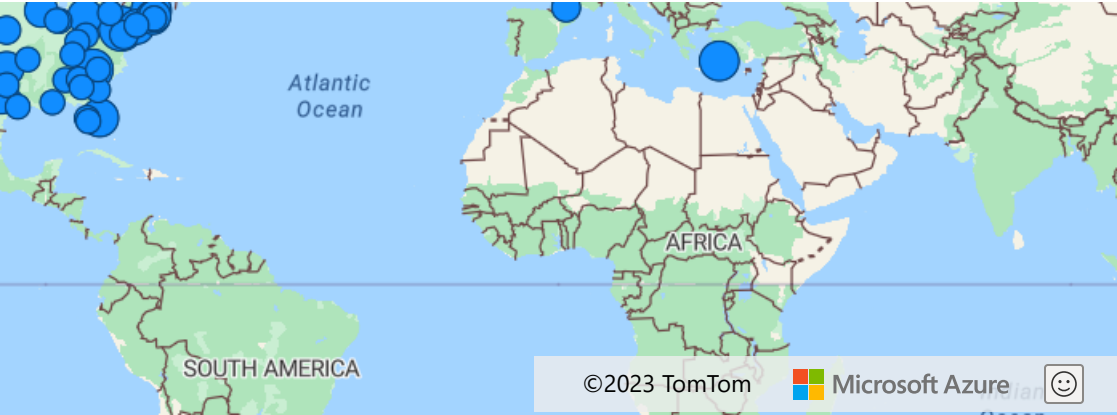
Sales by Full Name



Sales by Product Name



Sales by Customer City



Customer Overview

Year

20232022202120202019

Month

JanFebMarAprMayJunJulAug>

Customer C... ▾

All ▾

Sub Category ▾

All ▾

Product Cat... ▾

All ▾

Product Na... ▾

All ▾

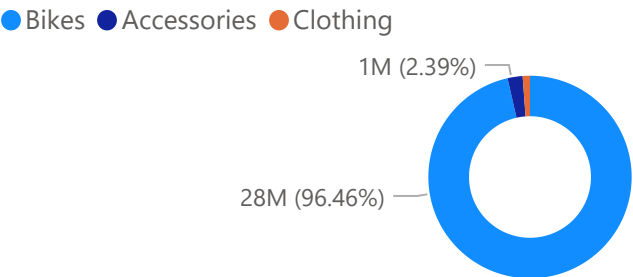
KPI Name

29,358,677

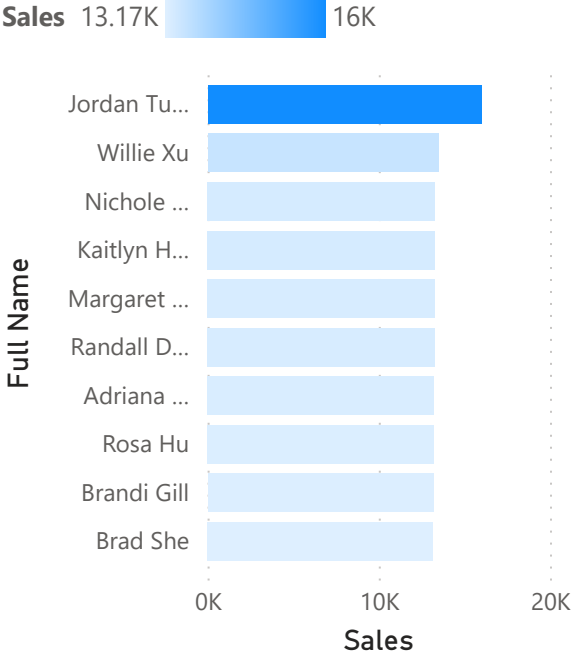
Bu 21100000.00

8258677.22 ↑

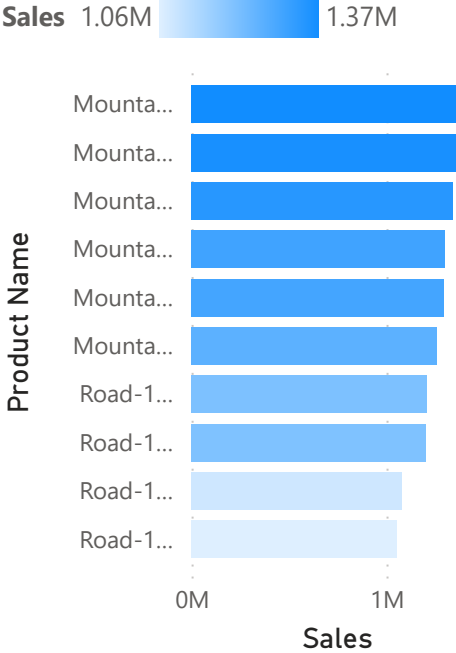
Sales by Product Category



Sales by Full Name



Sales by Product Name



Full Name	Jan	Feb	Mar	Apr	May	Jun	Jul	Aug	Sep	Oct	Nov	Dec	Total
Zoe Watson								89					89
Zoe Torres					15								15
Zoe Sanders									5				5
Zoe Sanchez							77						77
Zoe Rogers	40												40
Zoe Rivera						1,229							1,229
Zoe Richardson							27						27
Zoe Reed							575						575
Zoe Ramirez											63	35	98
Zoe Peterson						2,332						2,443	4,775
Total	18,68,573	17,44,678	19,08,589	19,48,432	22,05,152	29,36,178	24,12,981	26,89,541	25,36,757	29,16,661	29,79,421	32,11,715	2,93,58,677