
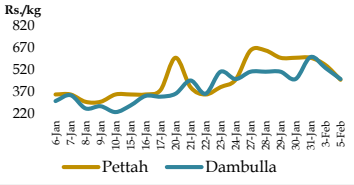
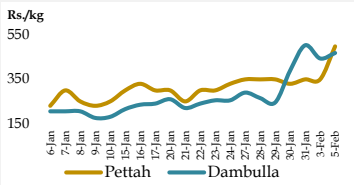
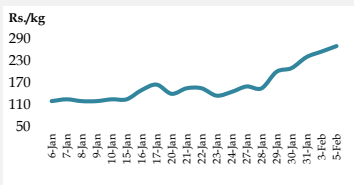
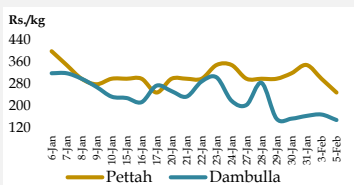

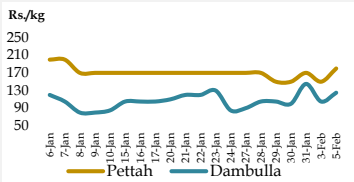

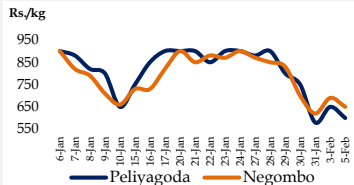

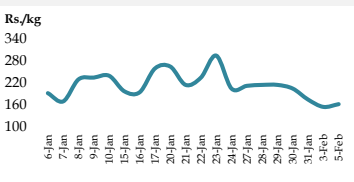


# Daily Price Report

A Summary of Price<sup>1</sup> Developments - 05 February 2025

		Price (Rs./kg)			
		Last Monday 03.02.2025	Today		
<b>Vegetables</b>  	Price of <b>Beans</b> declined further in both <b>Pettah</b> and <b>Dambulla</b> markets compared to last Monday due to <b>favourable supply</b> from <b>Welimada/ Balangoda</b> and <b>Yatawatta</b> areas, respectively.		▼	<b>Pettah :</b> 550.00 <b>Dambulla :</b> 530.00	450.00 455.00
	Price of <b>Carrot</b> increased in both <b>Pettah</b> and <b>Dambulla</b> markets compared to last Monday due to <b>limited supply</b> from <b>Kandapola/ Ragala</b> and <b>Bandarawela</b> areas, respectively.		▲	<b>Pettah :</b> 350.00 <b>Dambulla :</b> 445.00	500.00 470.00
	Price of <b>Cabbage</b> increased further in <b>Dambulla</b> market compared to last Monday due to <b>limited supply</b> from <b>Yatawatta</b> area.		▲	<b>Dambulla :</b> 255.00	270.00
	Price of <b>Tomato</b> declined in both <b>Pettah</b> and <b>Dambulla</b> markets compared to last Monday due to <b>favourable supply</b> from <b>Embilipitiya/ Sooriyawewa</b> and <b>Naula/ Galewela</b> areas, respectively.		▼	<b>Pettah :</b> 300.00 <b>Dambulla :</b> 170.00	250.00 150.00
<b>Fruits</b>  	Price of <b>Papaw</b> increased in both <b>Pettah</b> and <b>Dambulla</b> markets compared to last Monday due to <b>limited supply</b> from <b>Embilipitiya/ Vavuniya</b> and <b>Elahera</b> areas, respectively.		▲	<b>Pettah :</b> 150.00 <b>Dambulla :</b> 105.00	180.00 125.00
<b>Fish</b>  	Wholesale price of <b>Linna</b> declined in both <b>Peliyagoda</b> and <b>Negombo</b> fish markets compared to last Monday due to <b>favourable supply</b> from <b>Southern</b> coastal area.		▼	<b>Peliyagoda :</b> 650.00 <b>Negombo :</b> 690.00	600.00 650.00
<b>Other</b>  	Price of <b>Imported Big Onion</b> increased in <b>Dambulla</b> market compared to last Monday due to <b>limited availability</b> of <b>Pakistani</b> varieties.		▲	<b>Dambulla :</b> 155.00	163.00

<sup>1</sup> The above mentioned prices, unless otherwise noted, denote the retail prices in relevant markets.

# Wholesale and Retail Prices: Selected Food Commodities - 05 February 2025

Item	Unit	Wholesale Prices				Retail Prices					
		Pettah		Dambulla		Pettah		Dambulla		Narahenpita	
		Last Monday 03.02.2025	Today	Last Monday 03.02.2025	Today	Last Monday 03.02.2025	Today	Last Monday 03.02.2025	Today	Last Monday 03.02.2025	Today
V E G E T A B L E S											
Beans	Rs./kg	500.00	400.00	500.00	425.00	550.00	450.00	530.00	455.00	600.00	600.00
Carrot	Rs./kg	300.00	450.00	415.00	440.00	350.00	500.00	445.00	470.00	600.00	600.00
Cabbage	Rs./kg	200.00	200.00	225.00	240.00	250.00	250.00	255.00	270.00	360.00	360.00
Tomato	Rs./kg	250.00	200.00	140.00	120.00	300.00	250.00	170.00	150.00	400.00	400.00
Brinjal	Rs./kg	300.00	300.00	350.00	475.00	350.00	350.00	380.00	505.00	480.00	600.00
Pumpkin	Rs./kg	120.00	120.00	110.00	95.00	170.00	170.00	140.00	125.00	180.00	200.00
Snake gourd	Rs./kg	200.00	200.00	200.00	245.00	250.00	250.00	230.00	275.00	400.00	360.00
Green Chilli	Rs./kg	1,200.00	1,000.00	900.00	1,100.00	1,300.00	1,100.00	930.00	1,130.00	1,400.00	1,600.00
Lime	Rs./kg	120.00	120.00	110.00	110.00	180.00	180.00	140.00	140.00	400.00	400.00
O T H E R											
Red Onion (Local)	Rs./kg	n.a.	n.a.	225.00	n.a.	n.a.	n.a.	245.00	n.a.	n.a.	n.a.
Red Onion (Imp)	Rs./kg	450.00	500.00	375.00	325.00	550.00	550.00	395.00	345.00	580.00	580.00
Big Onion (Local)	Rs./kg	n.a.	n.a.	n.a.	n.a.	n.a.	n.a.	n.a.	n.a.	n.a.	n.a.
Big Onion (Imp)	Rs./kg	133.00	135.00	135.00	143.00	180.00	180.00	155.00	163.00	220.00	220.00
Potato (Local)	Rs./kg	385.00	375.00	275.00	200.00	470.00	450.00	295.00	220.00	520.00	520.00
Potato (Imp)	Rs./kg	150.00	150.00	135.00	133.00	210.00	210.00	155.00	153.00	200.00	200.00
Dried Chilli (Imp)	Rs./kg	650.00	650.00	595.00	595.00	900.00	900.00	625.00	625.00	850.00	850.00
Coconut (Avg.)	Rs./Nut	190.00	190.00	140.00	145.00	220.00	220.00	145.00	150.00	200.00	200.00
Coconut oil	Rs./Ltr	742.00	742.00			827.00	827.00			806.00	806.00
Red Dhal	Rs./kg	265.00	265.00			290.00	290.00			300.00	300.00
Sugar (White)	Rs./kg	224.00	224.00			245.00	245.00			240.00	240.00
Egg (White)	Rs./Each	30.00	32.00			31.00	32.50			35.00	35.00
Katta (Imp)	Rs./kg	1,700.00	1,700.00			2,000.00	2,000.00			2,500.00	2,500.00
Sprat (Imp)	Rs./kg	850.00	850.00			1,000.00	1,000.00			1,200.00	1,200.00
F R U I T S											
Banana (Sour)	Rs./kg	100.00	120.00	100.00	70.00	150.00	180.00	130.00	100.00	220.00	220.00
Papaw	Rs./kg	100.00	120.00	75.00	95.00	150.00	180.00	105.00	125.00	240.00	260.00
Pineapple	Rs./kg	n.a.	n.a.	305.00	250.00	325.00	325.00	335.00	280.00	420.00	400.00
Apple (Imp)	Rs./Each					200.00	200.00			230.00	230.00
Orange (Imp)	Rs./Each					190.00	190.00			250.00	250.00
R I C E											
				Marandagahamula							
Samba	Rs./kg	n.a.	n.a.	236.00	237.00	250.00	250.00	243.00	245.00	240.00	240.00
Nadu	Rs./kg	n.a.	n.a.	226.00	226.00	250.00	250.00	232.00	233.00	230.00	230.00
Kekulu (White)	Rs./kg	n.a.	n.a.	217.00	216.00	n.a.	n.a.	223.00	223.00	n.a.	n.a.
Kekulu (Red)	Rs./kg	n.a.	n.a.	230.00	236.00	n.a.	n.a.	223.00	230.00	n.a.	n.a.
Ponni Samba (Imp)	Rs./kg	228.00	228.00	n.a.	n.a.	240.00	240.00			230.00	230.00
Nadu (Imp)	Rs./kg	218.00	218.00	n.a.	n.a.	230.00	230.00			220.00	220.00
Kekulu (White) (Imp)	Rs./kg	210.00	210.00	n.a.	n.a.	230.00	230.00			n.a.	n.a.
F I S H											
		Peliyagoda		Negombo				Negombo			
Kelawalla	Rs./kg	1,200.00	1,000.00	1,100.00	930.00			1,620.00	1,620.00	2,100.00	2,100.00
Thalapath	Rs./kg	1,700.00	1,700.00	1,700.00	1,700.00			2,160.00	2,160.00	2,280.00	2,280.00
Balaya	Rs./kg	600.00	700.00	600.00	n.a.			790.00	n.a.	940.00	980.00
Paraw	Rs./kg	1,100.00	1,000.00	1,350.00	n.a.			2,020.00	n.a.	1,260.00	1,300.00
Salaya	Rs./kg	350.00	280.00	320.00	290.00			460.00	440.00	480.00	460.00
Hurulla	Rs./kg	n.a.	750.00	n.a.	850.00			n.a.	1,050.00	n.a.	940.00
Linna	Rs./kg	650.00	600.00	690.00	650.00			875.00	830.00	800.00	800.00

n.a. - Price is not reported in the respective market

■ Price increased by more than 5% compared to last Monday

■ Price decreased by more than 5% compared to last Monday