

# Credit Card Transaction Report

Total Revenue  
**\$55M**

Transaction Amount  
**45M**

Total Interest  
**7.8M**

Transaction Count  
**656K**

Card Categories	Total Revenue	Total Interest Earned	Total Transaction Amount
Blue	\$4,61,39,398	6495887.7	3,69,57,875
Silver	\$55,86,332	812081.3	45,86,746
Gold	\$24,54,072	373784.2	20,24,078
Platinum	\$11,35,608	161629.1	9,53,314
Total	\$5,53,15,410	7843382.2	4,45,22,013

Silver Blue Gold Platinum

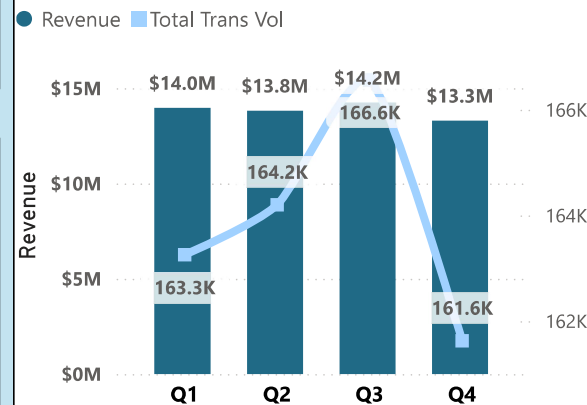
Week  
All

F M

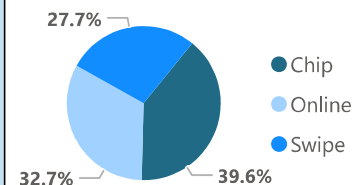
Med Low High

Q4 Q3 Q2 Q1

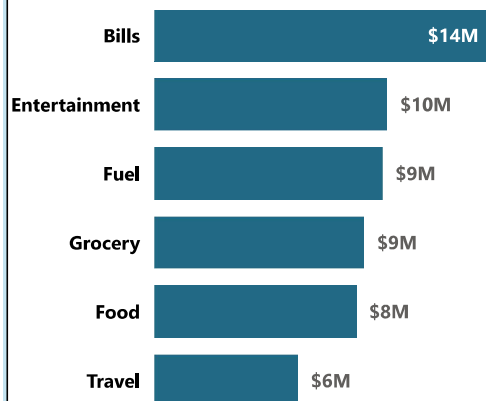
## OTR Revenue and Total Trans Count



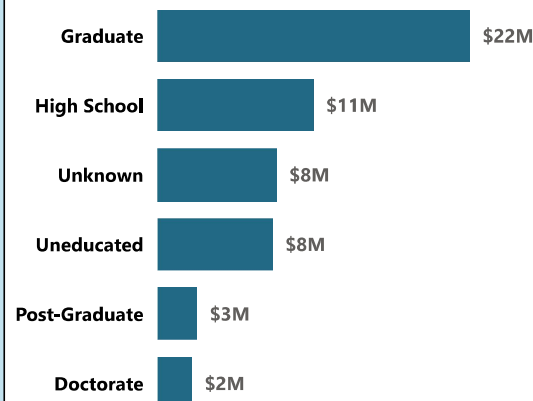
## Revenue By Chip Type



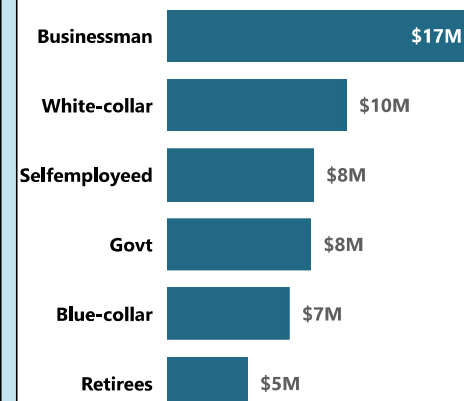
## Revenue By Expenditure Type



## Revenue By Education



## Revenue By Job Type



## Revenue By Card Type

