

Credit Card Transaction Report

Revenue
55M


Amount
45M

Total Interest
7.84M

Count
656K

card_category	Sum of Revenue	Sum of total_trans_amt	Sum of interest_earned
Blue	46139398	36957875	6,495,887.74
Silver	5586332	4586746	812,081.28
Gold	2454072	2024078	373,784.16
Platinum	1135608	953314	161,629.05
Total	55315410	44522013	7,843,382.23

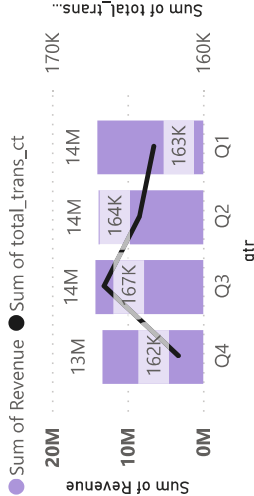
Average of client_num by qtr



Average of client_num by gender



QTR Revenue and Total_trans_count per QTR



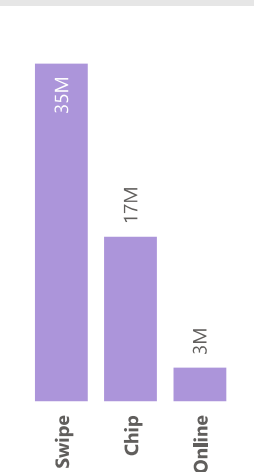
week_start_date



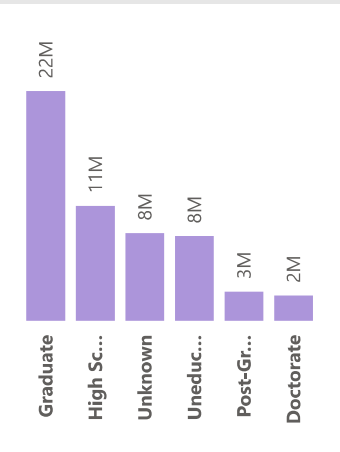
Card_Category



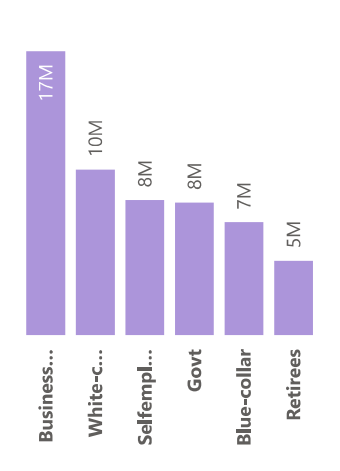
Revenue by Card Usage



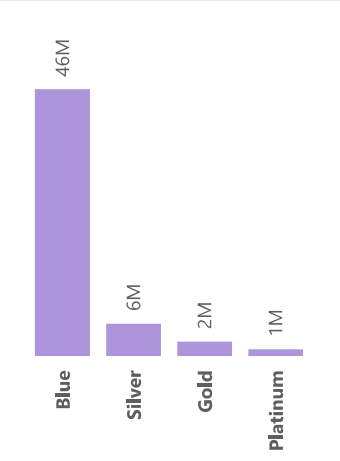
Revenue by Education Level



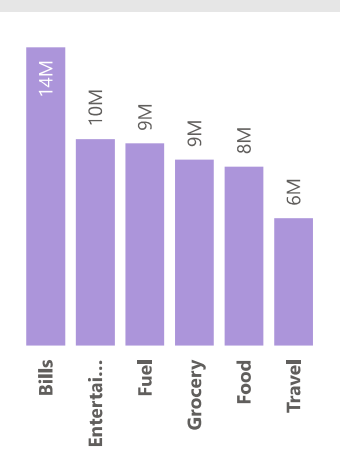
Revenue by Job Description



Revenue by Card Category



Revenue by Expenditure Type



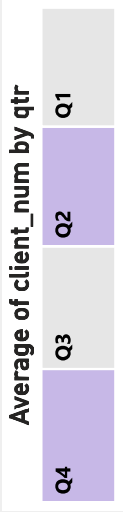
Credit Card Customer Report

Revenue55M

Income576M

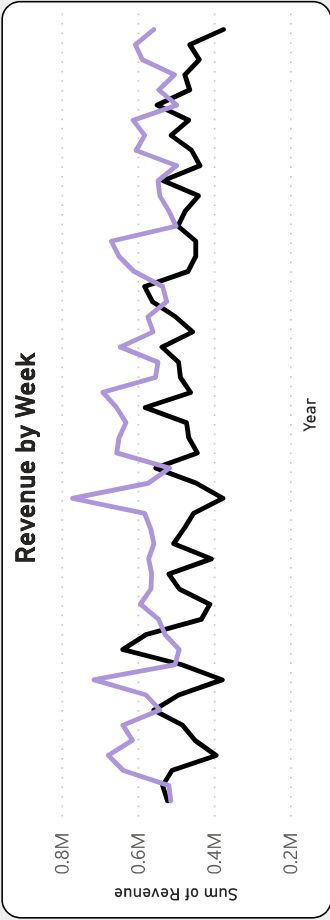
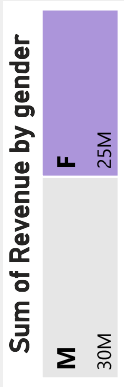
Total Interest7.84M

CSS3.19



week_start_date

All



customer_job	Sum of Revenue	Sum of income	Sum of interest_earned
Blue-collar	6904279	72262158	952,800.57
Businessman	17387832	186959919	2,539,390.31
Govt	8111701	88773989	1,160,016.37
Retirees	4535184	48675030	630,359.24
Total	55315410	575914439	7,843,382.23

