






Finde deinen Garten ▼



Verbinden

simplePlant  
www.simpleplant.de





smartGarten1 ▼



Luft

 35 %  25,5 °C

Wasser

pH 6,75 EC 1,15 mS

 55 %  23,5 °C




simplePlant  

www.simpleplant.de


I want to be a able
to choose between
my gardens right
here via dropdown
menu

The value the TDS-
sensor is measuring



Water temperature




Gartenzentrale






8:00 21:00







9:00 19:00


25 min





9:40 19:30


40 min

Zurücksetzen

simplePlant



www.simpleplant.de

- Dark moon means the light is snoozed for 30 minutes
- I want to choose the runtime of the fans (or pump) per hour with the slider
- When I hit this reset button I want to change my wifi credentials