

# SALES DASHBOARD MONTHLY

Year, Month

Multiple selections

Dashboard

Details

\$2.299

Sum of Sales

\$13K

Sum of Profit

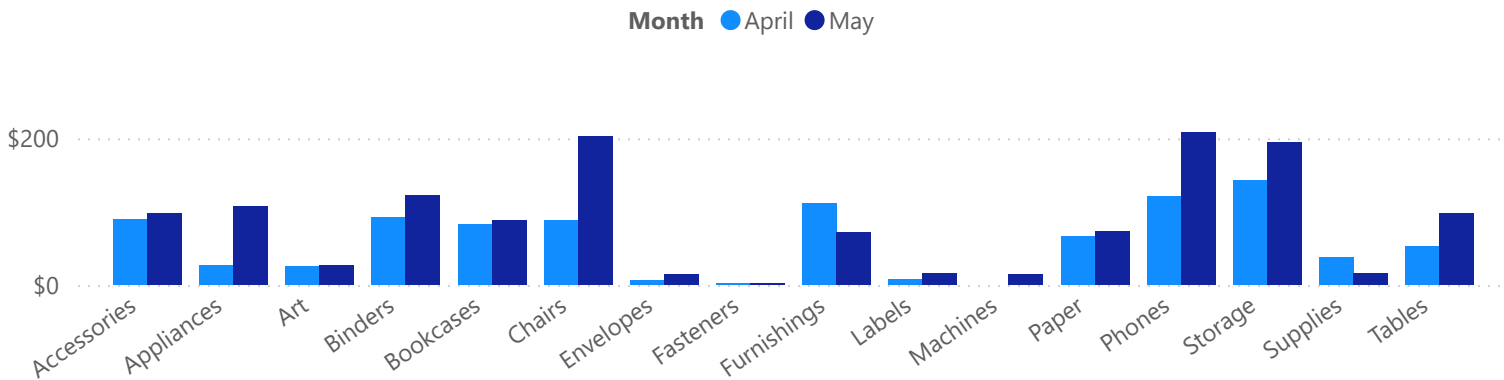
17,2%

Average of Discount

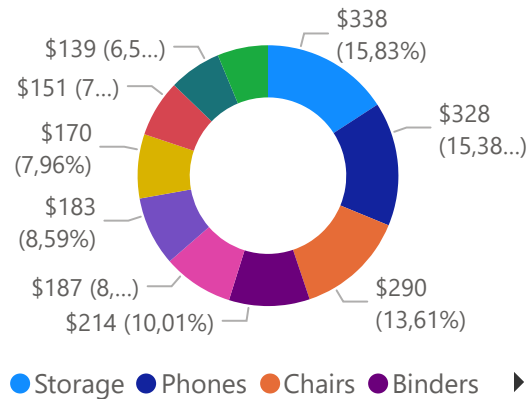
1560

Sum of Quantity

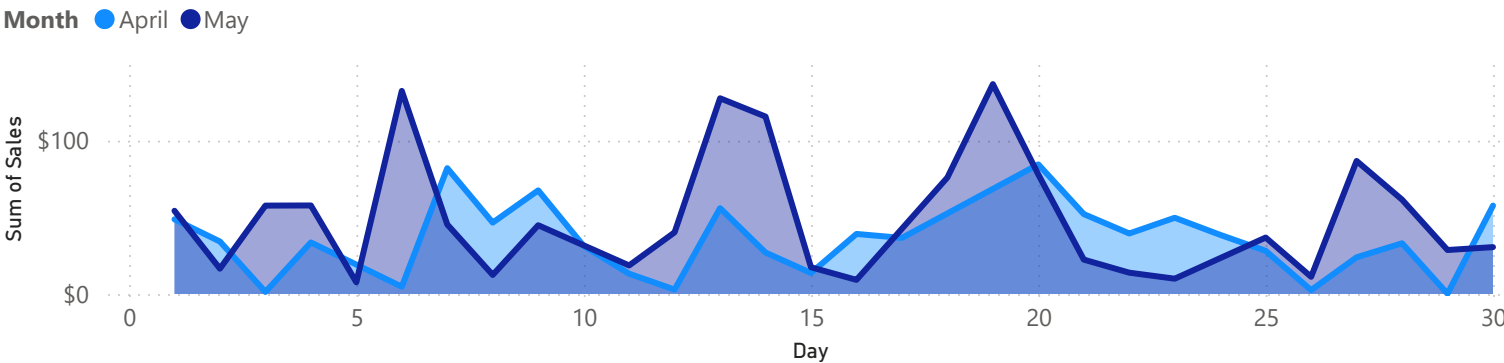
Sum of Sales by Sub-Category and Month



Sum of Sales by Sub-Category



Sum of Sales by Day and Month



Customer Name Sum of Sales

|                    |       |
|--------------------|-------|
| Brad Eason         | \$41  |
| Brian Moss         | \$93  |
| Bruce Degenhardt   | \$39  |
| Caroline Jumper    | \$39  |
| Christopher Schild | \$72  |
| Dorothy Badders    | \$59  |
| Greg Tran          | \$45  |
| Janet Martin       | \$38  |
| Total              | \$499 |