



PROGRAM STUDI TEKNIK INFORMATIKA

FAKULTAS TEKNIK

UNIVERSITAS PELITA BANGSA

UJIAN TENGAH SEMESTER

Nama : Ahmad Rosyidin
NIM : 311910640
Mata Kuliah : Pemrograman Web
Program Studi/Semester : Teknik Informatika

1. Buat file dengan nama Lab6Web, setelah itu ketik perintah seperti berikut

```
File Edit Selection View Go Run Terminal Help
Lab6Web.html - Visual Studio Code

Lab6Web.html x # lab6web.css 2
C:\Users\Ahmad Rosyidin\Downloads> Lab6Web.html > html > body.white > script
1 <!DOCTYPE html>
2 <html lang="en">
3
4 <head>
5   <meta charset="UTF-8">
6   <meta content="IE=edge" http-equiv="X-UA-Compatible">
7   <meta content="width=device-width,initial-scale=1" name="viewport">
8   <meta content="description" name="description">
9   <meta name="google" content="notranslate" />
10  <meta content="Mashup templates have been developped by Orson.io team" name="author">
11
12  <!-- Disable tap highlight on IE -->
13  <meta name="msapplication-tap-highlight" content="n [Follow link](file:///c:/Users/Ahmad Rosyidin/Downloads/assets/apple-icon-180x180.png) (ctrl + click)
14
15  <link rel="apple-touch-icon" sizes="180x180" href="/assets/apple-icon-180x180.png">
16  <link href="/assets/favicon.ico" rel="icon">
17
18  <title>Title page</title>
19
20  <link href="/lab6web.css" rel="stylesheet"></head>
21
22  <body class="white">
23
24
25  <!-- Add your site or app content here -->
26  <div class="container">
27    <div class="row">
28      <div class="col-xs-12 col-md-6">
29
30        <div class="template-example">
31          <h2 class="template-title-example">PRAKTIKUM UTS AHMAD ROSYIDIN(311910640)</h2>
32          <p>Berikut kami sampaikan teknis pelaksanaan Sidang KP sebagai prasyarat untuk
33            mengambil skripsi dan pelaksanaan Sidang Skripsi secara daring sebagai prasyarat
```

```
File Edit Selection View Go Run Terminal Help Lab6Web.html - Visual Studio Code
Lab6Web.html X # lab6web.css 2
C:\Users> Ahmad Rosyidin > Downloads > Lab6Web.html > html > body.white > script
61 2) bukti uji diskusi yang telah selesai (berikutnya akan sudah mencapai 430 SKS,
62 tidak ada nilai "E" dan maksimal 2 buah nilai "D"),
63 3) bukti lunas administrasi keuangan sampai bulan berlangsungnya sidang
64 Skripsi;
65 4) file softcopy Skripsi lengkap.
66 </p>
67 </div>
68
69 <div class="template-example">
70 <h2 class="template-title-example">Judul</h2>
71
72 <table class="table table-bordered">
73 <tr><td><h1>H1: Judul 1</h1></td></tr>
74 <tr><td><h2>H2: Judul 2</h2></td></tr>
75 <tr><td><h3>H3: Judul 3</h3></td></tr>
76 <tr><td><h4>H4: Judul 4</h4></td></tr>
77 </table>
78
79 </div>
80
81 <div class="template-example">
82 <h2 class="template-title-example">Daftar</h2>
83 <div class="row">
84 <div class="col-md-6">
85 <h3 class="template-title-example">Dipesan</h3>
86 <ul>
87 <li>Prosedur pemantauan yang ditingkatkan</li>
88 <li>Topik lorem pada misa</li>
89 <li>Pemain antioksidan dalam harga pisang</li>
90 </ul>
91 </div>
92 <div class="col-md-6">
93 <h3 class="template-title-example">Nomor</h3>
```

```
File Edit Selection View Go Run Terminal Help Lab6Web.html - Visual Studio Code
Lab6Web.html X # lab6web.css 2
C:\Users> Ahmad Rosyidin > Downloads > Lab6Web.html > html > body.white > script
90 </ul>
91 </div>
92 <div class="col-md-6">
93 <h3 class="template-title-example">Nomor</h3>
94 <ol>
95 <li>Prosedur pemantauan yang ditingkatkan</li>
96 <li>Topik lorem pada misa</li>
97 <li>Pemain antioksidan dalam harga pisang</li>
98 </ol>
99 </div>
100 </div>
101 </div>
102
103 </div>
104
105 <div class="col-xs-12 col-md-6">
106 <div class="template-example">
107 <h2 class="template-title-example">Pilihan</h2>
108
109 <div class="row">
110 <div class="col-md-6">
111 <h3 class="template-title-example">Sosial Media</h3>
112 <ul class="list-icons">
113 <li>
114 <a href="" class="social-round-icon fa-icon">
115 <i class="fa fa-facebook"></i>
116 </a>
117 </li>
118 <li>
119 <a href="" class="social-round-icon fa-icon">
120 <i class="fa fa-twitter"></i>
121 </a>
122 </li>
```

```
File Edit Selection View Go Run Terminal Help Lab6Web.html - Visual Studio Code
Lab6Web.html X # lab6web.css 2
C:\> Users > Ahmad Rosyidin > Downloads > Lab6Web.html > html > body.white > script
105 <div class="col-xs-12 col-md-6">
106 <div class="template-example">
107 <h2 class="template-title-example">Pilihan</h2>
108
109 <div class="row">
110 <div class="col-md-6">
111 <h3 class="template-title-example">Sosial Media</h3>
112 <ul class="list-icons">
113 <li>
114 <a href="" class="social-round-icon fa-icon">
115 <i class="fa fa-facebook"></i>
116 </a>
117 </li>
118 <li>
119 <a href="" class="social-round-icon fa-icon">
120 <i class="fa fa-twitter"></i>
121 </a>
122 </li>
123 <li>
124 <a href="" class="social-round-icon fa-icon">
125 <i class="fa fa-linkedin"></i>
126 </a>
127 </li>
128 <li>
129 <a href="" class="social-round-icon fa-icon">
130 <i class="fa fa-instagram"></i>
131 </a>
132 </li>
133 </ul>
134 </div>
135 <div class="col-md-6">
136 <h3 class="template-title-example">IKON DASAR</h3>
137 <ul class="list-icons">
```

```
File Edit Selection View Go Run Terminal Help Lab6Web.html - Visual Studio Code
Lab6Web.html X # lab6web.css 2
C:\> Users > Ahmad Rosyidin > Downloads > Lab6Web.html > html > body.white > script
134 </div>
135 <div class="col-md-6">
136 <h3 class="template-title-example">IKON DASAR</h3>
137 <ul class="list-icons">
138 <li>
139 <span class="fa-icon">
140 <i class="fa fa-facebook"></i>
141 </span>
142 </li>
143 <li>
144 <span class="fa-icon">
145 <i class="fa fa-twitter"></i>
146 </span>
147 </li>
148 <li>
149 <span class="fa-icon">
150 <i class="fa fa-linkedin"></i>
151 </span>
152 </li>
153 <li>
154 <span class="fa-icon">
155 <i class="fa fa-instagram"></i>
156 </span>
157 </li>
158 </ul>
159 </div>
160
161 </div>
162
163
164
165
166
```

The screenshot shows a Visual Studio Code editor window titled 'Lab6Web.html - Visual Studio Code'. The editor is open to a file named 'Lab6Web.html' in the 'Downloads' directory. The code is an HTML document using Bootstrap 5, demonstrating a grid layout with buttons. The code is as follows:

```

165
166
167 </div>
168
169 <div class="template-example">
170   <h2 class="template-title-example">TOMBOL</h2>
171   <div class="row">
172     <div class="col-md-6">
173       <h3 class="template-title-example">UTAMA</h3>
174       <div class="row">
175         <div class="col-md-6">
176           <p><a href="" class="btn btn-primary btn-lg">Besar</a></p>
177           <p><a href="" class="btn btn-primary">Sedang </a></p>
178           <p><a href="" class="btn btn-primary btn-sm">Kecil</a></p>
179         </div>
180       </div>
181     </div>
182     <h3 class="template-title-example">DEFAULT</h3>
183     <div class="row">
184       <div class="col-md-6">
185         <p><a href="" class="btn btn-default btn-lg">Besar</a></p>
186         <p><a href="" class="btn btn-default">Sedang </a></p>
187         <p><a href="" class="btn btn-default btn-sm">Kecil</a></p>
188       </div>
189     </div>
190   </div>
191
192
193 <div class="col-md-6">
194   <h3 class="template-title-example">SEKUNDER</h3>
195   <div class="row">
196     <div class="col-md-6">
197       <p><a href="" class="btn btn-info btn-lg">Besar</a></p>

```

The bottom status bar indicates the current position is 'Ln 249, Col 66' and 'Spaces: 2'. The language mode is set to 'HTML'.

File Edit Selection View Go Run Terminal Help

Lab6Web.html - Visual Studio Code

Lab6Web.html X # lab6web.css 2

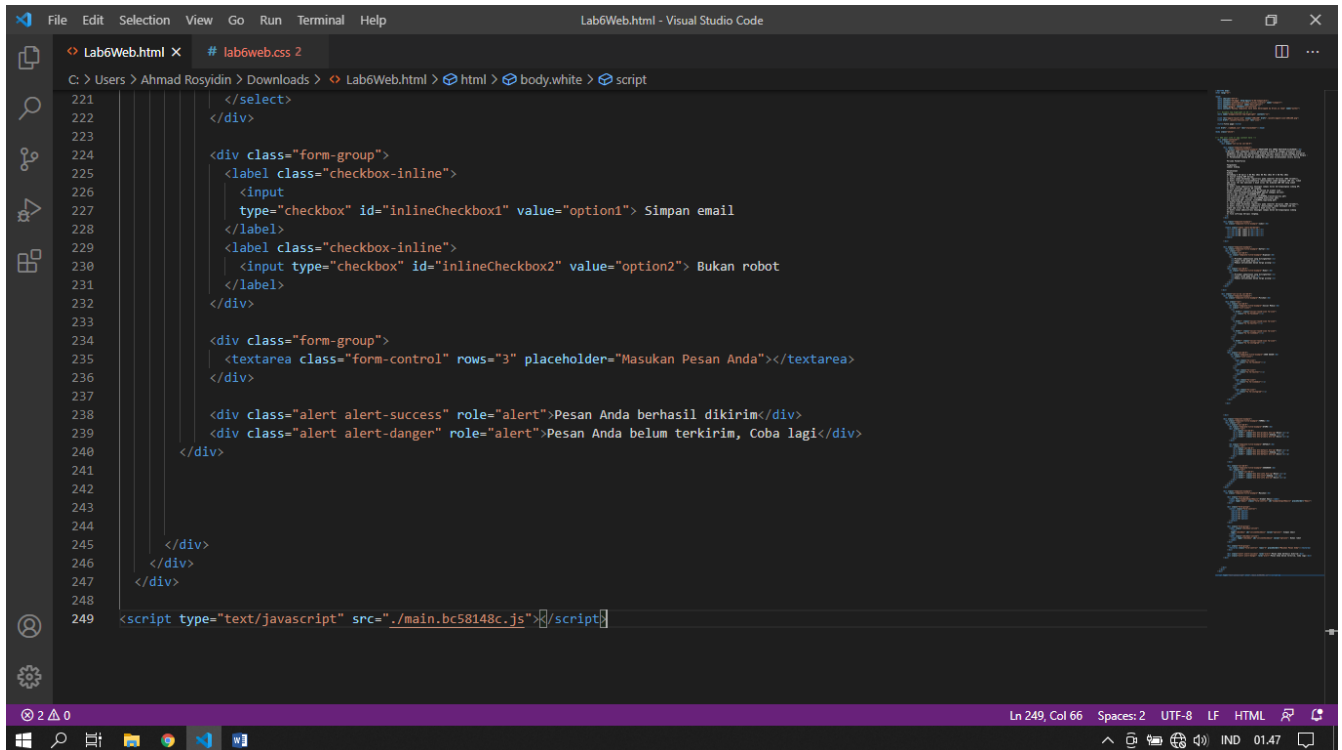
C:\Users> Ahmad Rosyidin > Downloads > Lab6Web.html > html > body.white > script

```

189     </div>
190
191   </div>
192
193   <div class="col-md-6">
194     <h3 class="template-title-example">SEKUNDER</h3>
195     <div class="row">
196       <div class="col-md-6">
197         <p><a href="" class="btn btn-info btn-lg">Besar</a></p>
198         <p><a href="" class="btn btn-info">Sedang </a></p>
199         <p><a href="" class="btn btn-info btn-sm">Kecil</a></p>
200       </div>
201     </div>
202   </div>
203 </div>
204 </div>
205
206 <div class="template-example">
207   <h2 class="template-title-example">Masukan</h2>
208
209   <div class="form-group">
210     <label for="exampleInputEmail1">Alamat Email</label>
211     <input type="email" class="form-control" id="exampleInputEmail1" placeholder="Email">
212   </div>
213
214   <div class="form-group">
215     <select class="form-control">
216       <option>1</option>
217       <option>2</option>
218       <option>3</option>
219       <option>4</option>
220       <option>5</option>
221     </select>

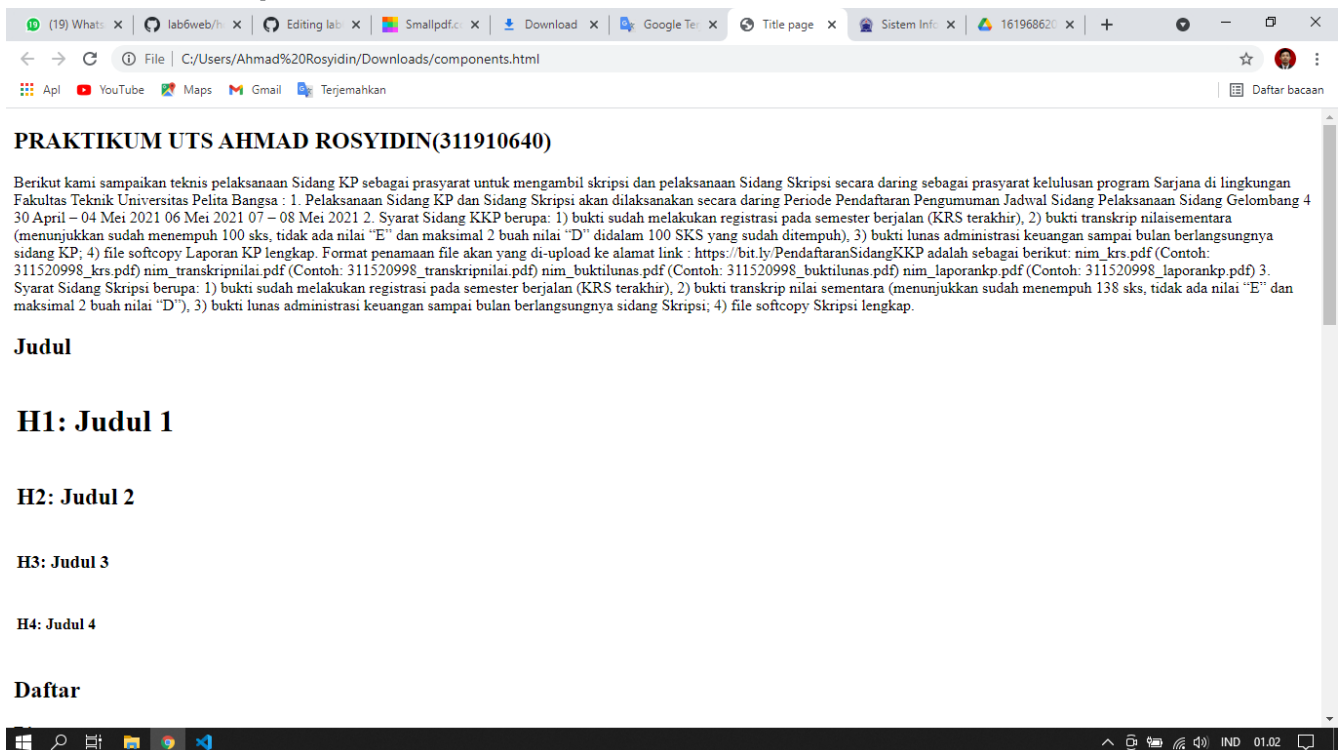
```

Ln 249, Col 66 Spaces: 2 UTF-8 LF HTML



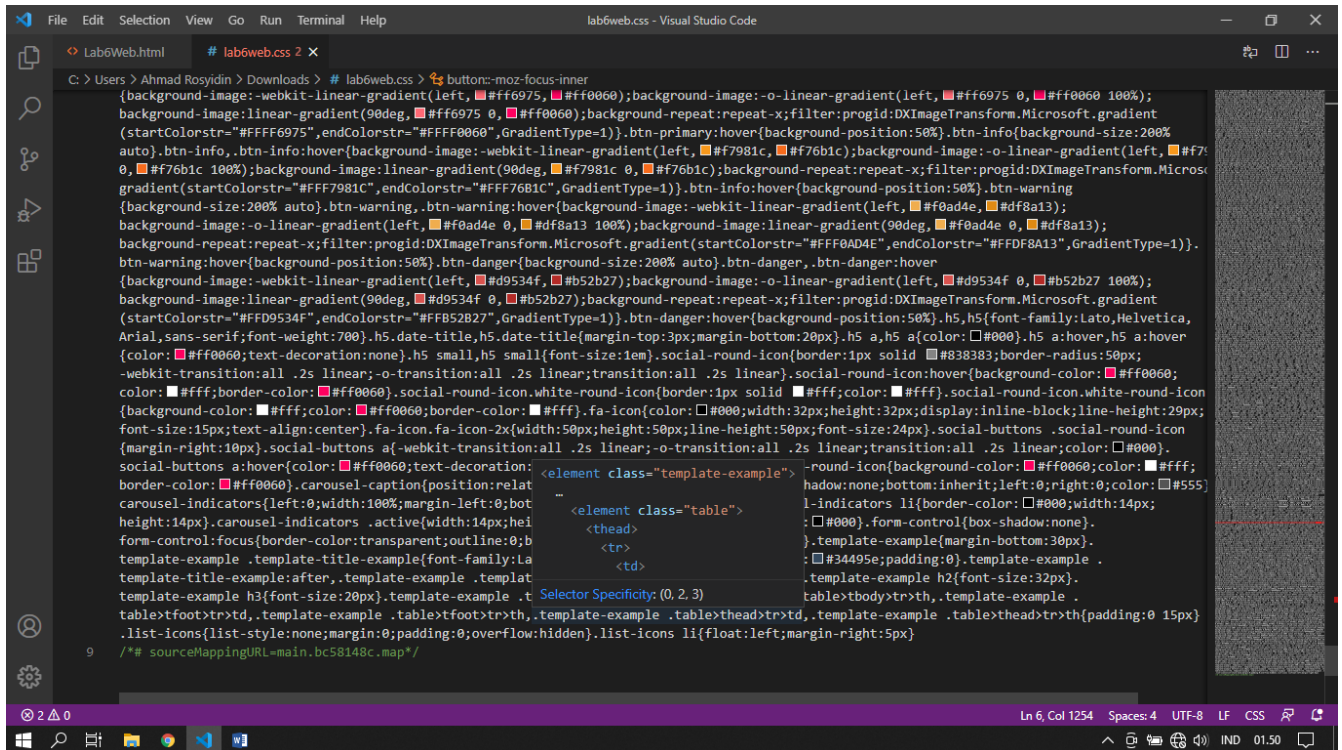
```
221     </select>
222   </div>
223
224   <div class="form-group">
225     <label class="checkbox-inline">
226       <input
227         type="checkbox" id="inlineCheckbox1" value="option1"> Simpan email
228     </label>
229     <label class="checkbox-inline">
230       <input type="checkbox" id="inlineCheckbox2" value="option2"> Bukan robot
231     </label>
232   </div>
233
234   <div class="form-group">
235     <textarea class="form-control" rows="3" placeholder="Masukan Pesan Anda"></textarea>
236   </div>
237
238   <div class="alert alert-success" role="alert">Pesan Anda berhasil dikirim</div>
239   <div class="alert alert-danger" role="alert">Pesan Anda belum terkirim, Coba lagi</div>
240 </div>
241
242
243
244
245 </div>
246 </div>
247 </div>
248
249 <script type="text/javascript" src="..main.bc58148c.js"></script>
```

2. Setelah itu buka pada browser

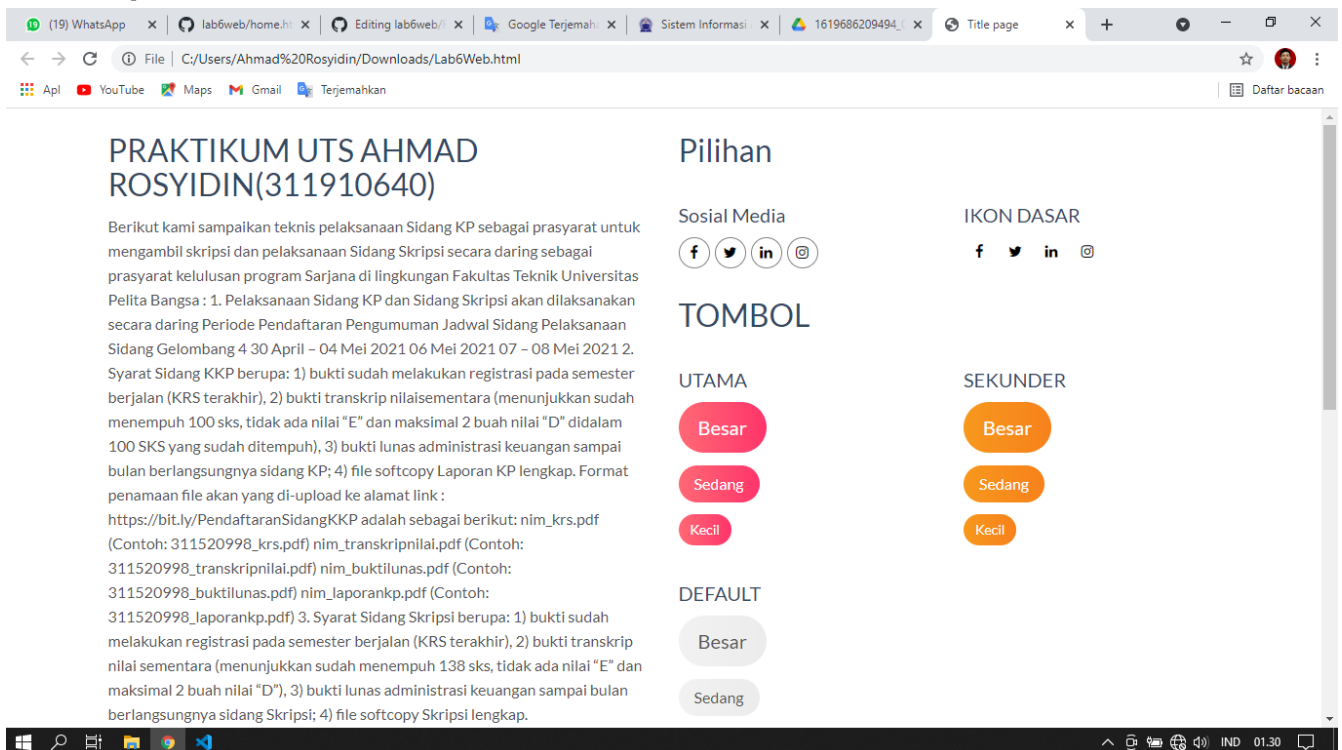


3. Lalu buat file css

[illegible]



4. Refresh pada browser



Judul

H1: Judul 1

H2: Judul 2

H3: Judul 3

H4: Judul 4

Daftar

Dipesan

- Prosedur pemantauan yang ditingkatkan
- Topik lorem pada misa
- Pemain antioksidan dalam harga pisang

Nomor

- Prosedur pemantauan yang ditingkatkan
- Topik lorem pada misa
- Pemain antioksidan dalam harga pisang

Masukan

Alamat Email

Email

1

☐ Simpan email ☐ Bukan robot

Masukan Pesan Anda

Pesan Anda berhasil dikirim

Pesan Anda belum terkirim, Coba lagi

Selesai.