

Retail Transaction Dashboard

MySkill

category

payment_method

Select date range

Revenue

\$8.69B

Customer

4.0K

Profit

\$2.03B

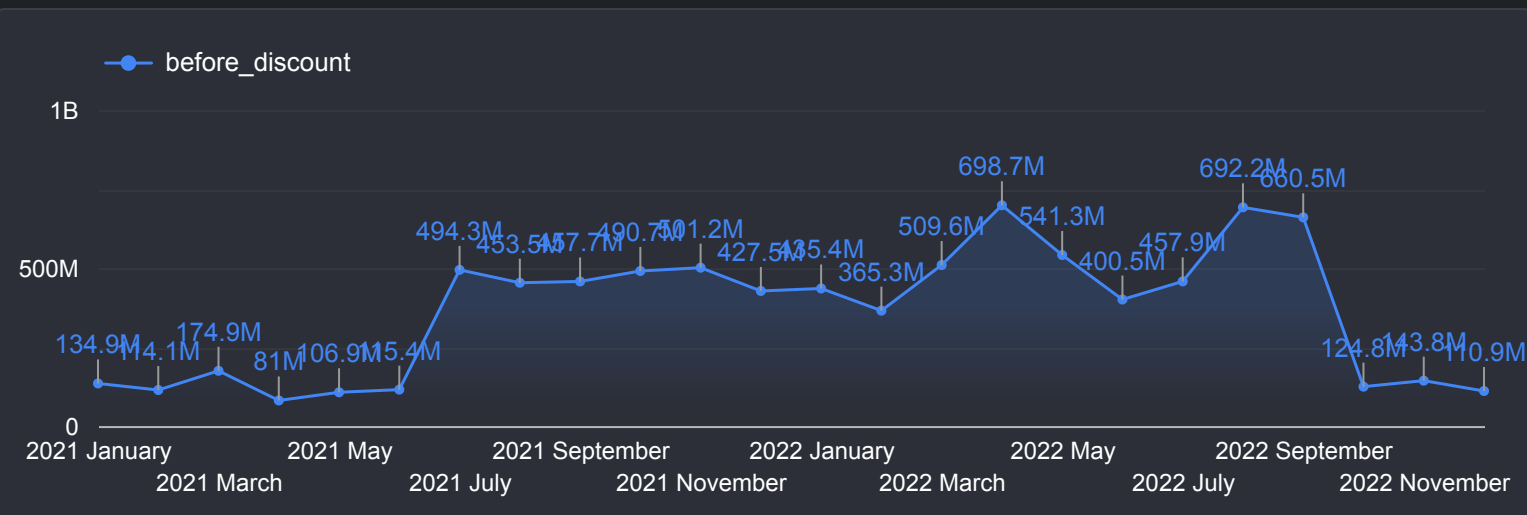
Discount

\$33.83M

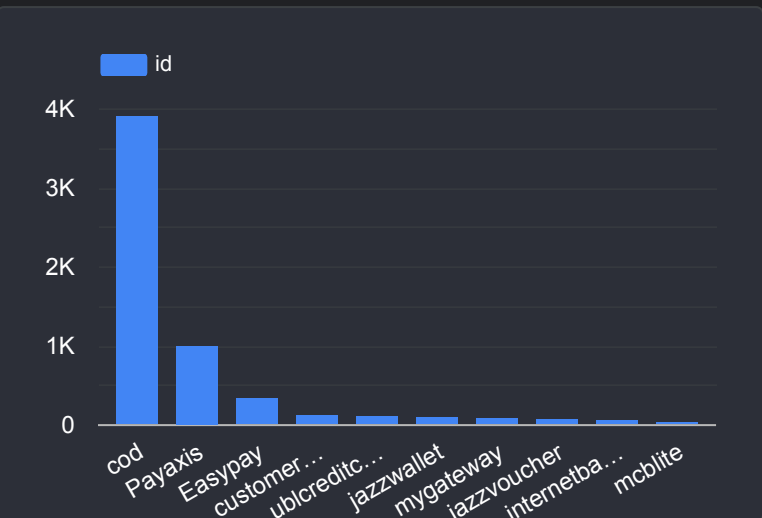
Quantity

13.6K

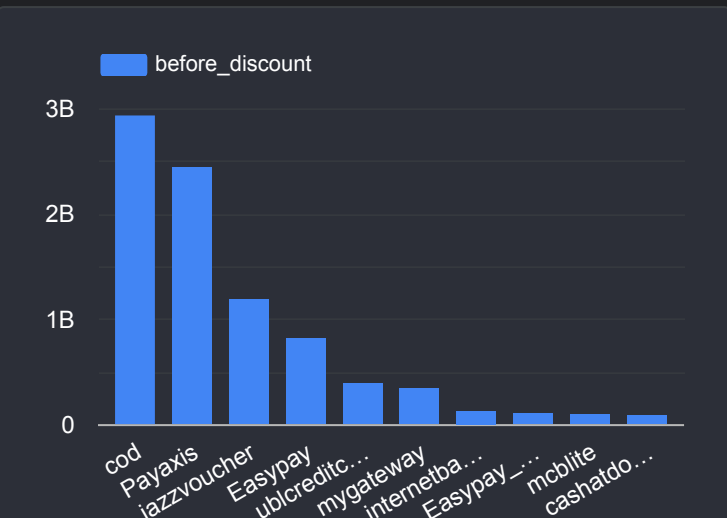
Revenue trend



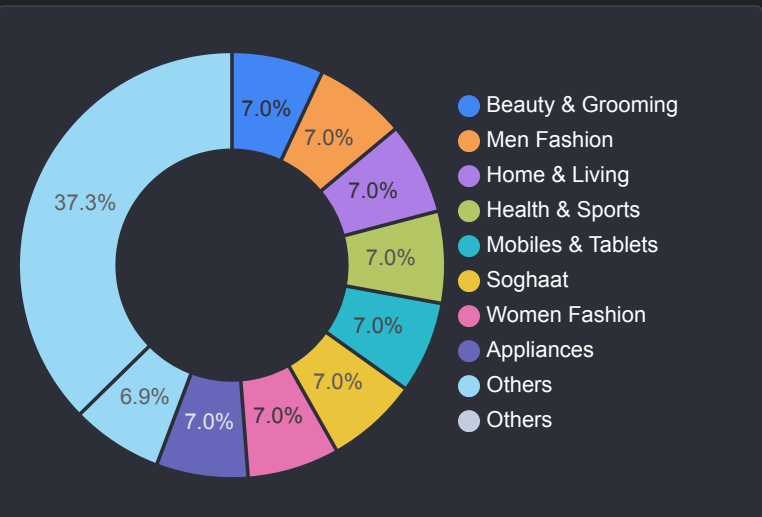
Transaction per payment method



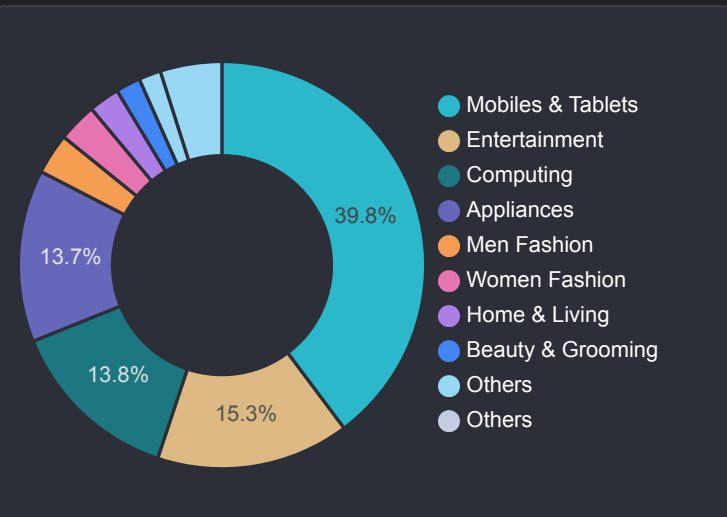
Value per payment method



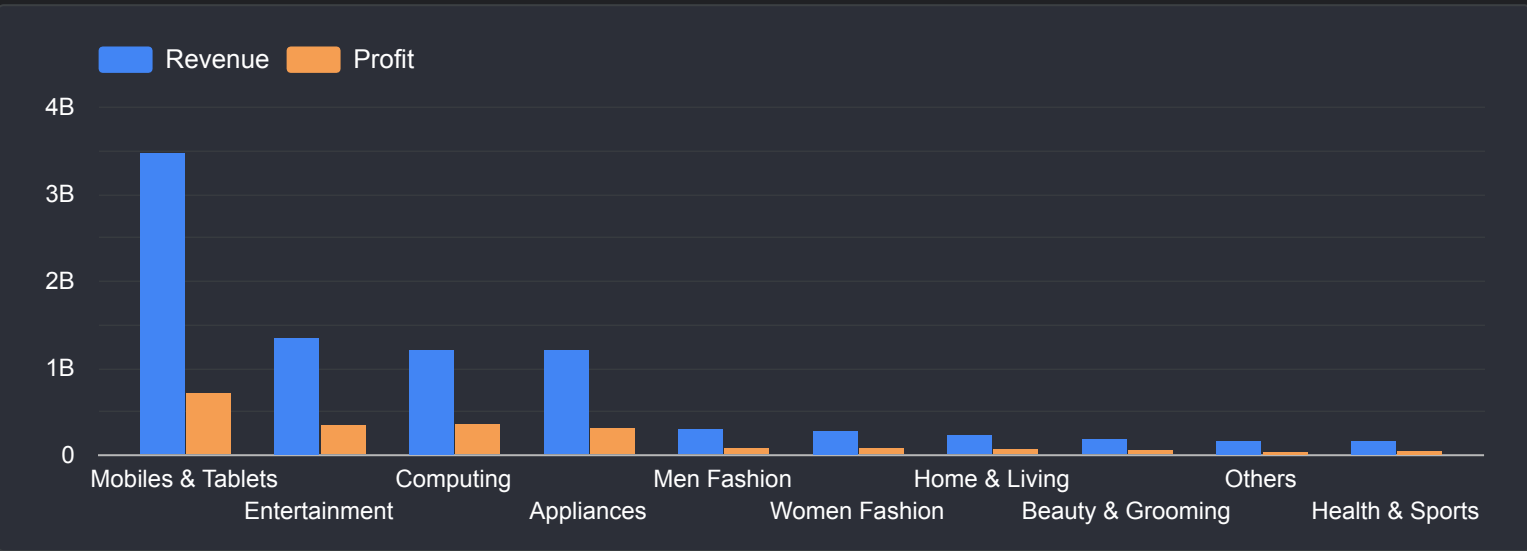
Transaction per category



Value per category



Revenue and Profit by category



Product details summary

	category 1	sku_name	revenue 2	qty_ordered	discount_amount
1.	Women Fashion	AmanJee_PB003	10,996,800	5	0
2.	Women Fashion	AmanJee_PB001	10,109,400	5	0
3.	Women Fashion	Naushemian_#0029-Pstachio Green-M	7,540,000	2	0
4.	Women Fashion	Naushemian_#0028-Offwhite-M	6,960,000	2	0
5.	Women Fashion	Motifz_MWU01697-999-BUFF	6,664,200	10	0
6.	Women Fashion	palwasha_SKU027	5,220,000	2	0
1 - 100 / 3202 < >					

Customers details summary

	customer_id	revenue	qty_ordered	discount_amount
1.	C206125L	520,122,250	1,010	0
2.	C460487L	518,752,000	1,000	0
3.	C378684L	122,152,408	33	0
4.	C492850L	114,752,710	47	440,800
5.	C374672L	109,412,998	71	0
6.	C200115L	102,398,478	33	0
1 - 100 / 3998 < >				