

NSE Stock Market Analytics Dashboard

Company

All

Market Cap

67.38T

Sum of
MarketCap

Current Price

10.60K

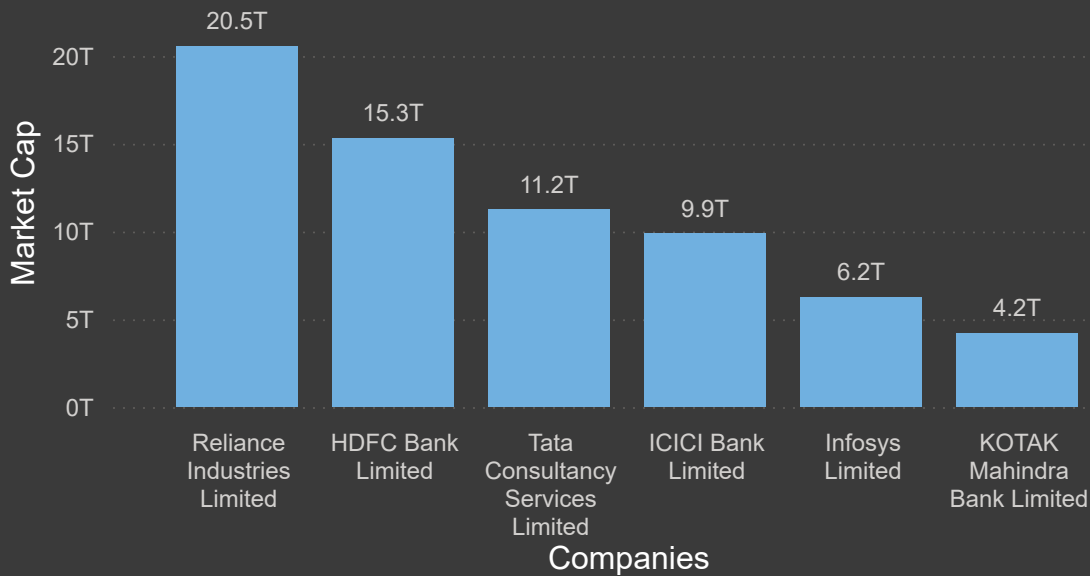
Sum of
CurrentPrice

1 Year Return

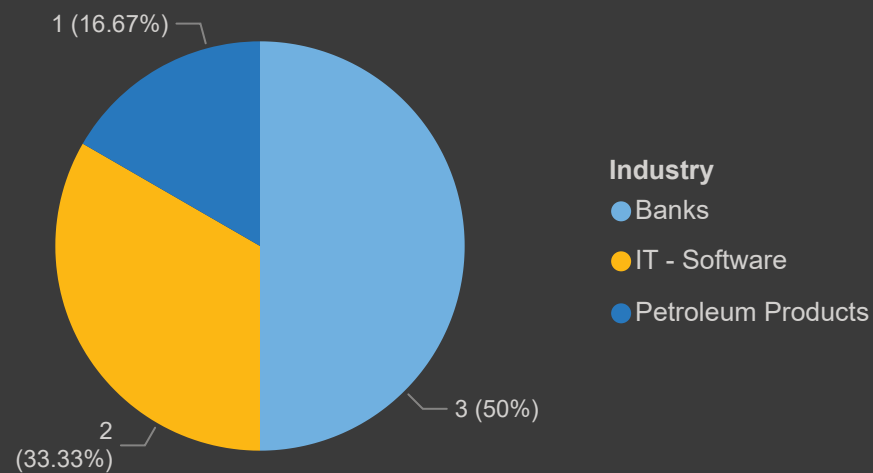
38.00







Sum of
OneYearReturn

Market Cap by Company



MarketCap Distribution by Industry



Logo Url	CurrentPrice	Company	High	Industry	Low	MarketCap	OneYearReturn	Open	PreviousClose
	2,103.00	KOTAK Mahindra Bank Limited	2,119.90	Banks	2,092.40	41,81,81,10,03,392.00	22.21	2,095.00	2,079.70
	1,507.00	Infosys Limited	1,510.20	IT - Software	1,492.50	62,49,46,94,44,096.00	-14.31	1,496.00	1,502.80
	1,379.10	ICICI Bank Limited	1,382.50	Banks	1,373.60	98,56,23,48,15,488.00	10.87	1,375.10	1,373.00
	3,100.00	Tata Consultancy Services Limited	3,123.50	IT - Software	3,086.60	1,12,24,03,09,04,320.00	-20.14	3,106.00	3,106.00
	996.45	HDFC Bank Limited	997.95	Banks	985.60	1,53,23,60,44,51,328.00	18.47	991.25	989.60
	1,518.00	Reliance Industries Limited	1,523.70	Petroleum Products	1,511.50	2,05,47,11,09,61,152.00	20.91	1,520.90	1,518.90

High vs Low Price Comparison



