


# supermarket\_sales Report

## Filters

City

Unit price



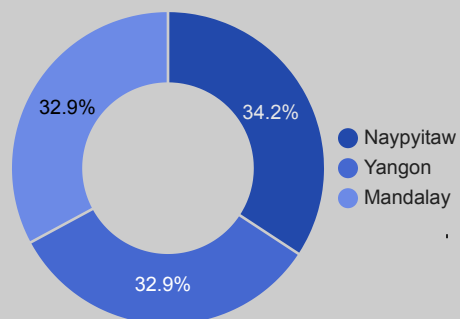
Default Data  
Click to select U

✓ Customer... Total R...

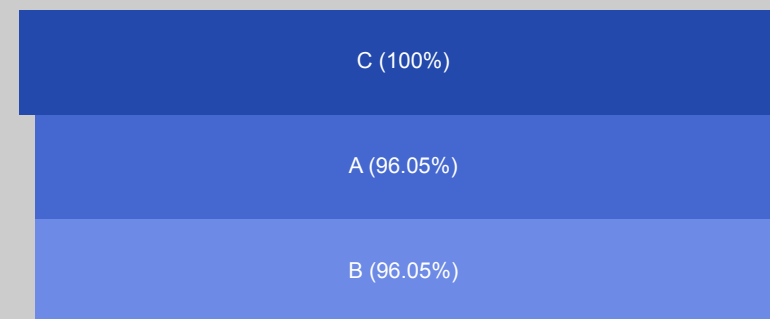
🔍 Type to search

|   |        |        |
|---|--------|--------|
| ✓ | Member | 148.6K |
| ✓ | Normal | 143.6K |

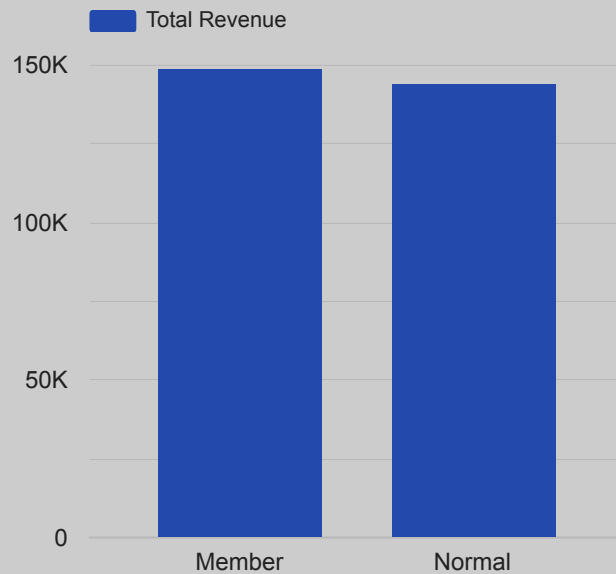
## City by Total Revenue



## Total Revenue Funnel



## Total Revenue by Customer type



## Total Revenue over time

