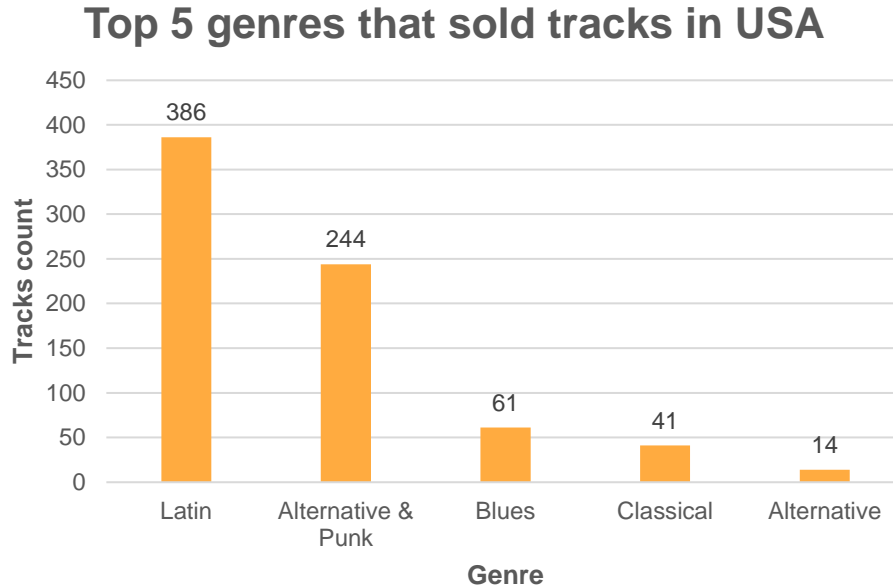
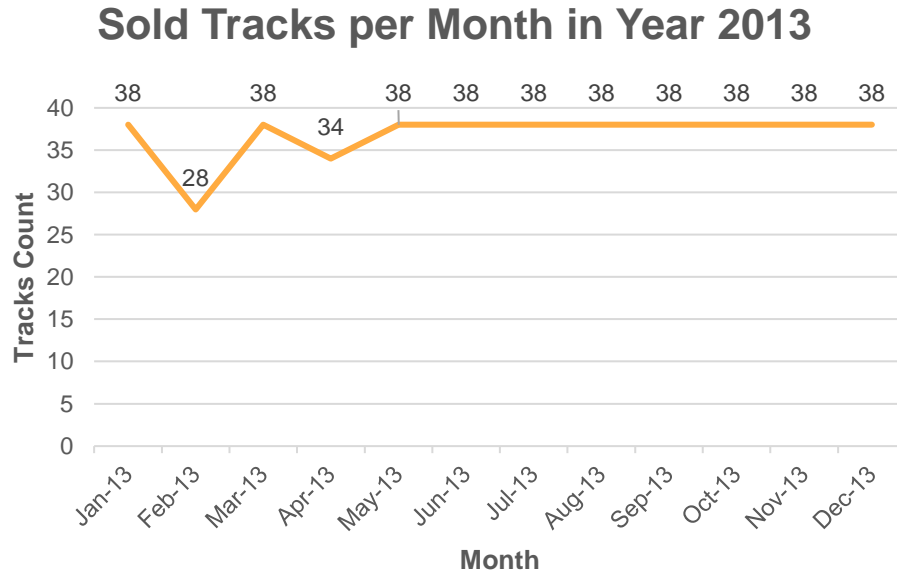


Question 1: What are the top 5 genres that sold tracks in USA?



Graph shows that the most genres sold in USA are Latin (386 tracks) and Alternative & Punk (244 tracks). Other genres are less sold by far.

Question 2: How many tracks sold each month during year 2013?



We can see from the line chart that the lowest months of year 2013 in number of tracks sold were February (28 track) and April (34 track). Tracks count sold in all other months was 38 track.

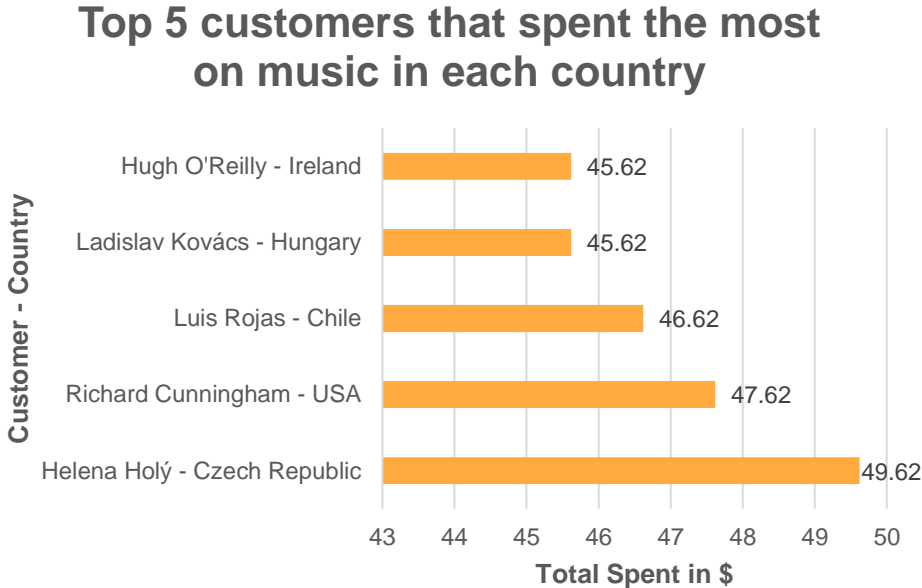
Question 3: What were the top ten albums during year 2012?

Top 10 Albums in Year 2012



This bar chart shows the top 10 albums sold during year 2012. The album named “ The Office, Season 3” sold more than double as much than the second album “Battlestar Galactica (Classic), Season 1”.

Question 4: Who are the customers that spent the most on music in each country?



A bar chart representing top 5 customers and their countries that spent the most on music per country.