

project

Device Store

Team Members

Muhammad Elsyed Muhammad Ahmed	2305273
Muhammad Ashraf Fathy Ahmed	2305181
Yasser Ali Muhammad Muhammad	2305268
Ahmed Hesham Ahmed Fouad El_kady	2305277
Adel Majid Al-Rashidi	2305291



Scan me to get source code

Device Store


A special program for an online store that sells laptops and records customer data

What the program contains:

- 1-The ability to log in to more than one user and record user data in Database**
- 2- The ability to add, modify and delete laptops from the store and then display them in the store (with those operations synchronized in the database)**
- 3- Calculating total profits, total customers, and the number of devices sold**
- 4- A receipt appears to the customer after the purchase process, containing the customer's data along with what was purchased**
- 5- A working mechanism to manage all the problems that could be caused when the user enters values incorrectly, while directing him to the correct method.**
- 6- A list shown to the manager of all sales transactions that occurred**
- 7- The ability to log in and out smoothly without stopping the program from working**
- 8 - The user is allowed to purchase more than one laptop at the same time and in any quantity he wants in the same process**

Login and Signup page

Device Store



Create Account


Create new Account

Login Account

[Forget Password?](#)

Login

Device Store



Create Account

Already have account

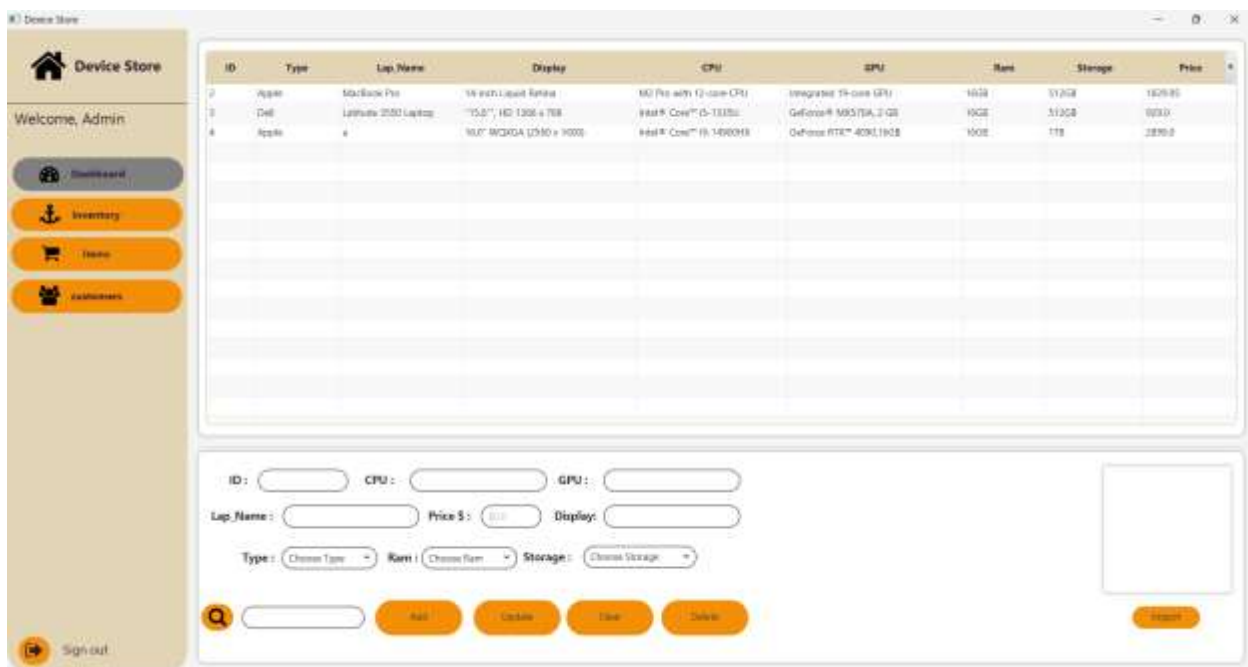
Register Account

Sign up

Dashboard page



Inventory page



add button: to add laptop to inventory table

remove button: to remove laptop to inventory table

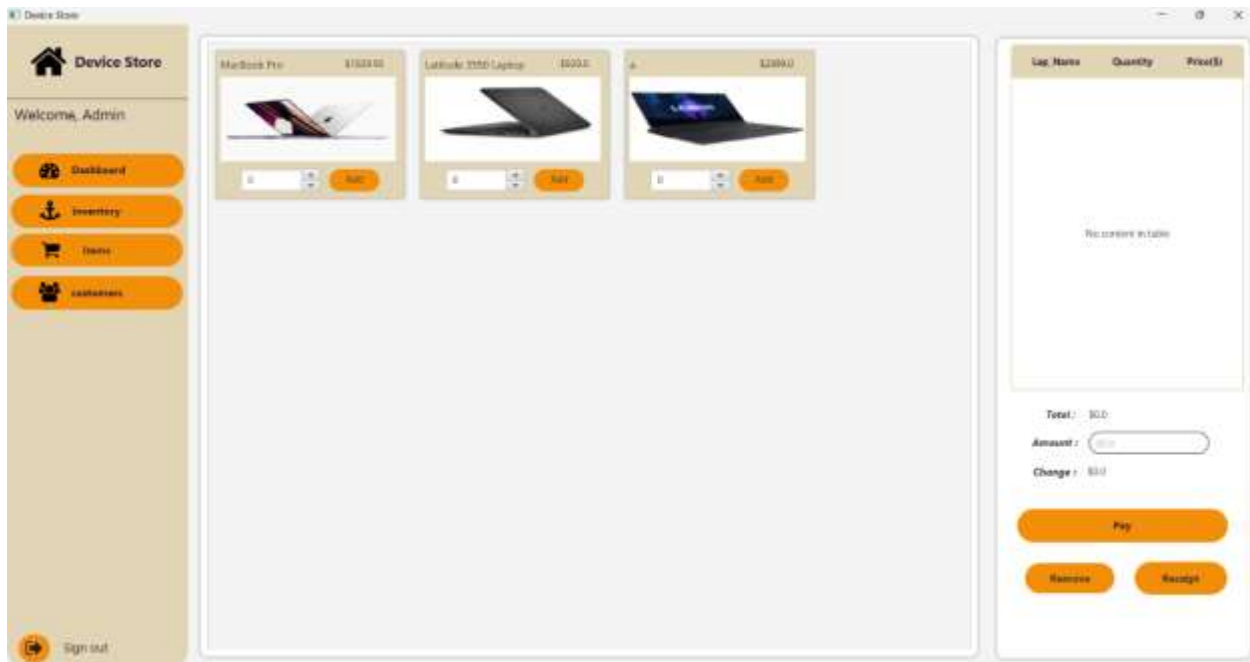
update button: to update laptop to inventory table

Clear button: Clears all selection boxes and data text box

input button: To add a image of a laptop

search bar: To search for a laptop using its name

Items Page



add button: to add laptop to card.

pay button: To complete the purchase process, note that the price of the goods on the card is deducted from the amount listed by the user, and then the remainder appears in the change.

remove button: to remove selected item from card.

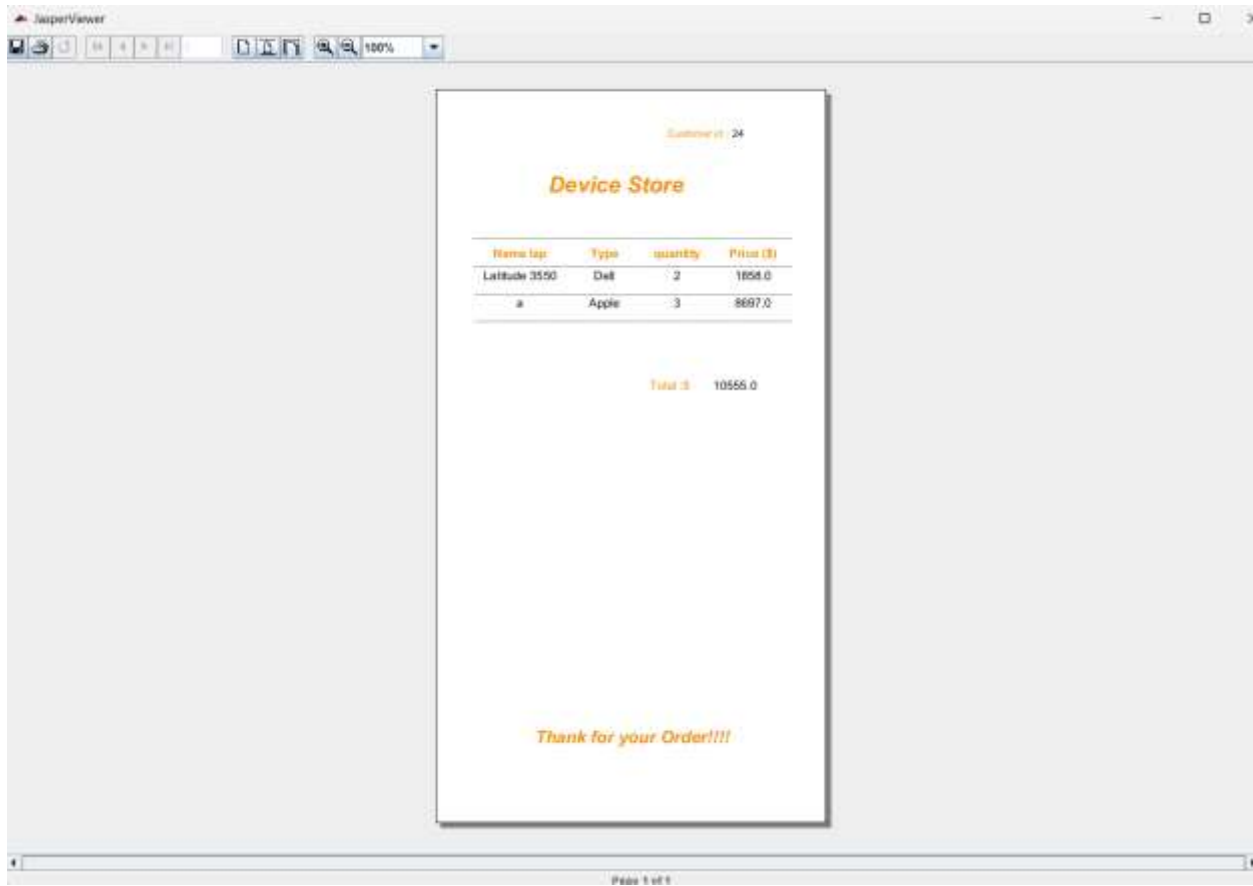
Receipt button: To display the receipt that contains all the data for the purchase.

Customers Page

The screenshot displays the 'Device Store' application interface. On the left is a sidebar with navigation links: Dashboard, Inventory, Items, and Customers. The main area shows the 'Customers' table with the following data:

Customer ID	Total (\$)	Cashier
1	299.51	admin
2	299.95	admin
3	1799.37	admin
4	48.0	admin
5	5490.0	admin
6	11285.0	admin
7	1198.0	admin
8	2890.0	admin
9	3638.4	admin
10	9146.75	admin
11	3603.9	admin
12	5488.89	admin
13	3603.9	admin
14	3603.9	admin
15	3707.9	admin
16	9195.75	admin
17	7347.85	redacted!
18	14947.75	redacted!
19	3638.9	admin
20	3638.9	admin
21	3638.8	admin
22	3638.8	admin
23	9146.75	admin
24		redacted!
25		redacted!

Receipt



there some libraries were used that were studied from academic content, and others were used by searching from online sources and learning them before including them in the program.

Language: Java – database (MySQL) - CSS

Library: JavaFX - Jasper report

Thank you to all the doctors who helped us with this project

Special thanks to engineer Salma Al-Ashry for following us up in preparing this program
