

Smart life UI/UX

NAV for visitors

Home
About us
Products
Partners
Team
Clients
Last News
Contact Us

NAV for admin

Home
About us
Products
Partners
Team
Clients
Last News
Contact Us
Admin

Footer

Same the footer in the knight file with some edit.

Contact Us page

Country name
Address1
Address2

.....

Email1
Email2

.....

Phone1
Phone2

.....

Whatsup1
Whatsup2

....

Input => name
Input => email
Input => phone

Textarea => message

Button => submit

Last News page

name of user

date *

title

Content

Images or videos

Clintes page

Image

name

Description

Partners page

Image(link)*

name

Description

Team page

Image

Name

Role

Products page

product categories

Image*

Name

Description

When open any products

Name

Description

Features(title,description,photo,datasheet)

Models(name,description,photo,datasheet)

Photos(photo Gallery)

Videos(video Gallery)

Google play URL

Apple store URL

About us page

About Us




Vision: Market Leader in Automation Systems

To be one of Middle East market leaders in the field of automation system solutions and to pursue maximum customer satisfaction by providing reliable, sustainable products & efficient, high-quality services.

Mission: Full Smart City Automation


Developing comprehensive sustainable automation solutions & providing innovative services in accordance with international standards & best practices with inspiring national talents that enhance community luxury & and seeks maximum customer satisfaction.



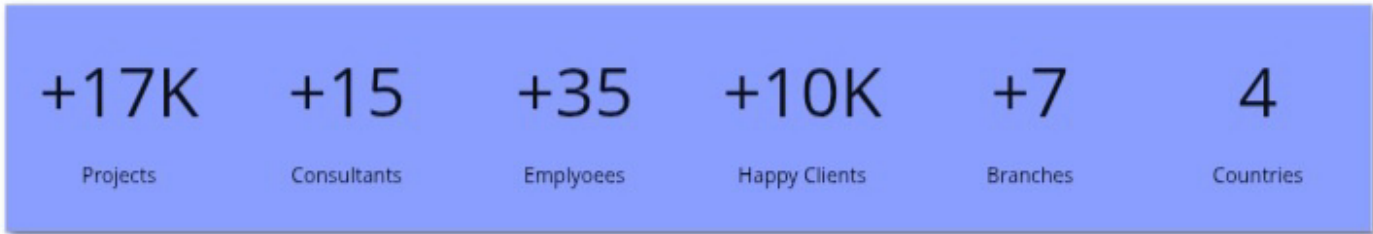
Values



Our Growing



Since
2008



Home page
Admin page
Button => add product

Button => add a team
Button => add a post
Button => add a partner
Button => add a client
Burron => Add a contact

When user click on add product button

Input => name
Input => description
Input => photo
Input => category
Input => google play link*
Input => Apple store link*
Button => add photo gallary
Button => add video gallary
Button => add features
Button => add models

When user click on add photo gallary or add video gallary will show this 🙋

Input => photo
Input => description

When user click on add features and add models will show this

Input => name
Input => description
Input => photo
Input => datasheet

When user click on add a team

Input => name
Input => role
Input => photo
Button => Add

When user click on add a post

Input => title
Textarea => content
Input => images or videos
Button => Add

When user click on add a partner

Input => name
Input => Description
Inpu => photo
Input => link

When user click on add a client

Input => name

Input => Description

Input => photo

When user click on add a contact

Input => contry

Button => add an adress

Button => add an email

Button => add an phone

Button => add an whatsapp

When user click on any button will show

Input => address or email or phone or whatsapp

Button => add