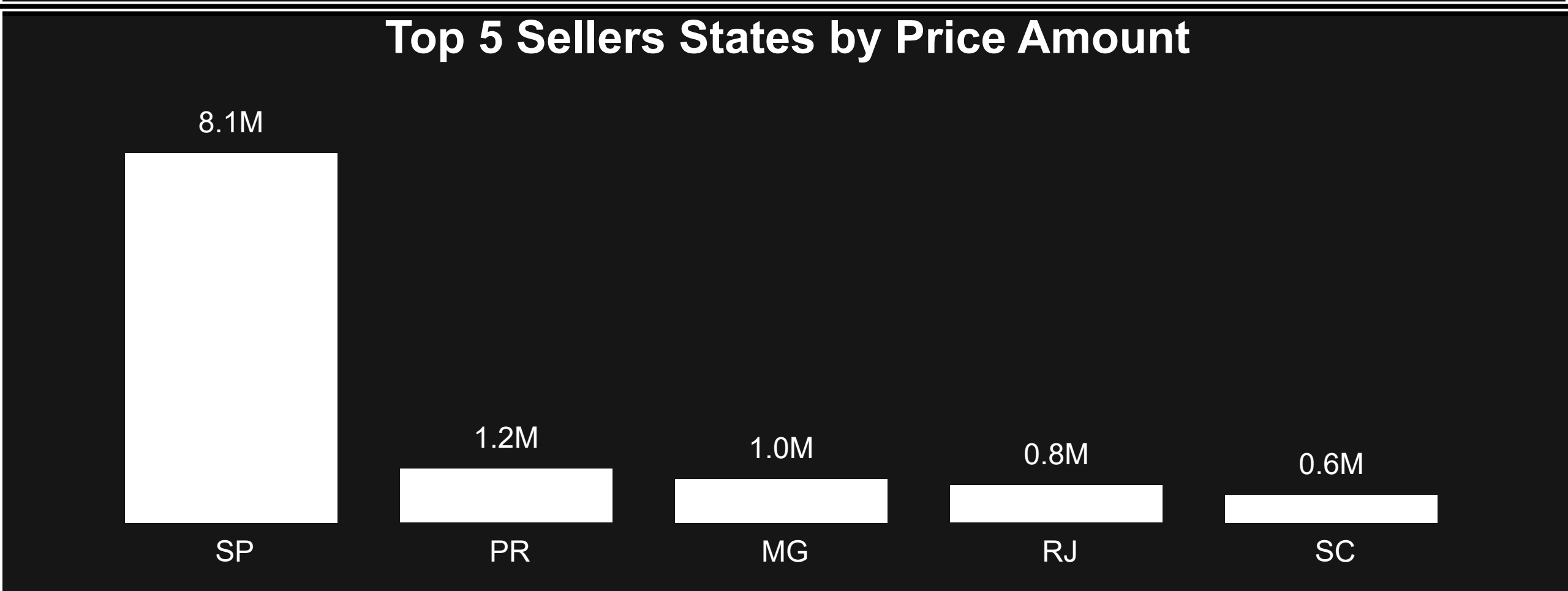
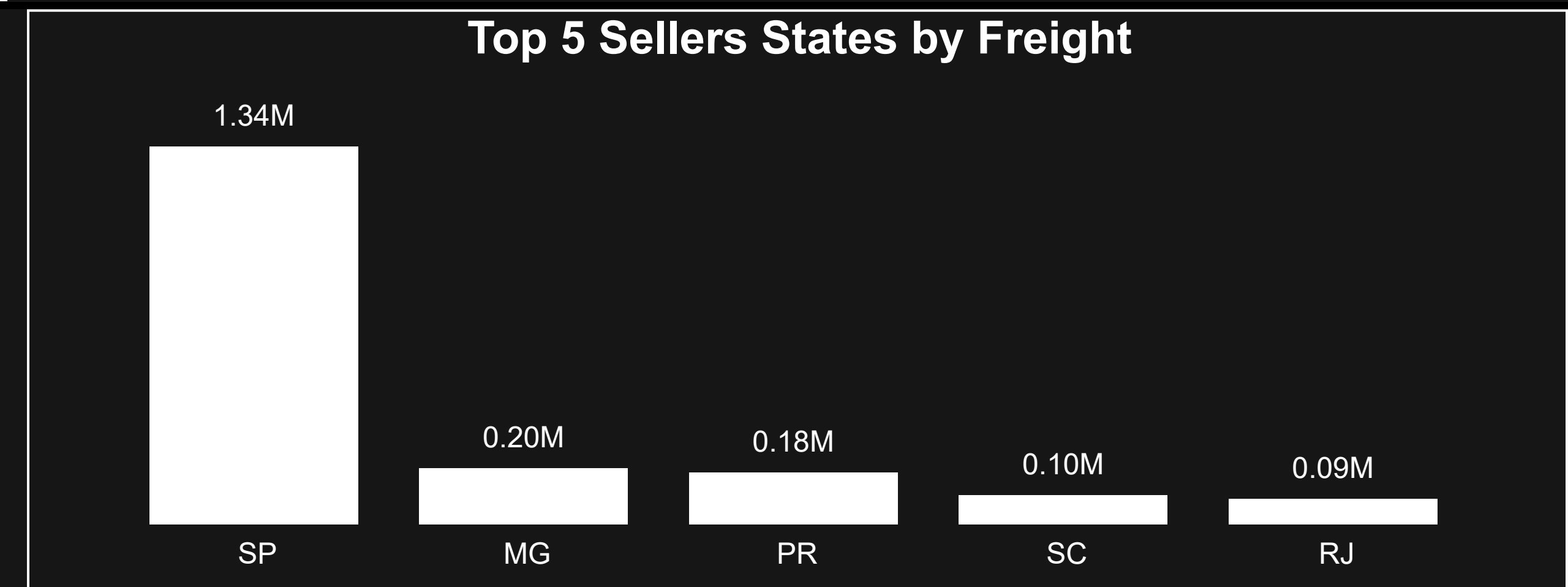
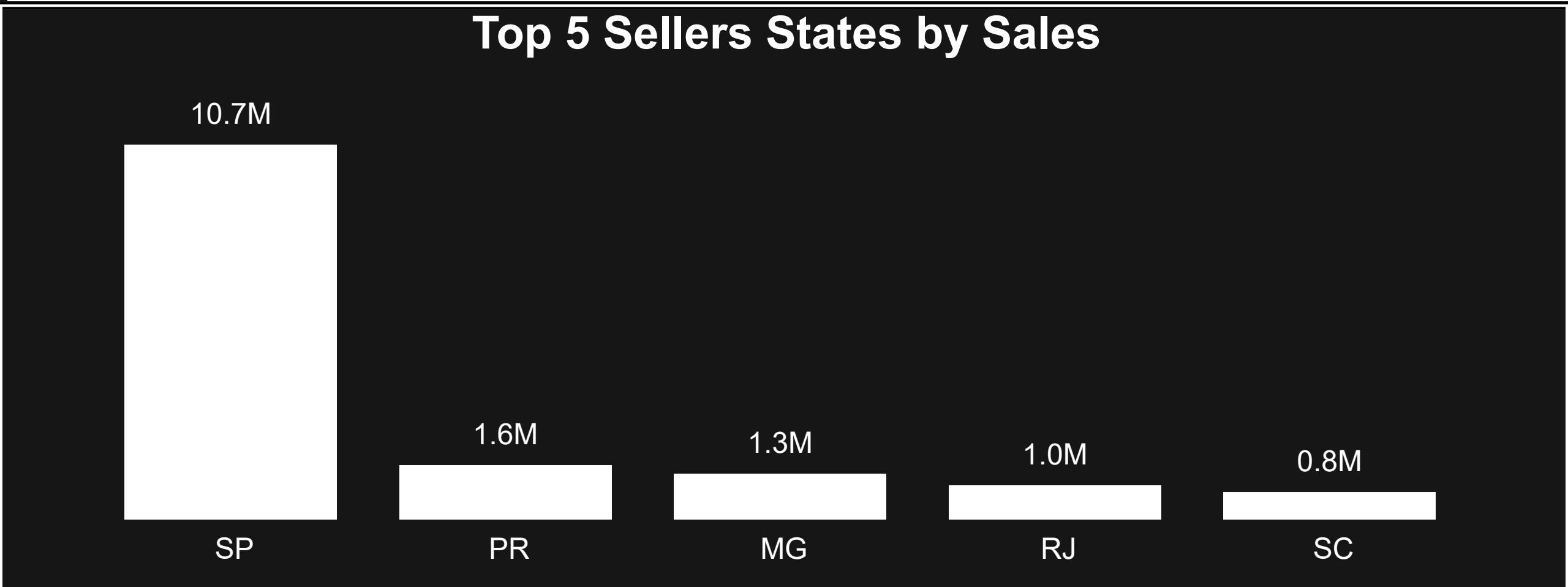
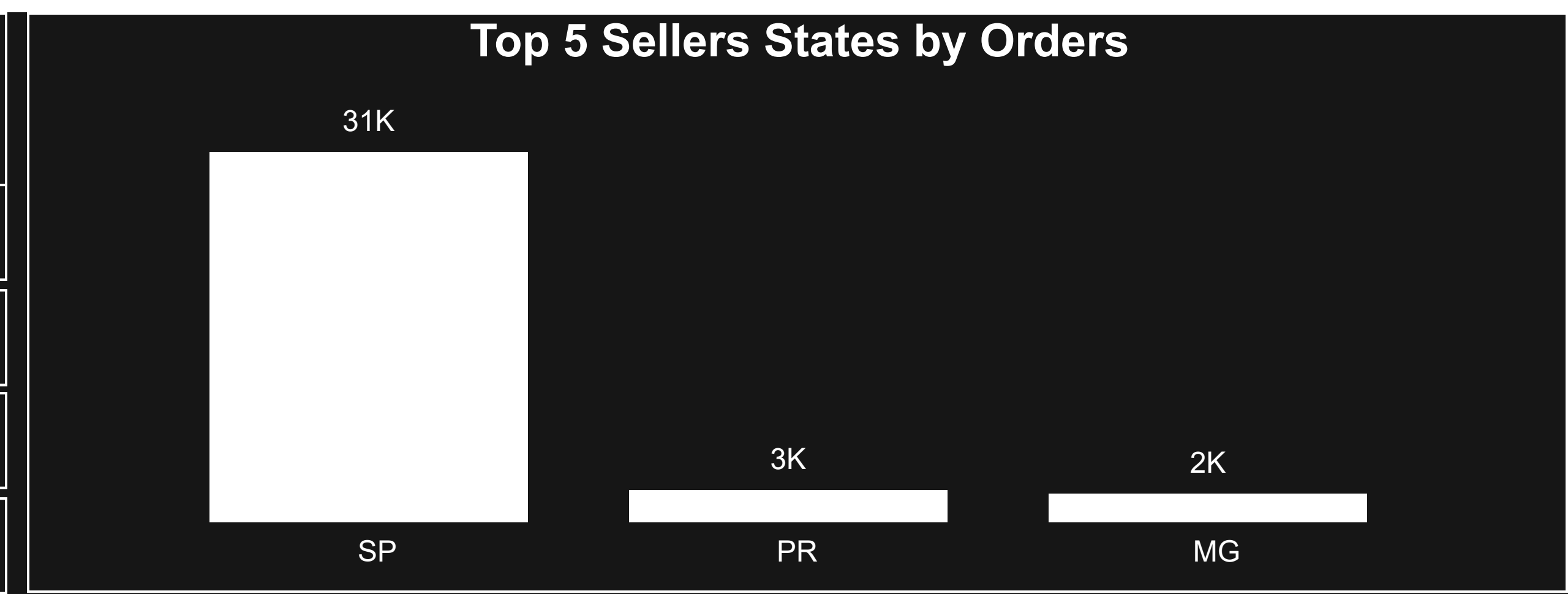


- By Customers Cities
- By Customers States
- By Sellers Cities
- By Sellers States



←

Map Page

Parameter

Total Sales

Sales By Status Type

16.1M

delivered

0.2M

shipped

0.1M

canceled

0.1M

invoiced

0.1M

processing

0.0M

unavailable

0.0M

approved

By State

By City

Sales By Payment Types

payment Type

credit_card

boleto

debt_card

voucher

0.23M (1.4%)

3.03M (18.32%)

13.06M (78.91%)

Sales Amount By Customer City

Grayscale (Light)

+

-

NORTH AMERICA

SOUTH AMERICA

EUROPE

ASIA

AUSTRALIA

Microsoft Azure

©2025 OSM ©2025 TomTom [Feedback](#)

Dim_products

product_category_english_name
product_description_length
product_height_cm
product_id
product_length_cm
product_name_length
product_photos_qty
product_weight_g
product_width_cm

Collapse ^

Dim_sellers

seller_city
seller_id
seller_state

Collapse ^

Fact_Sales

approved_at_key
customer_key
 Σ delivered_carrier_date_key
 Σ delivered_customer_date_key
 Σ estimated_delivery_date_key
 Σ freight_amount
order_key
 Σ price_amount
 Σ product_amount

Collapse ^

* * * * *

Dim_Date

DateFull
DateKey
 Σ Day
DayName
 Σ DayOfWeek
 Σ Month
MonthName
 Σ Quarter

Collapse ^

Dim_Customers

customer_city
customer_id
customer_state
customer_unique_id

Collapse ^

dim_orders

order_key
payment_installments
payment_sequential
payment_type
status_type

Collapse ^

1



*

*



1

*

*

*

*

1

1

1

1

1

1

1

1

1